

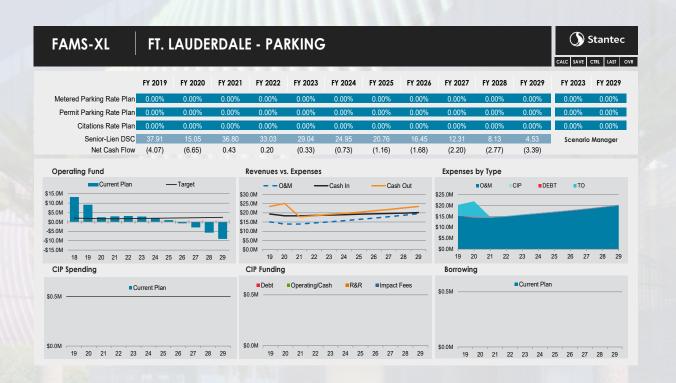
A Review of the Parking Fund with Citation and Hourly Parking Rate Recommendations

November 19, 2019



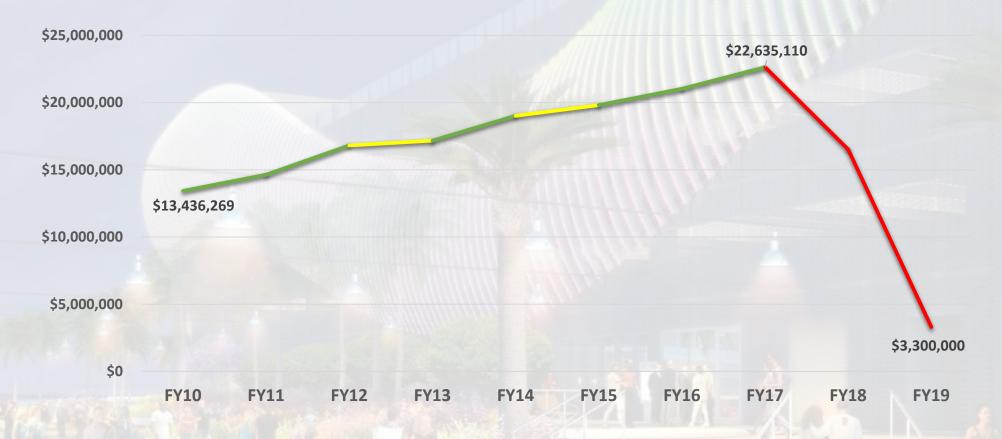
Parking Fund Background

- Self-Sustaining Enterprise Fund
- Revenue comes from:
 - Meter Revenue
 - Parking Citation Revenue
 - Parking Permit Revenue
- Fund Revenue can only be used for parking operations and parking capital improvements that will enhance or sustain revenue
- Stantec Model illustrates future financial concerns



Parking Fund Balance Overview

- Parking Reserves continue to decline
 - Estimated 2019 balance: \$3,300,000



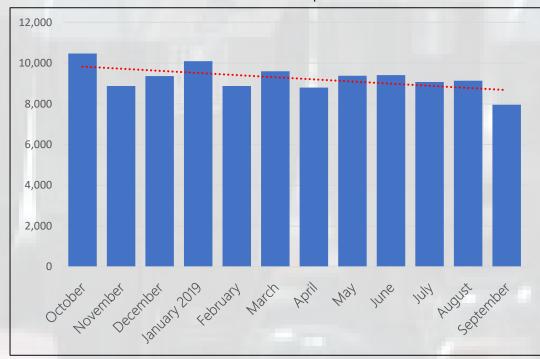
Parking Fund Future Considerations

Service Impact	Potential Annual Need
Riverwalk Garage Structural	\$2,250,000
Loss of Parking Inventory	\$1,750,000
Replenish Parking Reserve Fund	\$1,000,000
Parking Capital Asset Improvements	\$1,000,000
Technology Improvements	\$250,000
Las Olas Garage Tram Service	\$175,000
PROJECTED TOTAL	\$6,425,000

Parking Citations Background

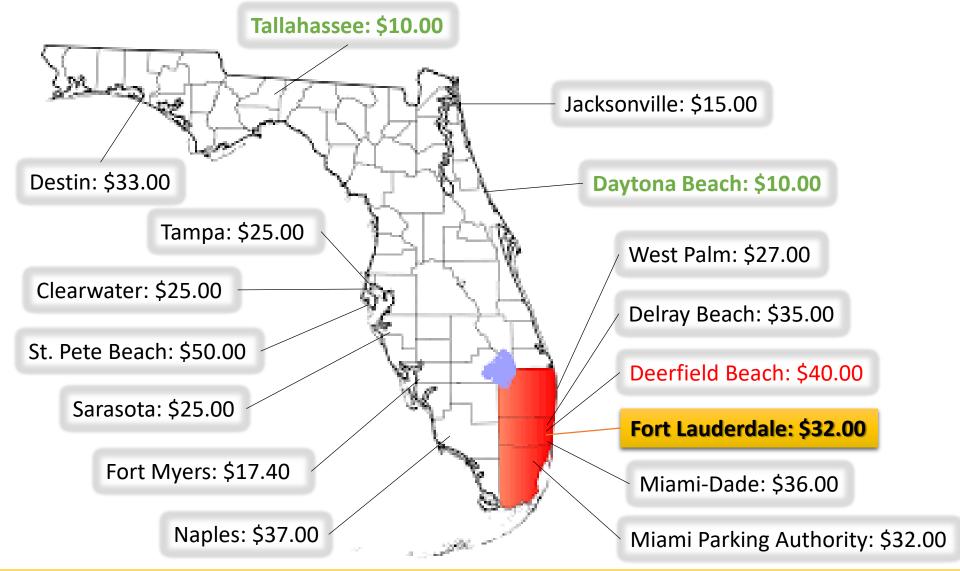
- 24/7 Operations with:
 - 5 Operating zones
 - 24 Employees
 - 15 Vehicles
 - License plate reader technology
- 132,000 citations issued (3-year Average)
- 84% of citations is for overtime parking

Citations issued in the past 12 months



A portion of the fine goes to the Crossing Guard Program (\$868k annually)

Parking Citations Market Comparison*



Parking Citation Recommendation

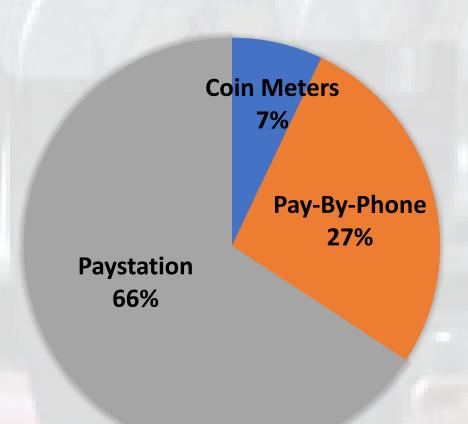
- Increase the citation base rates to \$40.00
 - Current rates higher than \$40.00 will not be increased

Projected impact of over \$800,000 per year

Current Fee	Issued*	Current Value	Proposed Value	Variance
\$32.00	99,184	\$3,173,888	\$3,967,360	\$793,472
\$37.00	13,471	\$498,397	\$538,840	\$40,443
TOTAL	112,655	\$3,672,285	\$4,506,200	\$833,915

Hourly Parking Background

- Revenue Sources
 - Multi-Space Pay Stations: \$7.4M
 - Pay-By-Phone: \$3.0M
 - Single Space Meters: \$950k
- Rates vary by area and facility type
 - Galt Mile Meters: \$0.50/hour
 - Riverwalk Center Garage: \$1.25/hour
 - Las Olas Meters: \$1.75/hour
 - Las Olas Garage: \$2.00/hour



Hourly Parking Market Comparison*

Tallahassee: \$2.00/Hour Jacksonville: \$0.50/hour Destin: \$5.00/Day Daytona Beach: \$1.00/hour Tampa: \$1.65/Hour West Palm: \$1.25/hour Clearwater: \$3.00/Hour Delray Beach: \$2.00/hour St. Pete Beach: \$2.75/Hour Deerfield Beach: \$4.00/hour Sarasota: \$1.50/Hour Fort Lauderdale: \$2.00/hour Fort Myers: \$2.00/Hour Hollywood: \$4.00/hour Naples: \$2.50/Hour **Miami Parking Authority: \$4.00/hour**

Hourly Parking Recommendations

- Standardize parking rates by geographical area
- Implement a resident discount rate (via mobile device)
- Standardize minimum purchase of 30 minute segments

	Current City Range	Resident Rate*	Non-Resident Rate
Barrier Island	\$0.50 - \$2.00	\$1.50	\$4.00
Downtown	\$1.00 - \$1.75	\$1.50	\$3.00
All Other Areas	\$0.50 - \$1.25	\$1.00	\$2.00

Hourly Parking Recommendations

- Over 5.6 million transactions annually
- Difficult to forecast as the data doesn't currently distinguish between resident & non-resident transactions

 Based on other operations, we assume 40% of transactions will be resident rates. Projected impact of over \$6,300,000 per year

	Annual Transactions	Transaction Percentage
Barrier Island	2,297,740	41%
Downtown	3,115,934	56%
All Others	193,563	3%

Other Updates

Parking System Modernization

Revised Parking Ordinance (Chapter 26)

Payment Options

