

CITY OF FORT LAUDERDALE

Department of Sustainable Development Urban Design & Planning Division 700 NW 19th Avenue Fort Lauderdale, FL 33311 Telephone: (954) 828-3266 Fax (954) 828-5858

http://www.fortlauderdale.gov/sustainable_dev/

HISTORIC PRESERVATION BOARD (HPB)

SAILBOAT BEND HISTORIC DISTRICT Certificate of Appropriateness Application

Cover: Deadline & Fees

Page 1: Applicant Information Sheet

Page 2: **Technical Specifications of Application**

Page 3: Technical Specifications of Application - continued

Page 4: Submittal Checklist

DEADLINE: Submittals must be received by 4:00 PM by submittal deadline (see website for dates). Pursuant to Section 47-24.1(1), the Department will review all applications to determine completeness within five (5) business days. Applicants will be notified via email, if plans do not meet the submittal requirements and if changes are required.

FEES: All applications for a development permit shall have an application fee as established by the City Commission as set forth by resolution, as amended from time to time. In addition to the application fee, any additional costs incurred by the City including review by a consultant on behalf of the City or special advertising costs shall be paid by the applicant. Any additional costs, which are unknown at the time of application but are later incurred by the City, shall be paid by the applicant prior to the issuance of a development permit.

Certificate of Appropriateness for:

	Minor Alteration/Review & Comment	\$ 230.00	
	Major Alteration/Addition to Existing	\$ 310.00	
	New Construction ≤ 2000 SF GFA	\$ 310.00	
<u>√</u>	New Construction > 2000 SF GFA	\$ 560.00	
	Demolition - Accessory	\$ 230.00	
	Demolition – Primary	\$ 560.00	
	Relocation	\$ 490.00	_

Page 1: HPB - Applicant Information Sheet

INSTRUCTIONS: Please print or type all information. The application must be filled out accurately and completely. Answer all questions. Do not leave an item blank. If an item does not apply, write N/A (Not Applicable). The following information requested is per Unified Land Development Regulations (ULDR). Incomplete applications will not be accepted.

NOTE: To be filled out by Department		
Case Number	H17002	
Date of complete submittal	1/3///7	
Zoning Review		
Landscape Review		
NOTE: For nurpose of identification, the	PROPERTY OWNER is the APPLICANT	
Property Owner's Name	NJ Thomson, INC	
Property Owner's Signature	If a signed agent letter is provided, no signature	ire is required on the application by the owner.
Address, City, State, Zip		
E-mail Address	75 N woodward ave, T	Allahassee, FI 32313
Phone Number	ASTRA MANAGEMENTIN	C E GMAIL. COM
Proof of Ownership	[Warranty Deed or [] Tax Record	
•	or agent course was a real to the second	
	R, notarized letter of consent is required	
Applicant / Agent's Name	NANCY CORTES	
Applicant / Agent's Signature	Clany Cartio	
Address, City, State, Zip	18786 NW 79 WAY F	HIAleah, F/ 33015
E-mail Address	LEROOFING E YAhoo.	COM
Phone Number	305-454-3894	
etter of Consent Submitted	yes	
Development / Project Name	TWO (2) STORY Duplex	
Development / Project Address		
egal Description	Existing: 927 5W 2Nd CT	New: 927 5W 2nd cT 4
	1	(9)
	waverly Pl. 2-19 D Lot 13	5,14+E5 OFLOT 15+51/2 VA
For all parcels in development)	5042-09-09-1540	
Request / Description of Project		n
	Two (2) STORY Dupl	ex
Applicable ULDR Sections		2000
Applicable OLDA Sections		
	X	
Total Estimated Cost of Project	\$566,000 (Including land costs)	
	**	
Future Land Use Designation	Residential	
Current Zoning Designation	RML-25	
Current Use of Property	Residential	
Residential SF (and Type)		
Number of Residential Units	2	
Non-Residential SF (and Type)	N/B	
Total Bldg. SF (include structured parking)		
Site Adjacent to Waterway	[] Yes 🔀 No	
		Estate Harris
Dimensional Requirements	Required	Proposed
ot Size (SF / Acreage)		
ot Density	25/ PER ACRE	Two UNITS
ot Width		
uilding Height (Feet / Levels)	30-FEET	30-Feet
tructure Length	76-feet	96-Feet
oor Area Ratio		
ot Coverage		
pen Space		
andscape Area	NIA	NIK
arking Spaces	2 Per unil	•
OTE: Clate postb ac-th		
OTE: State north, south, east or west for Setbacks/Yards*	to the second control of the second control	Brownerd
	Required	Proposed
Front [\(\mathcal{P}\)] Side [5]	10 FT	0
	18 67	0
Side [-	5 67	0

Rear [w]

5 FT

0

Page 2: Technical Specifications of Application

TECHNICAL SPECIFICATIONS: Applicant must provide a narrative indicating that the following criteria has been satisfied: Description of the Project 1. Yards. Is a Yard Reduction or Minimum Distance Separation Required? No No (If Yes, please complete the remainder of this section) Front of Building Faces: Principal Structure Yard Setbacks (Feet): Rear Side Side Street Side? N/A C Left O Right Accessory Structure #1 Yard Setbacks (Feet):Front Rear Side Side Street Side? N/A O Left Right Accessory Structure #2 Yard Setbacks (Feet):Front Rear Side Side Street Side? N/A O Left Right Distance Between Structures (Feet): Principal Structure and Accessory Structure #1: Principal Structure and Accessory Structure #2: _ 2. Alterations to Non-Conforming Structures?) Yes No Nature of Non-Conformity: Yard Setbacks Alterations exceed 50% of Value of Structure Existing Use NOT permitted under current zoning and alterations exceed 50% of value of Material and Design Guidelines. Shown below are the Sailboat Bend Historic District Material and Design Guidelines. If you choose to use a material or design not listed in the guidelines, check the "Other*" box and be prepared to present to the Historic Preservation Board your justification for proposing a material or design which does not conform to the guidelines. Exterior Building Walls N/A Stucco Finish: Smooth O Wood Finish: N/A Other* () Masonry Finish: N/A Other* N/A Windows and Doors Glass Block Glass: N/A Other* Translucent Glass: N/A Other* Skylights: N/A Other* Window Frame Materials: Aluminum Other*

Configurations	N/A
Garage Doors - 9' Maximu	m Width Other*
Windows (check all applic	able): Square Rectangular Circular Semi-Circular
	Semi-Ellipse Octagonal Diamond
	Triangular-Gables End Only Other*
Window Operations	N/A
_{Type:} Single	Hung
Other*	
<u>General</u>	■ N/A
Operable Shutters Sized	to Match Openings Non-Operable Shutters*
Jalousies: N/A	Other*
Awnings: N/A	Other*
Interior Security Grilles	
Bahama Shutters: N/A	Other*
Screened Windows	
Screened windows	Screened Doors Other*
Roofs and Gutters	N/A
Roofs Materials: Fibergl	ass/Asphalt Shingles
Other*_	
Gutters: ESP Aluminu	ım
Other*_	
Roof Configuration:	Type Hip Parapet Railings
Roof Pi	tch is Gable or Hip
	Note – Pitch of Gable or Hip roof can ne less than 3:12 and no more than 8:12. A
	Shed roof can have a pitch no less than 3:12. A Tower roof may have any slope. Rafters in overhangs to be exposed. Solar Collectors and Turbine Fans at rear.
Other*	The control of the co
Outbuildings	● N/A
Materials and Finish:	Stucco N/A
	Wood N/A
Other*	
Garden Walls and Fences	● N/A
Materials and Style:	Stucco N/A
materials and Style.	Wood N/A
	Masonry N/A
	Metal N/A
0.1	
Address Comment	
	ont yard fence configuration spacing between pickets is a maximum of six (6) clear inches
Arcades and Porches	N/A Smooth
Materials/Style:	Stucco Finish (At Piers and Arches only) Smooth
Other*_	<u> </u>
	Wood (Posts and Columns)
Other*_	
	Metal (At Railings only) ESP Aluminum
Other*	

Page 4: Submittal Checklist

SUBMITTAL CHECKLIST:

Applicant shall provide to the Planning and Zoning counter a complete application, one (1) full set of plans, and any additional requirements, as specified below. Within five (5) days of receipt, Urban Design & Development staff shall review the application to determine its completeness and compliance with the ULDR.

For those applications that can be approved administratively (See Sec. 47-17.4), once the application is deemed complete the applicant shall submit seven (7) additional sets of plans/applications/photos with additional requirements as listed below. For cases that require a hearing before the Historic Preservation Board, the applicant will be required to submit one (1) original and fifteen (15) additional sets of plans/applications/photos with any additional requirements.

hearing before the Historic Preservation Board, the applicant will be required to submit one (1) original and fifteen (15) additional sets of plans/applications/photos with any additional requirements.
1/6
FOR ALL APPLICATIONS: Complete application. No items are to be left blank. If it does not apply, indicate with 'n/a'
□ Complete application. No items are to be left blank. If it does not apply, indicate with 'n/a'. □ Provide Proof of Ownership
□ Property owners signature and/or agent letter signed by the property owner
1 sealed survey
□ 1 vicinity map (typically on the survey)
□ 1 zoning and land use map of lands within a 700' radius
NEW CONSTRUCTION & ALTERATION: Photos of that part of the building that will be modified (e.g., if front elevation is to be modified, supply a photo of the front and label it with the direction it faces [i.e. FRONT – NORTH]).
1 set of sealed drawings that include the site plan, building elevations and floor plan. All drawings must be drawn to scale. Scale cannot exceed 1" = 30". In addition, drawings shall include the following: proposed exterior alterations, additions, changes, architectural design of buildings/structures, including proposed materials, textures and colors, including walls, walks, terraces, plantings, accessory buildings, signs and lights.
1 landscape plan for any multi family or non-residential development.
1 set of Product Approvals, Manufacturers' Specifications, or brochures for all building features to be modified (see page 2 of the application). For example, windows, doors, roofs, fences, siding, garages, carports, etc
FOR NEW CONSTRUCTION ONLY: Photos or elevation drawings of buildings adjacent to the subject site.
DEMOLITION:
□ Demolition Rider completely filled out, signed and dated.
A site plan showing the proposed demolition.
Photos of all sides of structure to be demolished and label the direction each side faces.
Mail requirements: The applicant must submit a tax map, property owners list, stamped, addressed standard envelopes. The mail affidavit must be signed.
□ Sign posting requirements: The applicant must post signs and return the signed affidavit prior to the meeting.
RELOCATION:
A site plan showing the property as it currently exists and a proposed site plan of how the property will look once the building is relocated.
Narrative describing what the plans are for the site to be vacated, whether the building or structure can be moved without sufficient damage to its physical integrity, and the compatibility of the building or structure to its proposed site and adjacent properties.
Photos of all sides of structure to be relocated and label the direction each side faces. If structure is to be relocated to another site, photos of that site as well.
HISTORIC DESIGNATION:
Application (page 1 and 2) must be COMPLETELY FILLED OUT (all blanks filled-in or marked N/A). Proof of ownership if owner is applicant. If applicant is not property owner, this shall be noted on the application).
□ Legal description of the landmark site, historic building or district written out.
Photographs of subject building from all four sides and label the direction each side faces.
Narrative describing (1) the architectural, historical, or archaeological significance of the proposed landmark, landmark site, (2) date of construction of the structures on the property, (3) names of current and past owners and, if possible, their dates of ownership.
I acknowledge that the Required Documentation and Technical Specifications of the application are met:
Print Name Edgar V. AdvenaSpel Ala Seal
Signature Signature
Date Date
For Design & Development staff use only:
Received By Maria Roger
Tech. Specs Reviewed By
Case No.



CITY OF FORT LAUDERDALE

Department of Sustainable Development Urban Design & Planning Division

700 NW 19th Avenue Fort Lauderdale, FL 33311 Telephone: (954) 828-3266 Fax (954) 828-5858 Website: http://www.fortlauderdale.gov/sustainable_dev/

HISTORIC PRESERVATION BOARD (HPB)

DEMOLITION RIDER

Cover: Deadline & Applicant Information Sheet

Page 1: **Demolition Rider**

Page 2: Sign Notification Requirements / Affidavit

Mail Notification Requirements / Affidavit Page 3:

DEADLINE: Submittals must be received by 4:00 PM by submittal deadline (see website for dates). Pursuant to Section 47-24.1(1), the Department will review all applications to determine completeness within five (5) business days. Applicants will be notified via email, if plans do not meet the submittal requirements and if changes are required.

Applicant Information Sheet

INSTRUCTIONS: Please print or type all information. The application must be filled out accurately and completely. Answer all questions. Do not leave an item blank. If an item does not apply, write N/A (Not Applicable). The following information requested is per Unified Land Development Regulations (ULDR). Incomplete applications will not be accepted.

NOTE: For purpose of identification, the Pl	ROPERTY OWNER is the APPLICANT
Property Owner's Name	N3 Thomson, INC
Property Owner's Signature	If a signed agent letter is provided, no signature is required on the application by the owner.
Address, City, State, Zip	75 N WOOdWARD AVE # 86007 TAllAhassee, Fl 32313
E-mail Address	ASTRAMONAGENENTINC & GHAIL. COM
Phone Number	786-766-0699
Proof of Ownership	Warranty Deed OxTax Record
NOTE: If AGENT is to represent OWNER,	notarized letter of consent is required
Applicant / Agent's Name	HANCY CORTES
Applicant / Agent's Signature	aloney ato
Address, City, State, Zip	18786 NW 79 WAY, HIALEAN, F1 33015
E-mail Address	LC ROOFING & YAHOO. COM
Phone Number	305- 454-3894
Letter of Consent Submitted	Yes
Development / Project Name	TWO (2) STORY Duplex
Development / Project Address	927 Sw 2nd et FT LAuderdale, Fl 33312
Legal Description	•
Tax ID Folio Numbers	
(For all parcels in development)	5042 09 09 1540
Request / Description of Project	STRONG R S SHAP-O MARK
	Two (z) story Duplex
Zoning Review	RML-25
Landscape Review	N P

Page 1: Demolition Rider

The Code of Ordinances of the City of Fort Lauderdale provides that demolition of any structure in the Historic District requires a Certificate of Appropriateness.

BUILDING TO		10			
TYPE:	Single Dwelling Unit X		Multi-Family	//Number of Units	·
	Garage	Carport	Shed		
	Partially	Windows/Doors	Siding	Structure	
	Porch Enclosure	Roofing	Other		
AGE:	Year Built_1927	Approximate age of	building (if actua	al year built unkno	own or not documented)
	Is Building OVER fifty	(50) years old?	YES X	NO	UNKNOWN
	Evidence of Age: B	oward County Propert	y Appraisal		
CONDITION:	Excellent	Good	Fair	Poor X	
	Code Compliance Ac	tion in Progress	YES	NO X	
	Does the Building cor	form to Guidelines?	YES	NO X	
DOCUMENTA	TION:	,			
Proposal from Licensed Contractor Engineer's Evaluation (attached) Notice of Violation from Code Enforcement (if applica			ble)		valuation (attached) iance Report (attached)
Other					

proposed future use of the materials from the demolished structure. (Explain below)

Structure will be demolished to build a two (2) story duplex. The building will be demolished using mechanically large hydraulic equipment: elevated work platform, cranes, excavators or bulldozers. The materials will be properly disposed to a landfill.

Section 47-24.11.C.4.c of the ULDR specifies the criteria of the Certificate of Appropriateness for Demolition. The applicant must state below how the proposed demolition meets the following criteria:

The designated landmark, landmark site or property within the historic district no longer contributes to a historic district; or

The property or building no longer has significance as a historic architectural or archeological landmark, or

iii. The demolition or redevelopment project is of major benefit to a historic district.

See Attached Letter

Applicant's Signature: Date:

SIGN NOTICE

Updated: 1/13/16

Applicant must POST SIGNS (for Planning and Zoning Board and City Commission Hearings) according to Sec. 47-27.4.

- Sign Notice shall be given by the applicant by posting a sign provided by the City stating the time, date and place of the Public Hearing on such matter on the property which is the subject of an application for a development permit. If more than one (1) public hearing is held on a matter, the date, time and place shall be stated on the sign or changed as applicable.
- The sign shall be posted at least fifteen (15) days prior to the date of the public hearing.
- The sign shall be visible from adjacent rights-of-way, including waterways, but excepting alleys.
- If the subject property is on more than one (1) right-of-way, as described above, a sign shall be posted facing each right-of-way.
- If the applicant is not the owner of the property that is subject of the application, the applicant shall post the sign on or as near to the subject property as possible subject to the permission of the owner of the property where the sign is located or, in a location in the right-of-way if approved by the City.
- Development applications for more than one (1) contiguous development site shall be required to have sign notice by posting one
 (1) sign in each geographic direction, (north, south, east and west) on the public right-of-way at the perimeter of the area under
 consideration.
- If the sign is destroyed or removed from the property, the applicant is responsible for obtaining another sign from the City and posting the sign on the property.
- The sign shall remain on the property until final disposition of the application. This shall include any deferral, rehearing, appeal, request for review or hearings by another body. The sign information shall be changed as above to reflect any new dates.
- The applicant shall, five (5) days prior to the public hearing, execute and submit to the department an affidavit of proof of posting of
 the public notice sign according to this section. If the applicant fails to submit the affidavit the public hearing will be postponed until
 the next hearing after the affidavit has been supplied.

the next hearing after the affidavit has been supplied.
AFFIDAVIT OF POSTING SIGNS
STATE OF FLORIDA BROWARD COUNTY
RE:HISTORIC PRESERVATION BOARD CASE NO
APPLICANT: NJ Mom & On Luc.
PROPERTY: 927 SW 2 Ct. Fort Landerdale
PUBLIC HEARING DATE:
BEFORE ME, the undersigned authority, personally appeared UCF Shwarf2, who upon being duly sworn and cautioned, under oath deposes and says:
1. Affiant is the Applicant in the above cited City of Fort Lauderdale Board or Commission Case.
The Affiant/Applicant has posted or has caused to be posted on the Property the signage provided by the City of Fort Lauderdale, which such signage notifies the public of the time, date and place of the Public Hearing on the application for relief before the Board or Commission.
3. That the sign(s) referenced in Paragraph two (2) above was posted on the Property in such manner as to be visible from adjacent streets and waterways and was posted at least fifteen (15) days prior to the date of the Public Hearing cited above and has remained continuously posted until the date of execution and filing of this Affidavit. Said sign(s) shall be visible from and within twenty (20) feet of streets and waterways, and shall be securely fastened to a stake, fence, or building.
4. Affiant acknowledges that the sign must remain posted on the property until the final disposition of the case before the Board or Commission. Should the application be continued, deferred or re-heard, the sign shall be amended to reflect the new dates.
 Affiant acknowledges that this Affidavit must be executed and filed with the City's Urban Design & Development office five (5) calendar days prior to the date of Public Hearing and if the Affidavit is not submitted, the Public Hearing on this case shall be cancelled.
6. Affiant is familiar with the nature of an oath or affirmation and is familiar with the laws of perjury in the State of Florida and the penalties therefore.
Jan De La Carte de
SWORN TO AND SUBSCRIBED before me in the County and State above aforesaid this 27 day of January. 2017
(SEAL) VLADLENA FUNK MY COMMISSION #FF064924 EXPIRES October 21, 2017/17 COMMISSION EXPIRES: £0/2///7
NOTE: I under stand that if my Florida Notary Service com NOTE: I under stand that if my Florida Notary Service com Lauderda DLDR, I will forfeit my sign deposit. (initial here)
Initials of applicant (or representative) receiving sign as per 47-27.2(3)(A-J) Page 3: Mail Notification Requirements and Affidavit
rage of man itomication requirements and randarit

Applicant is responsible for Property Owners MAIL notification as explained below:
TAX MAP(S) - Available from Property Appraiser's Office – Land Development Department, 1st Floor, 115 South Andrews Avenue, Phone (954) 357-6830. Subject Neighborhood Association Presidents and Condominium Association Presidents of affected properties within 300 ft., radius of notice are to be clearly shown and delineated. Each property noticed must be numbered (by Folio ID) on the map to cross-reference with Association Presidents Notice List.
PROPERTY OWNERS NOTICE LIST – Available from Property Appraiser's Office – Public Information Office, 1st floor, 115 South Andrews Avenue, Phone (954) 357-6901/6957. List must include Association President's name, property control number (Folio ID) and complete address of all property within the required notification radius, and all homeowners associations, master associations, municipalities and counties noticed, as indicated on the tax roll. Each Association President noticed must be numbered on list to cross-reference with tax maps. IMPORTANT!! If the petitioner or Association President(s) own(s) adjacent property, radius of notice must be measured from boundary of adjacent property.
ENVELOPES – Business size (#10) envelopes addressed (typewritten or labeled – no handwritten addresses) to all Association Presidents within 300 ft. of the subject property, along with a copy of the mailing labels before they are affixed to the envelopes shall be submitted to the City with your application. Stamps only, metered mail will not be accepted. First class postage required.
Overseas addresses to be posted by first class mail only. Contact Post Office for postage amount. Business size envelopes addressed by certified mail required for all municipalities and/or counties.
Indicate the following as the return address on all envelopes: City of Fort Lauderdale, Urban Design & Development, 700 N.W. 19 Avenue, Fort Lauderdale, FL 33311.
NOTE: Contact the Broward County Appraiser's Office at the above-referenced locations, for minimum number of working days required to complete the order and associated costs, hours of operation, etc
AFFIDAVIT OF MAIL NOTIFICATION
Case No:
STATE OF FLORIDA
BROWARD COUNTY
BEFORE MEDINIS DAY PERSONALLY APPEARED, president of DJ Thomson I
(PRINT, TYPE, OR STAMP NAME)
WHO BEING DULY SWORN, DEPOSES AND SAYS:
 The attached Association Presidents list is, to the best of my knowledge, a complete and accurate list of all Association Presidents, mailing addresses and property control numbers as recorded in the latest official tax rolls obtained from the Property Appraisers Office for all properties within 300 feet of the property which is the subject of this request.
The attached Association Presidents list includes, to the best of my knowledge, all affected neighborhood associations, condominium associations in accordance with the requirements of the ULDR of the City of Fort Lauderdale.
 Posting the subject property with public notice, my obligation to provide, will be in accordance with the requirements of the ULDR of the City of Fort Lauderdale.
the state of the s
Signature
The foregoing instrument was acknowledged before me this 27 day of January 2017
By Alex Suvar Land, who is personally known to me, or who has produced (Name of person acknowledging)
, and who did/did not (circle one) take an oath.
VErul
(Signature of Person Taking Acknowledgment)
(Name of Acknowledger) VLADLENA FU
(Name of Acknowledger) MY COMMISSION # 11 EXPIRES October (1) 2017
(Title of Rank) (AD7) 398-0153 FloridaNotaryServ (a.com)

NOTARY SEAL

(Serial Number)



ENGINEERING AND CONSTRUCTION SERVICES, INC.

"To provide quality engineering with integrity and commitment to the client."

February 28, 2017

Building Official C/O: City of Fort Lauderdale 700 NW 19th Avenue Fort Lauderdale, FL 33311

Permit#	
Re:	Narrative/Justification for Demolition

Dear Building Official:

This letter is to present to the Historic Preservation Board (HPB) the justification for demolition of the existing house at 927 SW 2nd Court.

The existing house is a single-story wood framed structure of approximately 780 SF built in 1927. The house retains a marginal degree of historic value for its location, setting, materials, and design. The structure is not a contributing resource within the Sail Boat Bend neighborhood and does not resemble any other building in this neighborhood due to its position on the lot and its original design and configuration. The demolition of the structure would not result in an irreparable loss of a significant historic resource.

Because of the significant wood rot and decay of its primary structural components, the applicant has decided that the rehabilitation of the property is no longer feasible. The applicant is requesting the demolition of the existing structure with a simultaneous proposal for new construction.

Should there be any further questions or comments, please feel free to contact us.

Respectfully Submitted, Bunker Engineering & Construction Services, Inc.

Edgar V. Duenas

Edgar V. Duenas, P.E. FL Reg. Eng. No. 57831

927 SW 2nd Court

Page 1 of 1

120 North Federal Highway | Suite 305 | Lake Worth, FL 33460



ENGINEERING AND CONSTRUCTION SERVICES, INC.

"To provide quality engineering with integrity and commitment to the client."

December 13, 2016

Building Official C/O: City of Fort Lauderdale 700 NW 19th Avenue Fort Lauderdale, FL 33311

Permit#		
Re:	Historic Designation	

Dear Building Official:

This letter is to present to the Historic Preservation Board (HPB) the historic designation narrative of the new two (2) story duplex at 927 SW 2nd Court.

The proposed construction will replace a single-family home built in 1927 per Broward County Property Appraiser records. The current state of the house is not aesthetically pleasing and it is not structurally safe. Under these conditions, it is not only a hazard but it does not pose any benefits to the architectural, historical, or archeological significance of the landmark site.

The new construction will take place sometime in 2017. This is a tentative date pending approval of project and plans from building officials plus construction time.

Per Broward County Official Records the property was sold in 1994 to Monte Carlo Motel, Inc, in 1998 to Robert Slattery, in 2000 to Michael Fothergill, in 2005 to Monica Fothergill, and in 2016 to NJ Thomson, Inc its current owners.

Should there be any further questions or comments, please feel free to contact us.

Respectfully Submitted, Bunker Engineering & Construction Services, Inc.

Edgar V. Duenas

Edgar V. Duenas, P.E. FL Reg. Eng. No. 57831

927 SW 2nd Court

Page 1 of 1

120 North Federal Highway | Suite 305 | Lake Worth, FL 33460

January 28, 2017

TO: City of Fort Lauderdale

Department of Sustainable Development Urban Design and Planning Division 700 NE 19th Avenue Fort Lauderdale, FL 33311

My Commission Expires 10/21/17

RE:

Letter of Consent

Building Official:

I, NJ Thomson, Inc., hereby authorize my Contractor, Nancy Cortes, to submit all necessary documentation to obtain Construction Permits for the two (2) story duplex at 927 SW 2nd Ct Unit A & B. He will be in charge of the permitting process. This entails signing and filling out forms on my behalf.

Respectfully yours,

NJ Thompson, Inc Representative

FloridaNotaryService.com

Broward County Commission, Doc. D \$801.50 Deputy Clerk ERECORD

**** FILED: BROWARD COUNTY, FL Howard C. Forman, CLERK 4/26/2016 4:11:50 PM.****

In the Circuit Court of the Seventeenth Judicial Circuit In and for Broward County, Florida

FEDERAL NATIONAL MORTGAGE ASSOCIATION

Plaintiff

CACE-09-036917

VS.

Division. 28

FOTHERGILL, MICHAEL J , MORTGAGE ELECTRONIC ; UNITED STATES OF AMER DEPT , FOTHERGILL, MONICA ; COLEBROOKE,

ALFRED Defendant

Certificate of Title

The undersigned, Howard C. Forman, Clerk of the Court, certifies that he executed and filed a certificate of sale in this action on April 12, 2016, for the property described herein and that no objections to the sale have been filed within the time allowed for filing objections.

The following property in Broward County, Florida:

- SEE ATTACHMENT -

Was sold to: NJ THOMSON INC

75 N Woodward Ave #86007 c/o Astra TALLAHASSEE, FL, 32313

Witness my hand and the seal of this court on April 26, 2016.

OFFICURT & COOKER OF THE PROPERTY OF THE PROPE

Howard C. Forman, Clerk of Circuit Courts Broward County, Florida

Total consideration: \$114,500.00 Doc Stamps. \$801.50



DEPARTMENT OF REGULATORY AND ECONOMIC RESOURCES (RER) BOARD AND CODE ADMINISTRATION DIVISION

MIAMI-DADE COUNTY PRODUCT CONTROL SECTION

11805 SW 26 Street, Room 208 Miami, Florida 33175-2474 T (786) 315-2590 F (786) 315-2599 www.miamidade.gov/economy

NOTICE OF ACCEPTANCE (NOA)

Extreme Metal Fabricators, LLC 2100A SW Conant Ave Port St. Lucie, FL. 34953

SCOPE:

This NOA is being issued under the applicable rules and regulations governing the use of construction materials. The documentation submitted has been reviewed and accepted by Miami-Dade County RER - Product Control Section to be used in Miami Dade County and other areas where allowed by the Authority Having Jurisdiction (AHJ).

This NOA shall not be valid after the expiration date stated below. The Miami-Dade County Product Control Section (In Miami Dade County) and/or the AHJ (in areas other than Miami Dade County) reserve the right to have this product or material tested for quality assurance purposes. If this product or material fails to perform in the accepted manner, the manufacturer will incur the expense of such testing and the AHJ may immediately revoke, modify, or suspend the use of such product or material within their jurisdiction. RER reserves the right to revoke this acceptance, if it is determined by Miami-Dade County Product Control Section that this product or material fails to meet the requirements of the applicable building code.

This product is approved as described herein, and has been designed to comply with the Florida Building Code including the High Velocity Hurricane Zone of the Florida Building Code.

DESCRIPTION: Englert Series 1300 Steel Panel (2" Clips and 6" Clips)

LABELING: Each unit shall bear a permanent label with the manufacturer's name or logo, city, state and following statement: "Miami-Dade County Product Control Approved", unless otherwise noted herein.

RENEWAL of this NOA shall be considered after a renewal application has been filed and there has been no change in the applicable building code negatively affecting the performance of this product.

TERMINATION of this NOA will occur after the expiration date or if there has been a revision or change in the materials, use, and/or manufacture of the product or process. Misuse of this NOA as an endorsement of any product, for sales, advertising or any other purposes shall automatically terminate this NOA. Failure to comply with any section of this NOA shall be cause for termination and removal of NOA.

ADVERTISEMENT: The NOA number preceded by the words Miami-Dade County, Florida, and followed by the expiration date may be displayed in advertising literature. If any portion of the NOA is displayed, then it shall be done in its entirety.

INSPECTION: A copy of this entire NOA shall be provided to the user by the manufacturer or its distributors and shall be available for inspection at the job site at the request of the Building Official.

This NOA consists of pages 1 through 5.

The submitted documentation was reviewed by Alex Tigera.

JAN 26 2017

(MIAMI-DADE COUNTY)
APPROVED

Edga / Oxenas, P.E.
Bunker Engineering & Construction
120 N Federal History Suite #305

NOA No.: 13-0416.08 Expiration Date: 05/30/18 Approval Date: 05/30/13 Page 1 of 5

ROOFING ASSEMBLY APPROVAL

Category:

Roofing

Sub-Category:

Metal, Panels(Non-Structural)

Materials:

Steel

Deck Type:

Wood

Maximum Design Pressure

-165 psf

TRADE NAMES OF PRODUCTS MANUFACTURED OR LABELED BY APPLICANT:

Product	Dimensions	Test Specifications	Product <u>Description</u>
Series 1300	Length: various Width: 16" Thickness 0.024 (24ga) Min. Yield Strength: 57 ksi.	TAS 125	Corrosion resistant, galvalume, preformed, standing seam. Coated, pre-finished, metal panels.
2" Clip	Length: 2" Width: 1" Height:1-9/16" Thickness 0.020	TAS 125	Corrosion resistant, galvalume, preformed, coated, pre-finished, metal clips for use in Field or Permiter and Corner Area of Roof.
6" Clip	Length: 6 ¼" Width: 1" Height: 65" Thickness 0.0276	TAS 125	Corrosion resistant, galvalume, preformed, coated, pre-finished, metal clips for use in Permiter and Corner Areas of Roof.
Trim Pieces	Length: varies Width: varies Thickness 0.0276.	N/A	Corrosion resistant, galvalume, preformed, coated, pre-finished, trim pieces.

EVIDENCE SUBMITTED:

Test Agency	Test Identifier	Test Name/Report	<u>Date</u>
Morton International	AS-0286-91L	Salt Spray ASTM B 117	Feb. 1986
Morton International	AS-0286-91T	Accelerated Weathering ASTM G 23	Feb. 1986
Architectural Testing Inc.	01-32797.01	TAS 100	Nov. 1998
Architectural Testing Inc.	01-32797.03	ASTM E 8	Nov. 1998
Hurricane Test Laboratory, LLC.	0155-0615-05	TAS 125	Feb. 2006
Architectural Testing	92270.01-109-18	TAS 125	October. 2009



NOA No.: 13-0416.08 Expiration Date: 05/30/18 Approval Date: 05/30/13 Page 2 of 5

APPROVED ASSEMBLIES:

System A-1:

Series 1300 Panel Panel 16" Wide

Deck Type:

Wood, Non-Insulated

Deck Description:

New Construction ¹⁹/₃₂" or greater plywood or wood plank.

Slope Range:

2": 12" or greater

Maximum Uplift

See Table A below

Pressure:

Deck Attachment: In accordance with applicable building code, but in no case shall it be less than #8d annular

ring shank nails spaced 6" o.c. In reroofing, where the deck is less than $^{19}/_{32}$ " thick (Minimum $^{15}/_{32}$ ") the above attachment method must be in addition to existing attachment.

Underlayment:

Minimum underlayment shall be an ASTM D 226 Type II installed with a minimum 4" side-lap and 6" end-laps. Underlayment shall be fastened with corrosion resistant tin-caps and 12 gauge 1 ¼" annular ring-shank nails, spaced 6" o.c. at all laps and two staggered rows 12" o.c. in the field of the roll. Or, any approved underlayment having a current NOA.

Fire Barrier Board:

Any approved fire barrier having a current NOA. Refer to a current fire directory listing for fire ratings of this roofing system assembly as well as the location of the fire barrier within the assembly. See Limitation # 1.

Valleys:

Valley construction shall be in compliance with Roofing Application Standard RAS 133 and with Englert's current published installation instructions.

Metal Panels and Accessories: Install the "Series 1300 Panel" and accessories in compliance with the current published installation instructions and details in Englert's Installation Manual. Flashings, penetrations, valley construction and other details shall be constructed in compliance with Roofing Application Standard RAS 133.

Panels shall be installed with approved Panel Clips located at each panel rib side lap spaced at a maximum, listed in **Table A** below, parallel to roof slope, fastened with #10 wafer head spoiler tip corrosion resistant screws of sufficient length to penetrate through the sheathing a minimum $^{3}/_{16}$ of an inch. Use 2 screws for the 2" clip and use 4 screws for the 6" clip.

Standing seams shall be mechanically seamed to a 90° degree seam, (single lock)...

		Γable A Design Pressures			
Roof Areas	Field	Perimeter and Corner ¹	Perimeter and Corner ^{1,2} -165 psf		
Maximum Design Pressures	-69.25 psf	-106.75 psf			
Maximum Clip Spacing	24" o.c.	12" o.c.	12" o.c.		
Clip Size	2" Clip	2" Clip	6" Clip		
 Extrapolation shall not be allowe Place a bead of Bostik 70-05A se 		prior to seaming.			



NOA No.: 13-0416.08 Expiration Date: 05/30/18 Approval Date: 05/30/13 Page 3 of 5

SYSTEM LIMITATIONS

- 1. Fire classification is not part of this acceptance; refer to a current Approved Roofing Materials Directory for fire ratings of this product.
- 2. The maximum designed pressure listed herein shall be applicable to all roof pressure zones (i.e. field, perimeters, and corners). Neither rational analysis, nor extrapolation shall be permitted for enhanced fastening at enhanced pressure zones (i.e. perimeters, extended corners and corners).
- 3. Panels may be rolls formed in continuous lengths from eave to ridge. Maximum lengths shall be as described in Roofing Application Standard RAS 133
- 4. All panels shall be permanently labeled with the manufacturer's name and/or logo, and the following statement: "Miami-Dade County Product Control Approved" or with the Miami-Dade County Product Control Seal as seen below. All clips shall be permanently labeled with the manufacturer's name and/or logo, and/or model.

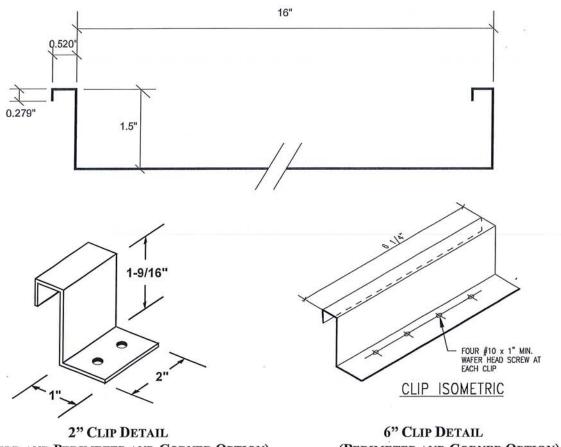


- 5. All products listed herein shall have a quality assurance audit in accordance with the Florida Building Code and Rule 9N-3 of the Florida Administrative Code.
- 6. Panels may be jobsite roll formed with machine model #10811107 from Englert Inc



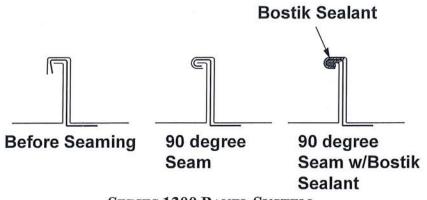
NOA No.: 13-0416.08 Expiration Date: 05/30/18 Approval Date: 05/30/13 Page 4 of 5

PROFILE DRAWINGS



(FIELD AND PERIMETER AND CORNER OPTION)

(PERIMETER AND CORNER OPTION)



SERIES 1300 PANEL SYSTEM END OF THIS ACCEPTANCE



NOA No.: 13-0416.08 Expiration Date: 05/30/18 Approval Date: 05/30/13 Page 5 of 5



DEPARTMENT OF REGULATORY AND ECONOMIC RESOURCES (RER)

BOARD AND CODE ADMINISTRATION DIVISION

NOTICE OF ACCEPTANCE (NOA)

MIAMI-DADE COUNTY PRODUCT CONTROL SECTION

11805 SW 26 Street, Room 208 T (786) 315-2590 F (786) 315-2599

www.miamidade.gov/economy

PGT Industries, Inc. 1070 Technology Drive North Venice, FL 34275

SCOPE:

This NOA is being issued under the applicable rules and regulations governing the use of construction materials. The documentation submitted has been reviewed and accepted by Miami-Dade County RER -Product Control Section to be used in Miami Dade County and other areas where allowed by the Authority Having Jurisdiction (AHJ).

This NOA shall not be valid after the expiration date stated below. The Miami-Dade County Product Control Section (In Miami-Dade County) and/or the AHJ (in areas other than Miami-Dade County) reserve the right to have this product or material tested for quality assurance purposes. If this product or material fails to perform in the accepted manner, the manufacturer will incur the expense of such testing and the AHJ may immediately revoke, modify, or suspend the use of such product or material within their jurisdiction. RER reserves the right to revoke this acceptance, if it is determined by Miami-Dade County Product Control Section that this product or material fails to meet the requirements of the applicable building code.

This product is approved as described herein, and has been designed to comply with the Florida Building Code, including the High Velocity Hurricane Zone .-

DESCRIPTION: Series "PW-520 Vinyl" White PVC Fixed Window = L.M.I.

APPROVAL DOCUMENT: Drawing No. 5190-1 titled "Vinyl Picture Window, Large Missile Impact", sheets 1 through 10 of 10, dated 08/04/08, with revision C dated 06/01/15, prepared by manufacturer, signed and sealed by Anthony Lynn Miller, P.E., bearing the Miami-Dade County Product Control Section Revision stamp with the Notice of Acceptance number and expiration date by the Miami-Dade County Product Control Section.

MISSILE IMPACT RATING: Large and Small Missile Impact Resistant

LABELING: Each unit shall bear a permanent label with the manufacturer's name or logo, city, state, model/series, and following statement: "Miami-Dade County Product Control Approved", unless otherwise noted herein.

RENEWAL of this NOA shall be considered after a renewal application has been filed and there has been no change in the applicable building code negatively affecting the performance of this product.

TERMINATION of this NOA will occur after the expiration date or if there has been a revision or change in the materials, use, and/or manufacture of the product or process. Misuse of this NOA as an endorsement of any product, for sales, advertising or any other purposes shall automatically terminate this NOA. Failure to comply with any section of this NOA shall be cause for termination and removal of NOA.

ADVERTISEMENT: The NOA number preceded by the words Miami-Dade County, Florida, and followed by the expiration date may be displayed in advertising literature. If any portion of the NOA is displayed, then it shall be done in its entirety.

INSPECTION: A copy of this entire NOA shall be provided to the user by the manufacturer or its distributors and shall be available for inspection at the job site at the request of the Building Official.

This NOA revises NOA# 13-1009.04 and consists of this page 1 and evidence pages E-1 and E-2, as well as approval document mentioned above.

The submitted documentation was reviewed by Manuel Perez, P

JAN 26 2017

MIAMI-DADE COUNTY APPROVED

AP Duenas, Edgar Sunker Engin ering & (

NOA No. 15-0612.13 Expiration Date: January 08, 2019 Approval Date: July 23 2015 Page 1

PGT Industries, Inc.

NOTICE OF ACCEPTANCE: EVIDENCE SUBMITTED

A. DRAWINGS

- Manufacturer's die drawings and sections. (Submitted under NOA No. 08-0820.15)
- 2. Drawing No. 5190-1, titled "Vinyl Picture Window, Large Missile Impact", sheets 1 through 10 of 10, dated 08/04/08, with revision C dated 06/01/15, prepared by manufacturer, signed and sealed by Anthony Lynn Miller, P.E.

B. TESTS

- 1. Test reports on: 1) Air Infiltration Test, per FBC, TAS 202-94
 - 2) Uniform Static Air Pressure Test, Loading per FBC, TAS 202-94
 - 3) Water Resistance Test, per FBC, TAS 202-94
 - 4) Large Missile Impact Test per FBC, TAS 201-94
 - 5) Cyclic Wind Pressure Loading per FBC, TAS 203-94
 - 6) Forced Entry Test, per FBC 2411.3.2.1, and TAS 202-94

along with marked-up drawings and installation diagram of a series PW-520 vinyl fixed window, prepared by Fenestration Testing Laboratory, Inc., Test Reports No. FTL-5712 and FTL-5729, dated 08/13/08 and 09/09/08 respectively, both signed and sealed by Carlos S. Rionda, P.E.

(Submitted under NOA No. 08-0820.15)

C. CALCULATIONS

- Anchor verification calculations and structural analysis, complying with FBC-5th Edition (2014), dated 06/05/15, prepared by manufacturer, signed and sealed by Anthony Lynn Miller, P.E.
- 2. Glazing complies with ASTM E1300-04

D. QUALITY ASSURANCE

1. Miami-Dade Department of Regulatory and Economic Resources (RER).

Manuel Perez, P.E.
Product Control Examiner
NOA No. 15-0612.13

Expiration Date: January 08, 2019 Approval Date: July 23 2015

PGT Industries, Inc.

NOTICE OF ACCEPTANCE: EVIDENCE SUBMITTED

E. MATERIAL CERTIFICATIONS

- 1. Notice of Acceptance No. 14-0916.10 issued to Kuraray America, Inc. for their "Kuraray Butacite® PVB Glass Interlayer" dated 04/25/15, expiring on 12/11/16.
- Notice of Acceptance No. 12-1017.02 issued to Quanex Building Products, Inc., for their "White Rigid PVC Exterior Extrusions for Windows and Doors" dated 02/07/13, expiring on 12/26/16.

F. STATEMENTS

- 1. Statement letter of conformance, complying with FBC-5th Edition (2014), dated June 1, 2015, issued by manufacturer, signed and sealed by Anthony Lynn Miller, P.E.
- 2. Statement letter of no financial interest, dated June 1, 2015, issued by manufacturer, signed and sealed by Anthony Lynn Miller, P.E.
- 3. Laboratory compliance letter for Test Reports No. FTL-5712 and FTL-5729, dated 08/13/08 and 09/09/08 respectively, both signed and sealed by Carlos S. Rionda, P.E. (Submitted under NOA No. 08-0820.15)

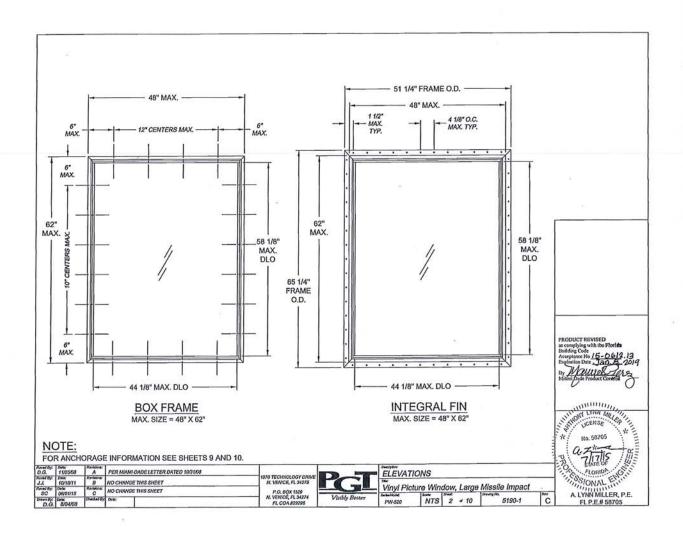
G. OTHERS

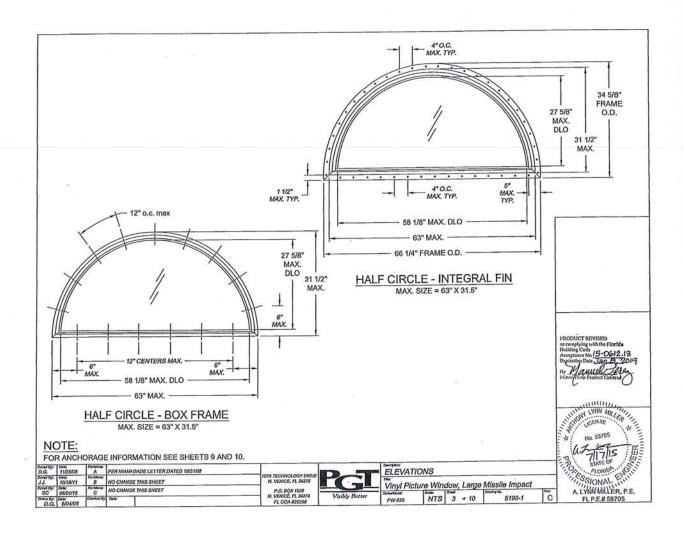
1. Notice of Acceptance No. 13-1009.04, issued to PGT Industries for their Series "PW-520 Vinyl" White PVC Fixed Window - L.M.I." approved on 11/14/13 and expiring on 01/08/19.

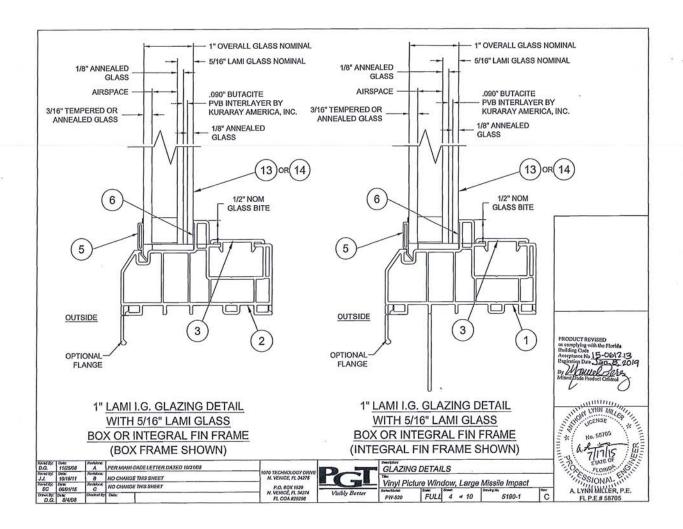
Manuel Perez, P.E.
Product Control Examiner
NOA No. 15-0612.13

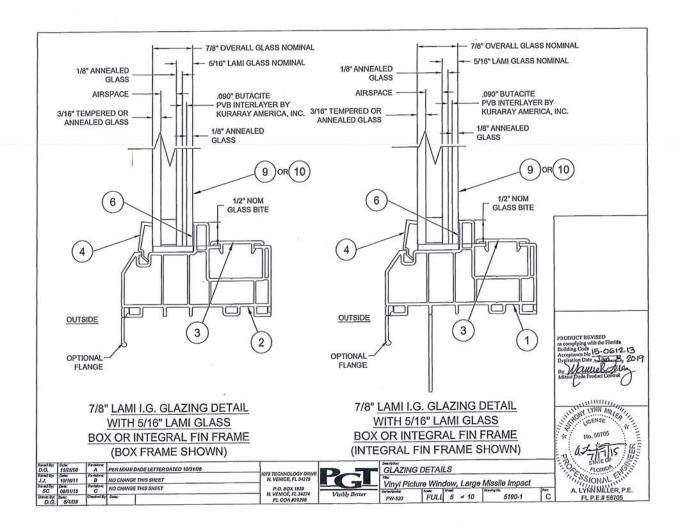
Expiration Date: January 08, 2019 Approval Date: July 23 2015

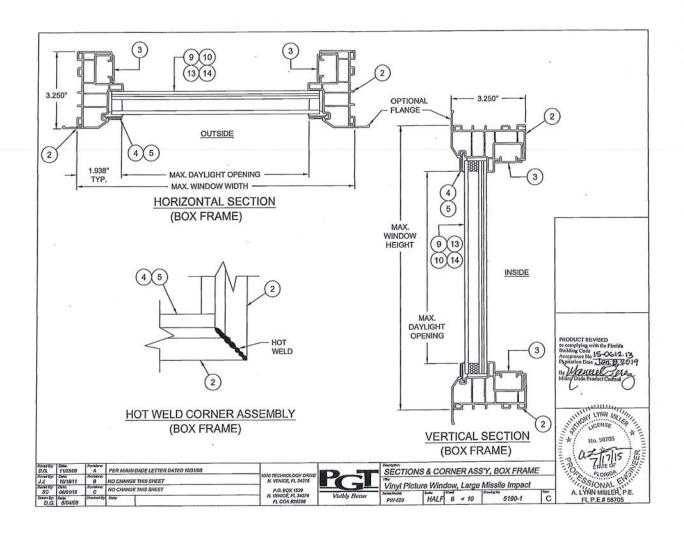
D.G. 1/1/2508 A PERMANDADE LETTER DATED 100/1008 1/1/2508 A PERMA								Luga ppawia	O TABLE OF CONTENTS
1. GLAZING OPTIONS A 778 LAMI LO. CLASS COMPRISED OF (1) LITE OF 3/19° TEMPERED OR ANNEALED GLASS, AIRSPACE AND 5/19° LAMINATED GLASS (AIRSPACE AND 5/19° LAMINATED GLASS (AI	NOTES: LA	RGE MISSILE WINDOWS							SHEET
KURRARY AMERICA, NC. B. 1-LAMILG, GLASS COMPRISED OF (?) LITE OF 3/16" TEMPERED OR ANNEALED GLASS, AIRSPACE AND 6/16" LAMINATED GLASS WHICH IS COMPRISED OF (?) LITES OF 1/6" ANNEALED GLASS WITH AN .090 INTERLAYER OF BUTACITE PVB BY KURRARY AMERICA, INC. 2. DESIGN PRESSURE RATINGS; (SEE TABLE 1 ANN DOTES BELOW) A. NEGATIVE DESIGN LOADS BASED ON TESTED PRESSURE AND ASTIM E 1300 GLASS TABLES. B. POSITIVE DESIGN LOADS BASED ON TESTED PRESSURE, WATER TEST PRESSURE, AND ASTIM E 1300 GLASS TABLES. B. POSITIVE DESIGN LOADS BASED ON TESTED PRESSURE, WATER TEST PRESSURE, AND ASTIM E 1300 GLASS TABLES. B. POSITIVE DESIGN LOADS BASED ON TESTED PRESSURE AND ASTIM E 1300 GLASS TABLES. B. POSITIVE DESIGN LOADS BASED ON TESTED PRESSURE WERE THE TRESSURE, AND ASTIM E 1300 GLASS TABLES. B. POSITIVE DESIGN LOADS BASED ON TESTED PRESSURE AND ASTIM E 1300 GLASS TABLES. B. POSITIVE DESIGN LOADS BASED ON TESTED PRESSURE WERE THE TRESSURE, WATER TEST PRESSURE, WATER TEST PRESSURE, AND ASTIM E 1300 GLASS TABLES. B. POSITIVE BESIGN LOADS BASED ON TESTED PRESSURE WERE THE STORE THE STATE OF THE FLORIDA BUILDING CODE, UNREATH EDITION. 4. FOR ANCHORAGE INFORMATION SUE SHEETS 9 AND 10. 5. SHUTTERS ARE NOT REQUIRED. FOR INSTALLATION OF UNITS ABOVE 30" FROM GRADE IN THE HVHZ, THE EXTERIOR CAP OF INSULATED UNITS MUST BE TEMPERED 6. REFERENCES: TEST REPORTS, FIT.5712 & FIT.5720. 6. REFERENCES: TEST REPORTS, FIT.5712 & FIT.5720 K, PULL THE REGUIREMENTS OF THE FLORIDA BUILDING CODE, INCLUDING THE HIGH VELOCITY HURRICANE ZONE (HVHZ). 1. THIS PRODUCT HAS BEEN DESIGNED & TESTED TO COMPLY WITH THE REGUIREMENTS OF THE FLORIDA BUILDING CODE, 1. THIS PRODUCT HAS BEEN DESIGNED & TESTED TO COMPLY WITH THE REGUIREMENTS OF THE FLORIDA BUILDING CODE, 1. THIS PRODUCT HAS BEEN DESIGNED & TESTED TO COMPLY WITH THE REGUIREMENTS OF THE FLORIDA BUILDING CODE, 1. THIS PRODUCT HAS BEEN DESIGNED A TESTED TO COMPLY WITH THE REGUIREMENTS OF THE FLORIDA BUILDING CODE, 1. THIS PRODUCT HAS BEEN DESIGNED A TESTED TO COMPLY WITH THE REGUIREMENTS OF THE	1. GLAZING OPT	ONS:	MPERED OR	ANNEALI	ED GLASS, AIRSP	ACE AND 5/16" LA ACITE PVB BY	MINATED GLASS	ELEVATIONS GLAZING DE	2,3 TAILS4
2. DESIGN PRESSURE RATINGS; (SEE TABLE 1 AND NOTES BELOW) A. NEGATIVE DESIGN LOADS BASED ON TESTED PRESSURE, AND ASTME 1300 GLASS TABLES. B. POSITIVE DESIGN LOADS BASED ON TESTED PRESSURE, WATER TEST PRESSURE, AND ASTME 1300 GLASS TABLES. A. NEGATIVE DESIGN LOADS BASED ON TESTED PRESSURE, WATER TEST PRESSURE, AND ASTME 1300 GLASS TABLES. A. NEGATIVE DESIGN LOADS BASED ON TESTED PRESSURE, WATER TEST PRESSURE, AND ASTME 1300 GLASS TABLES. A. NACHORAGE, ISON STRUCKED PRESSURE, WATER TEST PRESSURE, AND ASTME 1300 GLASS TABLES. A. NACHORAGE, ISON STRUCKED PRESSURE, WATER TEST PRESSURE, AND ASTME 1300 GLASS TABLES. A. NACHORAGE, ISON STRUCKED PRESSURE, WATER TEST PRESSURE, AND ASTME 1300 GLASS TABLES. A. NACHORAGE, ISON STRUCKED PRESSURE, WATER TEST PRESSURE, AND ASTME 1300 GLASS TABLES. A. NACHORAGE, ISON STRUCKED PRESSURE, WATER TEST PRESSURE, AND ASTME 1300 GLASS TABLES. A. NACHORAGE, ISON STRUCKED, ISON STRUCKED PRESSURE, AND ASTME 1300 GLASS TABLES. A. NACHORAGE, ISON STRUCKED, ISON STRUCKED PRESSURE, AND ASTME 1300 GLASS TABLES. A. NACHORAGE, ISON STRUCKED, ISON STRUCKED, INCLUDING BUILDING CODE, CURRENT EDITION. 4. FOR ANCHORAGE INFORMATION SEE SHEETS 9 AND 100. A. SHAPPER AND STOR WOOD CONSTRUCTION QUANEX BUILDING PRODUCTS, INC. (HHITE RIGID PVC EXTERIOR EXTRUSIONS FOR WINDOWS AND DOORS) 7. THIS PRODUCT HAS BEEN DESIGNED & TESTED TO COMPLY WITH THE REQUIREMENTS OF THE FLORIDAD BUILDING CODE, INCLUDING THE HIGH VELOCITY HURRICANE ZONE (HV+L2). **TABLE 1, DESIGN PRESSURES PSP. GLASS CHIFA - ARISPAGE 147A - ,, 000, 187A.) 187A SOS FT. 150.95 SOFT. 150.95 SOFT	B. 1" LAMI I.G WHICH IS	AMERICA INC. . GLASS COMPRISED OF (1) LITE OF 3/16" TEMP COMPRISED OF (2) LITES OF 1/8" ANNEALED GL	FRED OR A	NNEALED	GLASS, AIRSPA	CE AND 5/16" LAM	12	SECTIONS, B CORNER ASS SECTIONS, I. CORNER ASS	OX FRAME
3. ANCHORAGE: THE 39 1/3% STRESS MOREASE HAS NOT BEEN USED IN THE DESIGN OF THIS PRODUCT. MATERIALS, INCLUDING BUT NOT LIMITED TO STEEL SCREWS, THAT COME INTO COME INTO CONTACT WITH OTHER DISSIMILAR MATERIALS SHALL MEET THE REQUIREMENTS OF THE FLORIDA BUILDING CODE, CURRENT EDITION. 4. FOR ANCHORAGE INFORMATION SEE SHEETS 9 AND 10. 5. SHUTTERS ARE NOT REQUIRED. FOR INSTALLATION OF UNITS ABOVE 30' FROM GRADE IN THE HVHZ, THE EXTERIOR CAP OF INSULATED UNITS WAS THE TEMPERED. 6. REFERENCES: TEST REPORTS, FTL-5712 & FTL-5729. ELCO TEXTRON NOA. ANSILARSPA ND SFOR WOOD CONSTRUCTION QUANEX BUILDING PRODUCTS, INC. (WHITE RIGID PVC EXTERIOR EXTRUSIONS FOR WINDOWS AND DOORS). 7. THIS PRODUCT HAS BEEN DESIGNED & TESTED TO COMPLY WITH THE REQUIREMENTS OF THE FLORIDA BUILDING CODE, INCLUDING THE HIGH VELOCITY HURRICANE ZONE (H-HVZ). 7. THE PRODUCT HAS BEEN DESIGNED & TESTED TO COMPLY WITH THE REQUIREMENTS OF THE FLORIDA BUILDING CODE, INCLUDING THE HIGH VELOCITY HURRICANE ZONE (H-HVZ). 7. THIS PRODUCT HAS BEEN DESIGNED & TESTED TO COMPLY WITH THE REQUIREMENTS OF THE FLORIDA BUILDING CODE, INCLUDING THE HIGH VELOCITY HURRICANE ZONE (H-HVZ). 7. THIS PRODUCT HAS BEEN DESIGNED & TESTED TO COMPLY WITH THE REQUIREMENTS OF THE FLORIDA BUILDING CODE, INCLUDING THE HIGH VELOCITY HURRICANE ZONE (H-HVZ). 7. THIS PRODUCT HAS BEEN DESIGNED & TESTED TO COMPLY WITH THE REQUIREMENTS OF THE FLORIDA BUILDING CODE, INCLUDING THE HIGH VELOCITY HURRICANE ZONE (H-HVZ). 7. THE PRODUCT HAS BEEN DESIGNED & TESTED TO COMPLY WITH THE REQUIREMENTS OF THE FLORIDA BUILDING CODE, INCLUDING THE HIGH VELOCITY HURRICANE ZONE (H-HVZ). 7. THIS PRODUCT HAS BEEN DESIGNED & TESTED TO COMPLY WITH THE REQUIREMENTS OF THE FLORIDA BUILDING CODE, INCLUDING THE WISD AND THE PLANT OF THE FLORIDA BUILDING CODE, INCLUDING THE WISD AND THE PLANT OF THE FLORIDA BUILDING CODE, INCLUDING THE WISD AND THE PLANT OF THE FLORIDA BUILDING CODE, INCLUDING THE WISD AND THE PLANT OF THE FLORIDA BUILDING CODE BUILDING CODE BUILDING CODE BUILDING CODE BUILDING CODE BUILDIN	A. NEGATIVE I B. POSITIVE D	DESIGN LOADS BASED ON TESTED PRESSURE, ESIGN LOADS BASED ON TESTED PRESSURE,	AND ASTM WATER TE	ST PRESS	SURE, AND ASTME		DLES.	PARTS LIST ANCHORAGE	8 E, BOX FRAME9
5. SHUTTERS ARE NOT REQUIRED. FOR INSTALLATION OF UNITS ABOVE 30' FROM GRADE IN THE HVHZ, THE EXTERIOR CAP OF INSULATED UNITS MUST BE TEMPERED 6. REFERENCES: TEST REPORTS, FTL-5729.	INCLUDING BL	IT NOT LIMITED TO STEEL SCREWS, THAT COM	1E INTO CO	NTACT W	ITH OTHER DISSI	OUCT. MATERIAL MILAR MATERIALS	LS, S SHALL		
### EXTERIOR CAP OF INSULATED UNITS MUST BE TEMPERED 6. REFERENCES: TEST REPORTS, FTL-5712 & FTL-5	4. FOR ANCHOR	AGE INFORMATION SEE SHEETS 9 AND 10.							
ELCO TEXTRON NOA ANSUAFAPA NOS FOR WOOD CONSTRUCTION QUANEX BUILDING PRODUCTS, INC. (WHITE RIGID PVC EXTERIOR EXTRUSIONS FOR WINDOWS AND DOORS) 7. THIS PRODUCT HAS BEEN DESIGNED & TESTED TO COMPLY WITH THE REQUIREMENTS OF THE FLORIDA BUILDING CODE, INCLUDING THE HIGH VELOCITY HURRICANE ZONE (HVHZ). TABLE 1. DESIGN PRESSURES [95] SLASS TYPES, A. 7/8** TAMINATED INSULATED GLASS (2/16*A. ARRSPACE -1/8*A., .090, 1/8*A.) WINDOW GLASS FLORIDA SIGNATURE DISCUSSION PRESSURES [95] SLASS TYPES, A. 7/8** TAMINATED INSULATED GLASS (2/16*A. ARRSPACE -1/8*A., .090, 1/8*A.) WINDOW GLASS FLORIDA SIGNATURE DISCUSSION PRESSURES [95] SLASS TYPES, A. 7/8** TAMINATED INSULATED GLASS (2/16*A. ARRSPACE -1/8*A., .090, 1/8*A.) WINDOW GLASS FLORIDA SIGNATURE DISCUSSION PRESSURES [95] SLASS TYPES, A. 7/8** TAMINATED INSULATED GLASS (2/16*A. ARRSPACE -1/8*A., .090, 1/8*A.) WINDOW GLASS FLORIDA SIGNATURE DISCUSSION PRESSURES [95] SLASS TYPES, A. 7/8** TAMINATED INSULATED GLASS (2/16*A. ARRSPACE -1/8*A., .090, 1/8*A.) WINDOW GLASS FLORIDA SIGNATURE DISCUSSION PRESSURES [95] SLASS TYPES, A. 7/8** TAMINATED INSULATED GLASS (2/16*A. ARRSPACE -1/8*A., .090, 1/8*A.) WINDOW GLASS FLORIDA SIGNATURE DISCUSSION PRESSURE FOR 1/2 CITY REVISED DESCRIPTION FOR THE MAXIMUM BLICATURE DISCUSSION FOR THE MAXIMUM BLICATURE DISCUS	5. SHUTTERS AF THE EXTERIOR O	E NOT REQUIRED. FOR INSTALLATION OF UNIT AP OF INSULATED UNITS MUST BE TEMPERED	rs above 3	0' FROM	GRADE IN THE HV	HZ,			
TABLE 1. DESIGN PRESSURES [PSF] GLASS TYPES: A. 7/8* LAMINATED INSULATED GLASS (2/16*A - AIRSPACE 1/8*A, .090, 1/8*A.) B. 1* LAMINATED INSULATED GLASS (2/16*A - AIRSPACE 1/8*A, .090, 1/8*A.) WINDOW GLASS HEIGHT TYPE 59.000 60.000 81.000 49.0 49.0 49.0 90.0 A. 8 +80.0 80.0 +80.0 80.0 +80.0 80.0 190.0 190.0 A. 8 +80.0 80.0 190.0 1	6. REFERENCES	ELCO TEXTRON NOA	I RIGID PVC I	EXTERIOR	REXTRUSIONS FO	R WINDOWS AND	DOORS)		¥2 ·
TABLE 1, DESIGN PRESSURES (PSF) GLASS TYPES: A, 752 LIMINATED INSULATED GLASS (3/16"A - AIRSPACE 1/8"A., .090, 1/8"A.) B. 1' LAMINATED INSULATED GLASS (3/16"A - AIRSPACE 1/8"A., .090, 1/8"A.) B. 1' LAMINATED INSULATED GLASS (3/16"A - AIRSPACE 1/8"A., .090, 1/8"A.) WINDOW WIDTH HEIGHT TYPE 59.000 60.000 61.000 62.000 44.000 A, B. +80.0 -80.0 +80.0 -80.0 +80.0 -80.0 AREA 18.03 SQ.FT. 19.33 SQ.FT. 18.94 SQ.FT. 45.000 A, B. +80.0 -80.0 +80.0 -80.0 +80.0 -80.0 +70.6 178.6 178.6 AREA 18.44 SQ.FT. 19.75 SQ.FT. 19.05 SQ.FT. 19.05 SQ.FT. 45.000 A, B. +80.0 -80.0 +80.0 -80.0 +70.0 -70.0 +77.4 177.4 47.000 A, B. +80.0 -80.0 +70.9 -70.9 +77.9 17.9 17.9 SQ.FT. 19.15 SQ.FT. 47.000 A, B. +80.0 -80.0 +70.9 -70.0 +77.8 177.4 177.4 AREA 19.05 SQ.FT. 19.15 SQ	7. THIS PRODUC	T HAS BEEN DESIGNED & TESTED TO COMPLY	WITH THE	REQUIRE	EMENTS OF THE F	LORIDA BUILDING	G CODE,		
WINDOW GLASS WINDOW WIDTH HEIGHT TYPE 59,000 60,000 61,000 62,000 60,000	INCLUDING TH	IE HIGH VELOCITY HURRICANE ZONE (HVHZ).	TABLE 1. I	SS TYPES:	A. 7/8" LAMINATED IN	SULATED GLASS (3/16*	6"A - AIRSPACE - 1/8"A A AIRSPACE 1/8"A., .	., .090, 1/8°A.) 090, 1/8°A.)	
PRENSTI TIPE 44,000 A,B 490.0 30.0 490.0 30.0 48			WINDOW	WINDOW GLASS WINDOW WIDTH					
AREA 16.03 SQFT. 1			HEIGHT	TYPE	59.000				1
AREA 18.48 SCFT. 18.79 SCFT. 19.00 \$-8.0.0 \$-80.0 \$			44.000						PRODUCT REVISEO
AREA 18.48 SCFT. 18.79 SCFT. 19.00 \$-8.0.0 \$-80.0 \$			45.000	A,B	+80.0 -80.0				Acceptance No 15-0612.13
AREA 18,55 SQ.FT. 10.17 SQ.FT. 19.49 SQ.FT. 19.49 SQ.FT. 19.48 SQ.FT. 19.49 SQ.FT. 19.49 SQ.FT. 19.49 SQ.FT. 19.49 SQ.FT. 19.51 SQ.FT. 19.50 SQ.FT. 19.50 SQ.FT. 19.50 SQ.FT. 19.50 SQ.FT. 19.51 SQ.FT. 20.24 SQ.FT. 19.50 SQ.FT. 19.51 SQ.FT. 20.24 SQ.FT. 20.33 SQ.FT. 20.33 SQ.FT. 20.33 SQ.FT. 20.33 SQ.FT. 20.33 SQ.FT. 20.35 SQ.FT.									Expensition Date Carry
47,000 A,B +80.0 -80.0 +79.9 -79.9 +78.0 -78.0 -77.4 77.4 77.4 A AREA 19.28 SQ.FT. 19.58 SQ.FT. 19.59 SQ.FT. 20.24 SQ.FT. 48.600 A,B +80.0 -80.0 +78.8 -78.8 +78.0 -78.0 +78.3 -78.3 -78.3 AREA 19.20 SQ.FT. 20.00 SQ.FT. 20.03 SQ.FT. 20.07 SQ.FT. 20.07 SQ.FT. 20.00 SQ.FT. 20.07 SQ.FT. 20.07 SQ.FT. NOTE: 1. THE MAXIMUM ALLOWABLE DESIGN PRESSURE FOR 1/2 CIRCLES IS +/-80.0 PSF FOR ALL SIZES. 2. IF A TEMPERED CAP IS USED MAX. DP IS +/-50.0 PSF. 1009 ECONOMIC SQ. FT. 20.07 SQ.FT. 20.07			46.000						Mismi Dade Product Control
AREA 19.28 SQ.FT. 19.58 SQ.FT. 19.59 SQ.FT. 20.24 SQ.FT. 20.24 SQ.FT. 49.000 A.B +80.0 -76.0 -76.0 -76.0 -76.0 -76.3 -76			47.000					+77.4 -77.4	
NOTE: 1. THE MAXIMUM ALLOWABLE DESIGN PRESSURE FOR 1/2 CIRCLES IS +/-80.0 PSF FOR ALL SIZES. 2. IF A TEMPERED CAP IS USED MAX. DP IS +/-50.0 PSF. 1007 ECINICLOSY DRIVE 1007 ECINIC		40	47,000				19.91 SQ.FT.	20.24 SQ.FT.	12007-020
NOTE: 1. THE MAXIMUM ALLOWABLE DESIGN PRESSURE FOR 1/2 CIRCLES IS +/-80.0 PSF FOR ALL SIZES. 2. IF A TEMPERED CAP IS USED MAX. DP IS +/-50.0 PSF. 1007 ECINICLOSY DRIVE 1007 ECINIC			48,000	A,B	+80.0 -80.0			+76.3 -76.3	WHITE IN THE PARTY OF THE PARTY
NOTE: 1. THE MAXIMUM ALLOWABLE DESIGN PRESSURE FOR 1/2 CIRCLES IS +/-80.0 PSF FOR ALL SIZES. 2. IF A TEMPERED CAP IS USED MAX. DP IS +/-50.0 PSF. 1007 ECINICLOSY DRIVEY 1007 IN INSURE FIRE 2010 CODE CHANGE 1007 INCIDENT IN INCIDE				AREA	19.67 SQ.FT.	20.00 SQ.FT.	20.33 SQ.FT.	20.67 SQ.FT.	THOMY TANK WILLED
Tree			1. THE MA		LOWABLE DESIGN	PRESSURE FOR 1	1/2 CIRCLES IS +/-80.	0 PSF FOR	No. 58705
Total Find			2. IF A TE	MPERED C	CAP IS USED MAX.	STORY MICE WAS AND A			20071715
13.1 TOTAIN B FEC 2010 CODE CHANGE N. VENCE, FL. 34275 P.O. BOX 1529 P.			1070 TECHN	OLOGY DRIVE		NOTES, TABL	LE OF CONTENTS	S & PRESSURES	
THOUSE CONTROL OF THE SECOND STATE OF THE SECO	J.J. 10/18/11 B	FBC 2010 CODE CHANGE	M. VENIC	E, FL 34275		Vinyl Picture V	Nindow, Large Mis	sile Impact	WASIONAL WAS
	SC 08/01/15 C	MEVISED NOTE BLOCK	M. VENIC	FL 34274	Visibly Better	Starfas-Nodet Scale	- Boset Orest	na tits. Res:	

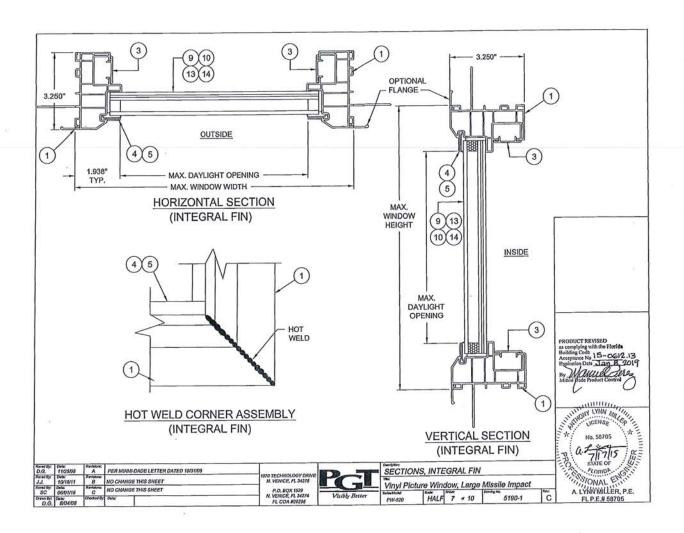


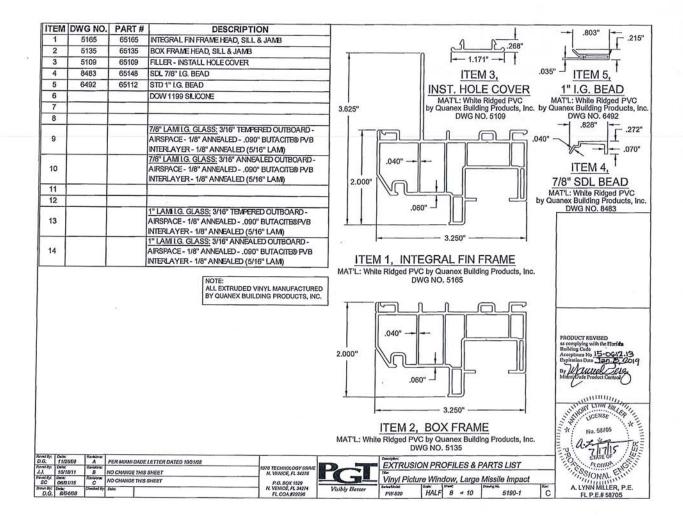


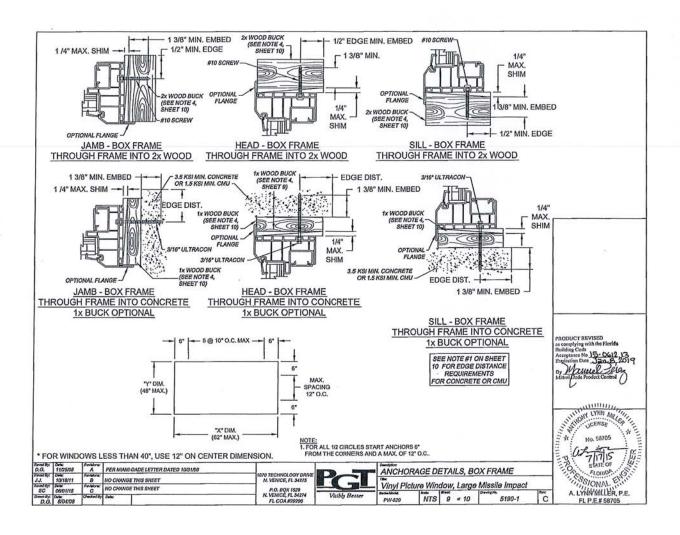

















6.

DEPARTMENT OF REGULATORY AND ECONOMIC RESOURCES (RER) BOARD AND CODE ADMINISTRATION DIVISION

NOTICE OF ACCEPTANCE (NOA)

PRODUCT CONTROL SECTION
11805 SW 26 Street, Room 208
Miami, Florida 33175-2474
T (786) 315-2590 F (786) 315-2599
www.miamidade.gov/economy

Amarr Garage Doors 165 Carriage Court Winston-Salem, NC 27105

Scope: This NOA is being issued under the applicable rules and regulations governing the use of construction materials. The documentation submitted has been reviewed and accepted by Miami-Dade County RER-Product Control Section to be used in Miami Dade County and other areas where allowed by the Authority Having Jurisdiction (AHJ). This NOA shall not be valid after the expiration date stated below. The Miami-Dade County Product Control Section (In Miami Dade County) and/or the AHJ (in areas other than Miami Dade County) reserve the right to have this product or material tested for quality assurance purposes. If this product or material fails to perform in the accepted manner, the manufacturer will incur the expense of such testing and the AHJ may immediately revoke, modify, or suspend the use of such product or material within their jurisdiction. RER reserves the right to revoke this acceptance, if it is determined by Miami-Dade County Product Control Section that this product or material fails to meet the requirements of the applicable building code.

This product is approved as described herein, and has been designed to comply with the Florida Building Code, including the High Velocity Hurricane Zone.

DESCRIPTION: Model 650 Oak Summit, 600 Stratford & 950 Heritage Series 1000 & 2000 Steel Sectional Garage Door up to 16'-0" Wide w/ Impact Resistant Windows

APPROVAL DOCUMENT: Drawing No. IRC-6016-156-26-I, titled "Model #650 Oak Summit, #600 Stratford and # 950 Heritage Series 1000 & 2000", sheets 1 through 3 of 3, dated 02/05/2014, prepared by Amarr Garage Doors, signed and sealed by Thomas L. Shelmerdine, P.E., bearing the Miami-Dade County Product Control revision stamp with the Notice of Acceptance number and expiration date by the Miami-Dade County Product Control Section.

MISSILE IMPACT RATING: Large and Small Missile Impact Resistant

LABELING: A permanent label with the manufacturer's name or logo, 3800 Greenway Circle, Lawrence, Kansas, model number, the positive and negative design pressure rating, indicate impact rated if applicable, installation instruction drawing reference number, approval number (NOA), the applicable test standards, and the statement reading 'Miami-Dade County Product Control Approved' is to be located on the door's side track, bottom angle, or inner surface of a panel.

RENEWAL of this NOA shall be considered after a renewal application has been filed and there has been no change in the applicable building code negatively affecting the performance of this product.

TERMINATION of this NOA will occur after the expiration date or if there has been a revision or change in the materials, use, and/or manufacture of the product or process. Misuse of this NOA as an endorsement of any product, for sales, advertising or any other purposes shall automatically terminate this NOA. Failure to comply with any section of this NOA shall be cause for termination and removal of NOA.

ADVERTISEMENT: The NOA number preceded by the words Miami-Dade County, Florida, and followed by the expiration date may be displayed in advertising literature. If any portion of the NOA is displayed, then it shall be done in its entirety.

INSPECTION: A copy of this entire NOA shall be provided to the user by the manufacturer or its distributors and shall be available for inspection at the job site at the request of the Building Official.

This NOA revises NOA # 14-0421.01 and consists of this page 1 and evidence page E-1, as well as approval document mentioned above.

The submitted documentation was reviewed by Carlos M. Utrera AE 2 6 2017

NOA No. 15-0505.20

Expiration Date: September 25, 2019 Approval Date: July 23, 2015

Page 1

MIAMI-DADE COUNTY
APPROVED

a Engineering & Construction
N. Federal Hwy Suite #305
Lake Worth 17 33460

NOTICE OF ACCEPTANCE: EVIDENCE SUBMITTED

- A. DRAWINGS "Submitted under NOA # 14-0421.01"
 - 1. Drawing No. IRC-6016-156-26-I, titled "Model #650 Oak Summit, #600 Stratford and #950 Heritage Series 1000 & 2000", sheets 1 through 3 of 3, dated 02/05/2014, prepared by Amarr Garage Doors, signed and sealed by Thomas L. Shelmerdine, P.E.
- B. TESTS "Submitted under NOA # 14-0421.01"
 - 1. Test reports on 1) Uniform Static Air Pressure Test, Loading per FBC TAS 202-94
 - 2) Large Missile Impact Test per FBC, TAS 201-94
 - 3) Cyclic Wind Pressure Loading per FBC, TAS 203-94
 - 4) Tensile Test per ASTM E8
 - 5) Forced Entry Resistance Test per FBC, TAS 202-94

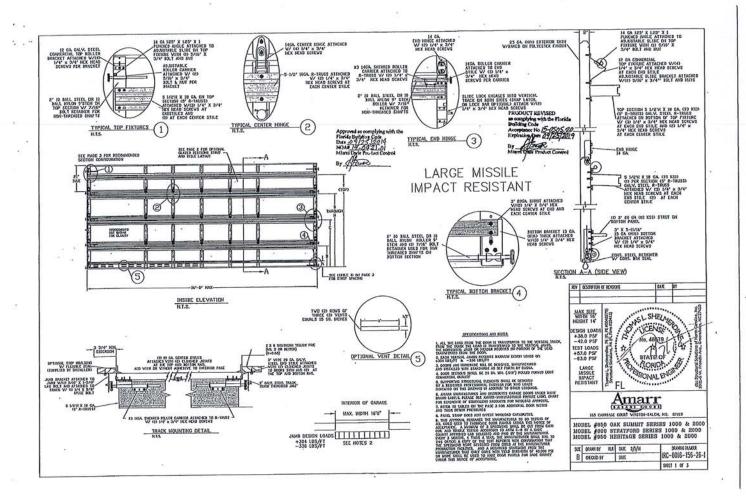
along with marked-up drawings and installation diagram of 16'x 7' 24 ga (0.021") steel garage door Model #600, prepared by American Test Lab, Inc., Test Report No. **ATLNC 0211.01-14**, dated 04/02/2014, signed and sealed by David W. Johnson, P.E.

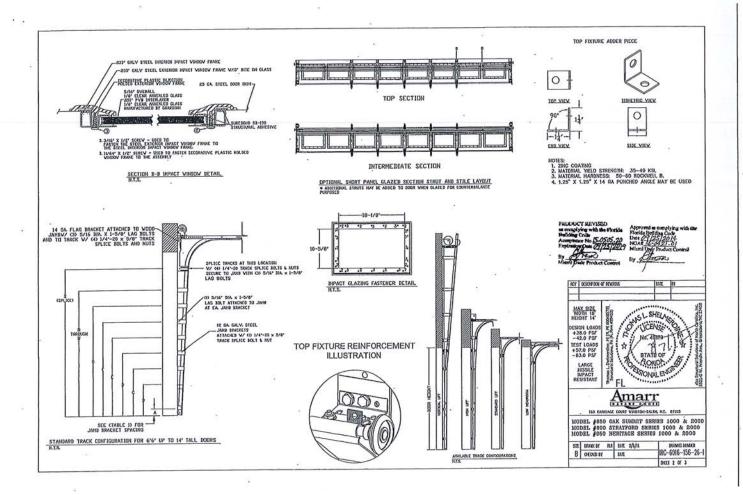
"Submitted under NOA # 13-0503.08"


- 2. Test report on Evaluation of Painted or Coated Specimens Subjected to Corrosive Environments per ASTM D1654 & ASTM B117, prepared by Architectural Testing, Inc., Test Report No. C5463.01-106-18, dated 04/03/2013, signed and sealed by Gary T. Hartman, P.E.
- C. CALCULATIONS "Submitted under NOA # 14-0421.01"
 - 1. Anchor calculations prepared by Structural Solutions, P.A., dated 04/03/2014, signed and sealed by Thomas L. Shelmerdine, P.E.
- D. QUALITY ASSURANCE
 - 1. Miami-Dade Department of Regulatory and Economic Resources (RER)
- E. MATERIAL CERTIFICATIONS
 - None.
- F. STATEMENTS
 - 1. Statement letter of code conformance to the 5th edition (2014) FBC and no financial interest issued by Structural Solutions, PA., dated 04/08/2015, signed and sealed by Tomas L. Shelmerdine, P.E.

Carlos M. Utrera, P.E. Product Control Examiner NOA No. 15-0505.20

Expiration Date: September 25, 2019 Approval Date: July 23, 2015









DEPARTMENT OF REGULATORY AND ECONOMIC RESOURCES (RER) BOARD AND CODE ADMINISTRATION DIVISION

NOTICE OF ACCEPTANCE (NOA)

MIAMI-DADE COUNTY
PRODUCT CONTROL SECTION
11805 SW 26 Street, Room 208
T (786) 315-2590 F (786) 315-2599
www.miamidade.gov/economy

PGT Industries, Inc. 1070 Technology Drive North Venice, FL 34275

SCOPE:

This NOA is being issued under the applicable rules and regulations governing the use of construction materials. The documentation submitted has been reviewed and accepted by Miami-Dade County RER - Product Control Section to be used in Miami Dade County and other areas where allowed by the Authority Having Jurisdiction (AHJ).

This NOA shall not be valid after the expiration date stated below. The Miami-Dade County Product Control Section (In Miami-Dade County) and/or the AHJ (in areas other than Miami-Dade County) reserve the right to have this product or material tested for quality assurance purposes. If this product or material fails to perform in the accepted manner, the manufacturer will incur the expense of such testing and the AHJ may immediately revoke, modify, or suspend the use of such product or material within their jurisdiction. RER reserves the right to revoke this acceptance, if it is determined by Miami-Dade County Product Control Section that this product or material fails to meet the requirements of the applicable building code.

This product is approved as described herein, and has been designed to comply with the Florida Building Code, including the High Velocity Hurricane Zone.-

DESCRIPTION: Series "PW-520 Vinyl" White PVC Fixed Window = L.M.I.

APPROVAL DOCUMENT: Drawing No. 5190-1 titled "Vinyl Picture Window, Large Missile Impact", sheets 1 through 10 of 10, dated 08/04/08, with revision C dated 06/01/15, prepared by manufacturer, signed and sealed by Anthony Lynn Miller, P.E., bearing the Miami-Dade County Product Control Section Revision stamp with the Notice of Acceptance number and expiration date by the Miami-Dade County Product Control Section.

MISSILE IMPACT RATING: Large and Small Missile Impact Resistant

LABELING: Each unit shall bear a permanent label with the manufacturer's name or logo, city, state, model/series, and following statement: "Miami-Dade County Product Control Approved", unless otherwise noted herein.

RENEWAL of this NOA shall be considered after a renewal application has been filed and there has been no change in the applicable building code negatively affecting the performance of this product.

TERMINATION of this NOA will occur after the expiration date or if there has been a revision or change in the materials, use, and/or manufacture of the product or process. Misuse of this NOA as an endorsement of any product, for sales, advertising or any other purposes shall automatically terminate this NOA. Failure to comply with any section of this NOA shall be cause for termination and removal of NOA.

ADVERTISEMENT: The NOA number preceded by the words Miami-Dade County, Florida, and followed by the expiration date may be displayed in advertising literature. If any portion of the NOA is displayed, then it shall be done in its entirety.

INSPECTION: A copy of this entire NOA shall be provided to the user by the manufacturer or its distributors and shall be available for inspection at the job site at the request of the Building Official.

This NOA revises NOA# 13-1009.04 and consists of this page 1 and evidence pages E-1 and E-2, as well as approval document mentioned above.

The submitted documentation was reviewed by Manuel Perez, P.E.

MIAMIDADE COUNTY
APPROVED

17/23/15

NOA No. 15-0612.13 Expiration Date: January 08, 2019 Approval Date: July 23 2015 Page 1

PGT Industries, Inc.

NOTICE OF ACCEPTANCE: EVIDENCE SUBMITTED

A. DRAWINGS

- Manufacturer's die drawings and sections. (Submitted under NOA No. 08-0820.15)
- 2. Drawing No. 5190-1, titled "Vinyl Picture Window, Large Missile Impact", sheets 1 through 10 of 10, dated 08/04/08, with revision C dated 06/01/15, prepared by manufacturer, signed and sealed by Anthony Lynn Miller, P.E.

B. TESTS

- 1. Test reports on: 1) Air Infiltration Test, per FBC, TAS 202-94
 - 2) Uniform Static Air Pressure Test, Loading per FBC, TAS 202-94
 - 3) Water Resistance Test, per FBC, TAS 202-94
 - 4) Large Missile Impact Test per FBC, TAS 201-94
 - 5) Cyclic Wind Pressure Loading per FBC, TAS 203-94
 - 6) Forced Entry Test, per FBC 2411.3.2.1, and TAS 202-94

along with marked-up drawings and installation diagram of a series PW-520 vinyl fixed window, prepared by Fenestration Testing Laboratory, Inc., Test Reports No. FTL-5712 and FTL-5729, dated 08/13/08 and 09/09/08 respectively, both signed and sealed by Carlos S. Rionda, P.E.

(Submitted under NOA No. 08-0820.15)

C. CALCULATIONS

- Anchor verification calculations and structural analysis, complying with FBC-5th Edition (2014), dated 06/05/15, prepared by manufacturer, signed and sealed by Anthony Lynn Miller, P.E.
- Glazing complies with ASTM E1300-04

D. QUALITY ASSURANCE

1. Miami-Dade Department of Regulatory and Economic Resources (RER).

Manuel Perez, P.E. Product Control Examiner

NOA No. 15-0612.13

Expiration Date: January 08, 2019 Approval Date: July 23 2015

PGT Industries, Inc.

NOTICE OF ACCEPTANCE: EVIDENCE SUBMITTED

E. MATERIAL CERTIFICATIONS

1. Notice of Acceptance No. 14-0916.10 issued to Kuraray America, Inc. for their "Kuraray Butacite® PVB Glass Interlayer" dated 04/25/15, expiring on 12/11/16.

 Notice of Acceptance No. 12-1017.02 issued to Quanex Building Products, Inc., for their "White Rigid PVC Exterior Extrusions for Windows and Doors" dated 02/07/13, expiring on 12/26/16.

F. STATEMENTS

1. Statement letter of conformance, complying with FBC-5th Edition (2014), dated June 1, 2015, issued by manufacturer, signed and sealed by Anthony Lynn Miller, P.E.

2. Statement letter of no financial interest, dated June 1, 2015, issued by manufacturer,

signed and sealed by Anthony Lynn Miller, P.E.

3. Laboratory compliance letter for Test Reports No. FTL-5712 and FTL-5729, dated 08/13/08 and 09/09/08 respectively, both signed and sealed by Carlos S. Rionda, P.E. (Submitted under NOA No. 08-0820.15)

G. OTHERS

1. Notice of Acceptance No. 13-1009.04, issued to PGT Industries for their Series "PW-520 Vinyl" White PVC Fixed Window - L.M.I." approved on 11/14/13 and expiring on 01/08/19.

Manuel Perez, P.E.
Product Control Examiner
NOA No. 15-0612.13

Expiration Date: January 08, 2019 Approval Date: July 23 2015

GENERAL NOTES 1. GLAZING OPTIONS: **ELEVATIONS...** GLASSING UP I NUTIO:

A. 7/8" LAMI I.G. GLASS COMPRISED OF (1) LITE OF 3/16" TEMPERED OR ANNEALED GLASS, AIRSPACE AND 5/16" LAMINATED GLASS WHICH IS COMPRISED OF (2) LITE OF 1/6" ANNEALED GLASS WITH AN .090 INTERLAYER OF BUTACITE PVB BY GLAZING DETAILS. GLAZING DETAILS. KURARAY AMERICA INC. SECTIONS, BOX FRAME. NUTURNAL AMERICA INC.

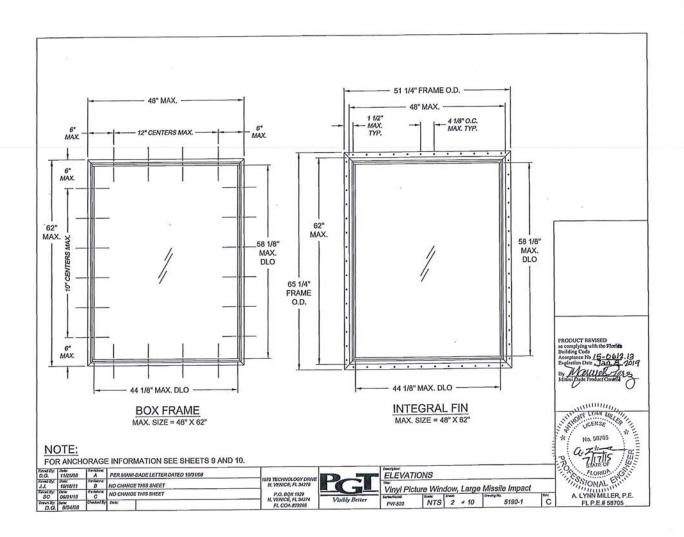
B. 1" LAMI I.G. GLASS COMPRISED OF (1) LITE OF 3/16" TEMPERED OR ANNEALED GLASS, AIRSPACE AND 5/16" LAMINATED GLASS WHICH IS COMPRISED OF (2) LITES OF 1/8" ANNEALED GLASS WITH AN .090 INTERLAYER OF BUTACITE PVB BY CORNER ASS'Y, BOX FRAME... SECTIONS, I.F. FRAME.... CORNER ASS'Y, I.F. FRAME... EXTRUSION PROFILES...... A 2. DESIGN PRESSURE RATINGS: (SEE TABLE 1 AND NOTES BELOW) PARTS LIST. DESIGN PRESSURE RATINGS: GEE TABLE 1 AND NOT BEED PRESSURE AND ASTM E 1300 GLASS TABLES.

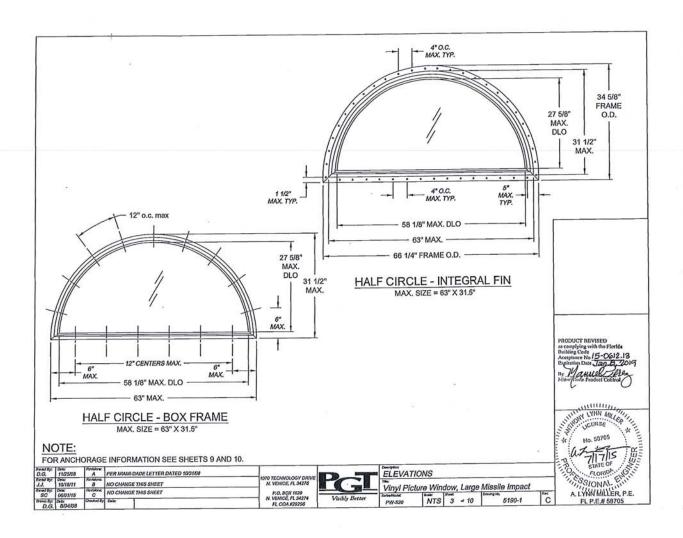
A. NEGATIVE DESIGN LOADS BASED ON TESTED PRESSURE AND ASTM E 1300 GLASS TABLES.

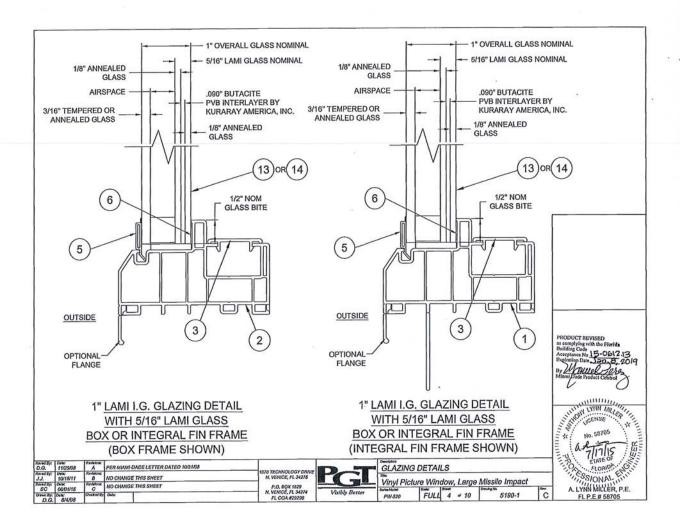
B. POSITIVE DESIGN LOADS BASED ON TESTED PRESSURE, WATER TEST PRESSURE, AND ASTM E 1300 GLASS TABLES. ANCHORAGE, BOX FRAME. ANCHORAGE, INTEGRAL FIN .. .10 3. ANCHORAGE: THE 33 1/3% STRESS INCREASE <u>HAS NOT</u> BEEN USED IN THE DESIGN OF THIS PRODUCT. MATERIALS, INCLUDING BUT NOT LIMITED TO STEEL SCREWS, THAT COME INTO CONTACT WITH OTHER DISSIMILAR MATERIALS SHALL MEET THE REQUIREMENTS OF THE FLORIDA BUILDING CODE, CURRENT EDITION. 4. FOR ANCHORAGE INFORMATION SEE SHEETS 9 AND 10. 5. SHUTTERS ARE NOT REQUIRED. FOR INSTALLATION OF UNITS ABOVE 30' FROM GRADE IN THE HVHZ, THE EXTERIOR CAP OF INSULATED UNITS MUST BE TEMPERED 6. REFERENCES: TEST REPORTS, FTL-5712 & FTL-5729. ELCO TEXTRON NOA
ANSI/AF&PA NDS FOR WOOD CONSTRUCTION
QUANEX BUILDING PRODUCTS, INC. (WHITE RIGID PVC EXTERIOR EXTRUSIONS FOR WINDOWS AND DOORS) 7. THIS PRODUCT HAS BEEN DESIGNED & TESTED TO COMPLY WITH THE REQUIREMENTS OF THE FLORIDA BUILDING CODE, INCLUDING THE HIGH VELOCITY HURRICANE ZONE (HVHZ). TABLE 1. DESIGN PRESSURES (PSF) GLASS TYPES: A. 7/8" LAMINATED INSULATED GLASS (3/16"A - AIRSPACE - 1/8"A., .090, 1/8"A.) B. 1" LAMINATED INSULATED GLASS (3/16"A. - AIRSF WINDOW WIDTH AIRSPACE 1/6"A., .090, 1/8"A.) WINDOW GLASS 62,000 60.000 61.000 59.000 HEIGHT TYPE +80.0 -80.0 18.94 SQ.FT. +80.0 -80.0 18.03 SQ.FT. +80.0 -80.0 18.33 SQ.FT. +80.0 -80.0 PRODUCT REVISED
as complying with the Florida
Building Code
15-0612.13
Expiration Date Jan. 8, 2017 44.000 A.B 18.64 SQ.FT. +80.0 -80.0 18.75 SQ.FT. +80.0 -80.0 19.06 SQ.FT. +79.6 -79.6 19.38 SQ.FT. A.B +80.0 -80.0 18.44 SO.FT. By Wante Jero-+80.0 -80.0 19.17 SQ.FT. +80.0 -80.0 +78.5 -78.5 A,B +80.0 -80.0 AREA 18,85 SQ.FT. 19.49 SQ.FT. 19.81 SQ.FT. T LYNN MILES +77.4 -77.4 20.24 SQ.FT. +79.9 -79.9 19.58 SQ.FT. +79.0 -79.0 19.91 SQ.FT. A.B +80.0 -80.0 19.28 SQ.FT. A,B +80.0 -80.0 AREA 19.67 SQ.FT. STORY LYNN MILES +78.8 -78.8 20.00 SQ.FT. +78.0 -78.0 +76.3 -76.3 48.000 20.67 SQ.FT. 20.33 SQ.FT. NOTE: 1. THE MAXIMUM ALLOWABLE DESIGN PRESSURE FOR 1/2 CIRCLES IS +/-80.0 PSF FOR ALL SIZES. 2. IF A TEMPERED CAP IS USED MAX. DP IS +/-50.0 PSF. NOTES, TABLE OF CONTENTS & PRESSURES FLOPION PER MIAMI-DADE LETTER DATED 10/31/08 SIONAL Vinyl Picture Window, Large Missile Impact FBC 2010 CODE CHANGE 18/11 A. LYNN MILLER, P.E. P.O. BOX 1529 N. VENICE, FL 34274 NTS 1 = 10 PW-520 FL P.E.# 58705

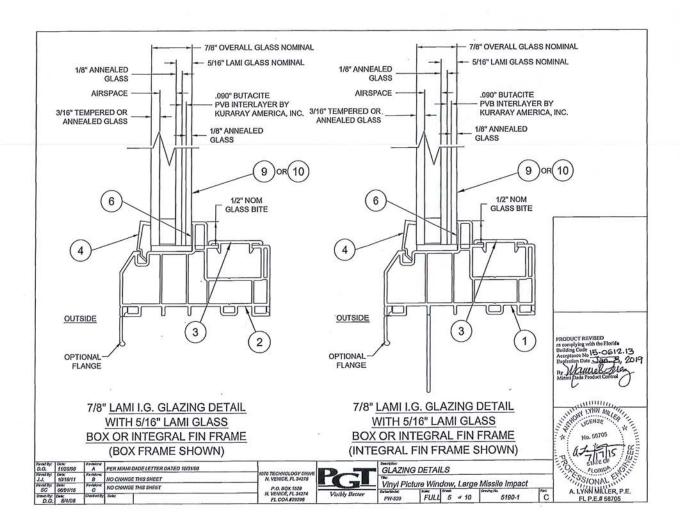
NOTES: LARGE MISSILE WINDOWS

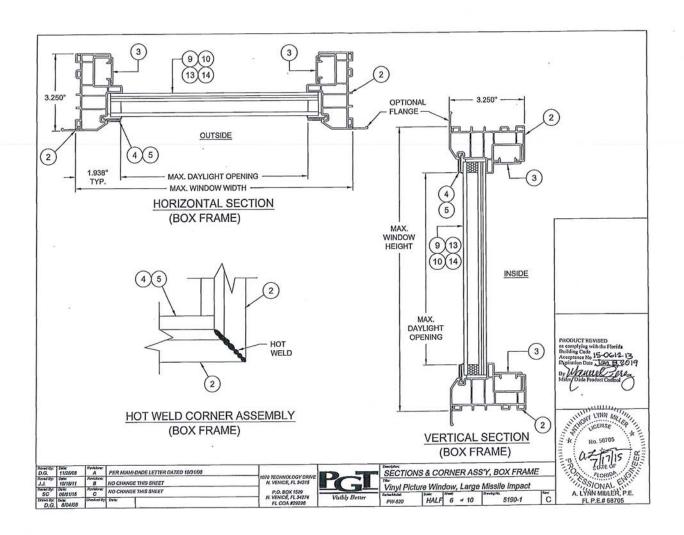
NOA DRAWING TABLE OF CONTENTS
SHEET

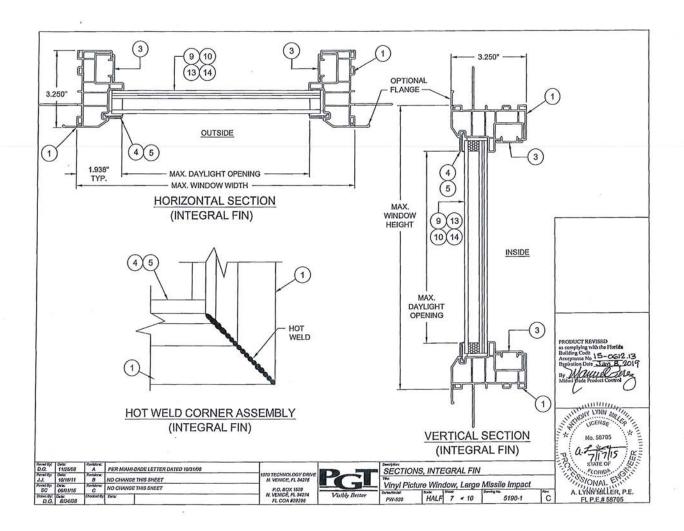


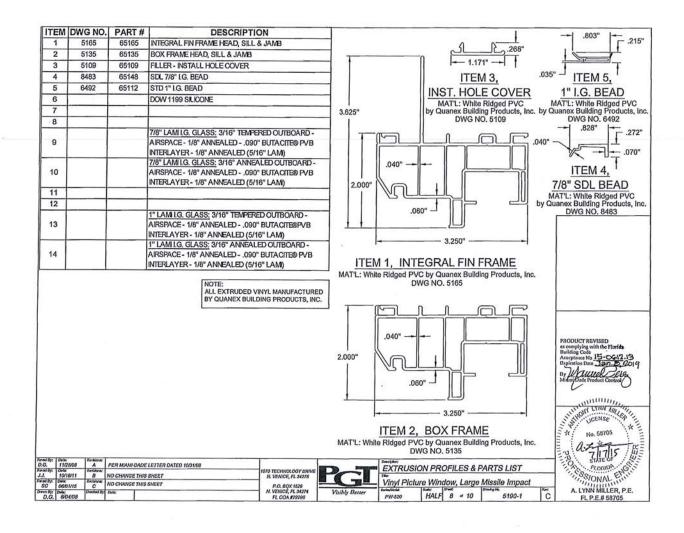


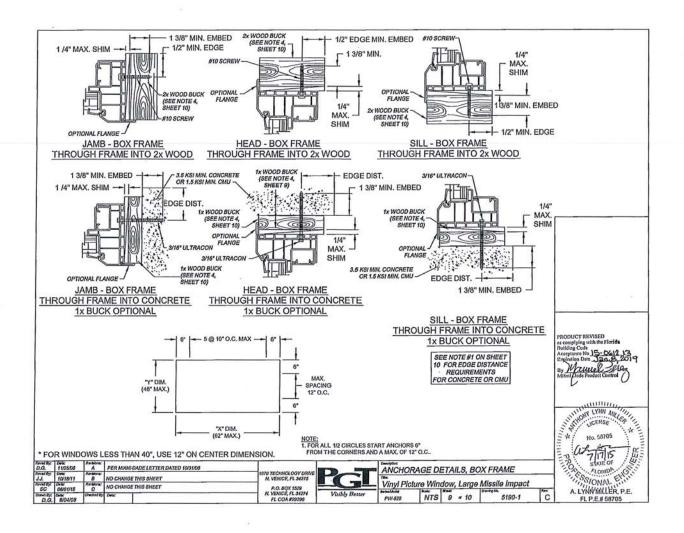


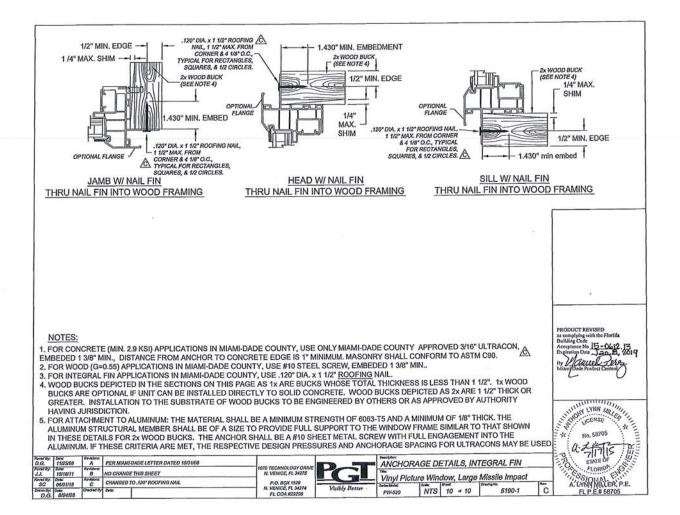












Business & Professional Regulation





BCIS Home | Log In | User Registration | Hot Topics | Submit Surcharge | Stats & Facts | Publications | FBC Staff | BCIS See Map | Links | Search |





Product Approval Menu > Product or Application Search > Application List > Application Detail

FL14911-R7 Revision Application Type 2014 Code Version Application Status Approved

Comments Archived

Product Manufacturer Address/Phone/Email

One Silverline Drive North Brunswick, NJ 08902 (800) 234-4228 Ext 4644 Jonberrian@slbp.com

Authorized Signature

Vivian Wright rickw@rwbldgconsultants.com

Silverline Building Products Corp.

Technical Representative Address/Phone/Email

Jon Berrian One Silverline Drive North Brunswick, NJ 08902 (732) 435-1000 jonberrian@slbp.co

Quality Assurance Representative Address/Phone/Email

Category

Subcategory

Windows Single Hung

E)

Compliance Method

Evaluation Report from a Florida Registered Architect or a Licensed Florida Professional Engineer

El Evaluation Report - Hardcopy Received

Florida Engineer or Architect Name who developed the Evaluation Report

Florida License Quality Assurance Entity

Quality Assurance Contract Expiration Date

Validated By

Lyndon F. Schmidt, P.E.

PE-43409

Window and Door Manufacturers Association-QA

08/03/2021 Ryan J. King, P.E.

U Validation Checklist - Hardcopy Received

Certificate of Independence

FL14911 R7 COI Certificate Of Independence (2),pdf

Referenced Standard and Year (of Standard)

Standard 2008 AAMA/WDMA/CSA/101/I.S.2/A440 2011 AAMA/WDMA/CSA/101/I.S.2/A440 1996 **ASTM D1929** 1993 ASTM D2843 1996 ASTM D635 1996 ASTM D638 **ASTM E1886** 2005 2009 **ASTM E1996** 1995 ASTM G26 TAS 201, 202 and 203 1994

Equivalence of Product Standards

Certified By

Florida Licensed Professional Engineer or Architect FL14911 R7 Equiv Equivalency Of Standards.pdf

Sections from the Code

Product Approval Method

Method 1 Option D

Date Submitted Date Validated Date Pending FBC Approval 04/02/2015 04/13/2015 04/16/2015 06/23/2015

Bunker Construction 120 Suite #305

Summary of Products

Date Approved

FL#

14911.1

Go to Page

Description Model, Number or Name Single Hung Extruded Vinyl Window with Nailing Fin a. S 2900/4900 - M 2901/4901

0 0 Page 1/200

JAN 26 2017

Year

8/31/2016 7:38 AM

Limits of Use Approved for use in HVHZ: No Approved for use outside HVHZ Impact Resistant: No Design Pressure: N/A Other: See INST 14911.1 for Des Installation instructions and produc	ign Pressure Ratings, any additional use limitations,	Installation Instructions F1.14911 R7 II Inst 14911.1.pdf Verified By: Lyndon F. Schmidt, P.E. 43409 Created by Independent Third Party: Yes Evaluation Reports F1.14911 R7 AE Eval 14911.1.pdf Created by Independent Third Party: Yes "Oriel" Extruded Vinyl Sinole Hung Window with Nailing Fin		
14911.2	b. S 2900/4900 - M 2901/4901	"Oriel" Extruded Vinyl Single Hung Window with Nailing Fin		
Limits of Use Approved for use in HVHZ: No Approved for use outside HVHZ Impact Resistant: No Design Pressure: N/A Other: See INST 14911.2 for Desi Installation instructions and produce	gn Pressure Ratings, any additional use limitations,	Installation Instructions FL14911 R7 II Inst 14911.2.pdf Verified By: Lyndon F. Schmidt, P.E. 43409 Created by Independent Third Party: Yes Evaluation Reports FL14911 R7 AE Eval 14911.2.pdf Created by Independent Third Party: Yes		
14911.3	c. Series 2900/4900 Models 2901/4901 "Weather Stopper"	Single Hung Extruded Vinyl Window with Nailing Fin		
Limits of Use Approved for use in HVHZ: No Approved for use outside HVHZ Impact Resistant: Yes Design Pressure: N/A Other: See INST 14911.3 for Designistaliation instructions and product HVHZ Impact Product)	: Yes gn Pressure Ratings, any additional use limitations, particulars. (Note - See 14911.24 for Wind Zone 4 and	Installation Instructions F1.14911 R7 II Inst 14911.3.pdf Verified By: Lyndon F. Schmidt, P.E. 43409 Created by Independent Third Party: Yes Evaluation Reports F1.14911 R7 AE Eval 14911.3.pdf Created by Independent Third Party: Yes		
14911.4	d. S 2900/4900 - M 2902/4902	Twin - Single Hung Continuous Head and Sill Extruded Vinyl Window with Nailing Fin		
Limits of Use Approved for use in HVHZ: No Approved for use outside HVHZ Impact Resistant: No Design Pressure: IV/A Other: See INST 14911.4 for Desig installation instructions and product	n Pressure Ratings, any additional use limitations,	Installation Instructions F1.14911 R7 II Inst 14911.4.pdf Verified By: Lyndon F. Schmidt, P.E. 43409 Created by Independent Third Party: Yes Evaluation Reports F1.14911 R7 AE Eval 14911.4.pdf Created by Independent Third Party: Yes		
14911.5	e. S 2900/4900 - M 2903/4903	Triple - Single Hung Continuous Head and Sill Extruded Vinyl Window with Nailing Fin		
Limits of Use Approved for use in HVHZ: No Approved for use outside HVHZ: Impact Resistant: No Design Pressure: N/A Other: See INST 14911.5 for Desig installation instructions and product	n Pressure Ratings, any additional use limitations,	Installation Instructions F1.14911 R7 II Inst 14911.5.pdf Verlified By: Lyndon F. Schmidt, P.E. 43409 Created by Independent Third Party: Yes Evaluation Reports F1.14911 R7 AE Eval 14911.5.pdf Created by Independent Third Party: Yes		
14911.6	f. S 2900/4900 - M 2901/4901	Single Hung Extruded Vinyl Window-Flange with Strap Anchor on Sill		
Limits of Use Approved for use in HVHZ: No Approved for use outside HVHZ: Impact Resistant: No Design Pressure: N/A Other: See INST 14911.6 for Desig installation instructions and product	n Pressure Ratings, any additional use limitations,	Installation Instructions F114911 R7 II Inst 14911.6.pdf Verified By: Lyndon F. Schmidt, P.E. 43409 Created by Independent Third Party: Yes Evaluation Reports F114911 R7 AE Eval 14911.6.pdf Created by Independent Third Party: Yes		
14911.7	g. S 2900/4900 - M 2902/4902	Twin - Single Hung Continuous Head and Sill Extruded Vinyl Window-Flange with Strap Anchor on Sill		
Limits of Use Approved for use in HVHZ: No Approved for use outside HVHZ: Impact Resistant: No Design Pressure: N/A Other: This Product is No Longer Of 14911.7 - 2010 FBC version for Histo	Yes fered by Silverline Building Products, Corporation (See rical Documents regarding this Approval)	Installation Instructions F1.14911 R7 II INST 14911.7.pdf Verifled By: Lyndon F. Schmidt, RE. 43409 Created by Independent Third Party: Yes Evaluation Reports F1.14911 R7 AE EVAL 14911.7.pdf Created by Independent Third Party: Yes		
14911.8	h. S 2900/4900 - M 2903/4903	Triple - Single Hung Continuous Head and Sill Extruded Vinyl Window-Flange with Strap Anchor on Sill		
Limits of Use Approved for use in HVHZ: No Approved for use outside HVHZ: Impact Resistant: No Design Pressure: N/A Other: This Product is No Longer Off 14911.8 - 2010 FBC version for Histo	Yes Tered by Silverline Building Products, Corporation (See rical Documents regarding this Approval)	Installation Instructions F114911 R7 II INST 14911.8.pdf Verified By: Lyndon F. Schmidt, R.E. 43409 Created by Independent Third Party: Yes Evaluation Reports F114911 R7 AE EVAL 14911.8.pdf Created by Independent Third Party: Yes		
14911.9	I. Series 2900/4900 Models 2901/4901 "Weather Stopper"	Extruded Vinyl Single Hung Window		
Limits of Use Approved for use in HVHZ: No Approved for use outside HVHZ: N Impact Resistant; Yes Design Pressure: N/A Other: See INST 14911.9 for Design Installation instructions and product p HVHZ Impact Product)		Installation Instructions F114911 R7 II Inst 14911.9.pdf Verified By: Lyndon F. Schmidt, P.E. 43409 Created by Independent Third Party: Yes Evaluation Reports F114911 R7 AE Eval 14911.9.pdf Created by Independent Third Party: Yes		
14911.10	j. Series 2000 / Model 2001	Extruded Vinyl Single Hung Window		
Limits of Use Approved for use in HVHZ: No Approved for use outside HVHZ: Y Impact Resistant: No Design Pressure: N/A	es Pressure Ratings, any additional use limitations,	Installation Instructions F1.14911 R7 II Inst 14911.10.pdf Verified By: Lyndon F. Schmidt, RE. 43409 Created by Independent Third Party: Yes Evaluation Reports F1.14911 R7 AE Eval 14911.10.pdf Created by Independent Third Party: Yes		
14911.11	k. Series 2000 / Model 2002	Extruded Vinyl Twin Single Hung Window (Continuous Head and Sill with Integral Mullion)		
Limits of Use Approved for use in HVHZ: No Approved for use outside HVHZ: Y Impact Resistant: No Design Pressure: N/A	es 1 Pressure Ratings, any additional use limitations,	Installation Instructions F1.14911 R7 II Inst 14911.11.pdf Verified By: Lyndon F. Schmidt, RE. 43409 Created by Independent Third Party: Yes Evaluation Reports F1.14911 R7 AE Eval 14911.11.pdf Created by Independent Third Party: Yes		

14911.12	I. Series 2000 / Model 2003	Extruded Vinyl Triple Single Hung Window (Continuous Head and Sill with Integral Mullion)		
Limits of Use Approved for use in HVHZ: No Approved for use outside HVHZ: Impact Resistant: No	gn Pressure Ratings, any additional use limitations,	Installation Instructions F114911 R7 II Inst 14911.12.pdf Verified By: Lyndon F, Schmidt, RE. 43409 Created by Independent Third Party: Yes Evaluation Reports F114911 R7 AE Eval 14911.12.pdf Created by Independent Third Party: Yes		
14911.13	m. Series 2100 / Model 2111	Extruded Vinyl Single Hung Window - Flange		
Limits of Use Approved for use in HVHZ: No Approved for use outside HVHZ: Impact Resistant: No Design Pressure: N/A Other: See INST 14911.13 for Designistation instructions and product is	n Pressure Ratings, any additional use limitations,	Installation Instructions Installation Instructions Verified By: Lyndon F. Schmidt, RE. 43409 Created by Independent Third Party: Yes Evaluation Reports F114911 R7 AE Eval 14911.13.pdf Created by Independent Third Party: Yes		
14911.14	n. Series 2200/2300 - Model 2201/2301	Extruded Vinyl Single Hung Window - Nailing Fin		
Limits of Use Approved for use in HVHZ: No Approved for use outside HVHZ: Impact Resistant: No Design Pressure: N/A Other: See INST 14911.14 for Designinstallation instructions and product p	n Pressure Ratings, any additional use limitations,	Installation Instructions F114911 R7 II Inst 14911.14.pdf Verified By: Lyndon F, Schmidt, RE, 43409 Created by Independent Third Party: Yes Evaluation Reports F114911 R7 AE Eval 14911.14.pdf Created by Independent Third Party: Yes		
14911.15	o. Series 2200/2300 - Model 2202/2302	Extruded Vinyl Twin Single Hung Window - Nailing Fin (Continuous Head and Sill with Integral Mullion)		
Limits of Use Approved for use in HVHZ: No Approved for use outside HVHZ: Impact Resistant: No Design Pressure: N/A Other: See INST 14911.15 for Designstallation instructions and product p	n Pressure Ratings, any additional use limitations,	Installation Instructions F114911 R7 II Inst 14911.15.pdf Verifled By: Lydon F. Schmidt, R.E. 43409 Created by Independent Third Party: Yes Evaluation Reports F114911 R7 AE Eval 14911.15.pdf Created by Independent Third Party: Yes		
14911.16	p. Series 2200/2300 - Model 2203/2303	Extruded Vinyl Triple Single Hung Window - Nailing Fin (Continuous Head and Sill with Integra Mullion)		
Limits of Use Approved for use in HVHZ: No Approved for use outside HVHZ: No Impact Resistant: No Design Pressure: N/A Other: See INST 14911.16 for Design stallation instructions and product p	n Pressure Ratings, any additional use limitations,	Installation Instructions F1.4911 R7 II Inst 14911.16.pdf Verified By: Lyndon F. Schmidt, R.E. 43409 Created by Independent Third Party: Yes Evaluation Reports F1.4911 R7 AE Eval 14911.16.pdf Created by Independent Third Party: Yes		
14911.17	q. Series 2907 Model 2907	Single Hung Extruded Vinyl Window with Nailing Fin		
Limits of Use Approved for use in HVHZ: No Approved for use outside HVHZ: \ Impact Resistant: No	n Pressure Ratings, any additional use limitations,	Installation Instructions F1.4911 R7 II Inst 14911.17.pdf Verified By: Lyndon F. Schmidt, P.E. 43409 Created by Independent Third Party: Yes Evaluation Reports F1.4911 R7 AE Eval 14911.17.pdf Created by Independent Third Party: Yes		
14911.18	r. Series 2907 Model 2907TW	Twin - Continuous Head & Sill Single Hung Extruded Vinyl Window with Nailing Fin		
.imits of Use Approved for use in HVHZ: No Approved for use outside HVHZ: \n Impact Resistant: No Design Pressure: N/A Other: See INST 14911.18 for Desig nstallaition instructions and product p.	n Pressure Ratings, any additional use limitations,	Installation Instructions F1.4911 R7 II Inst 1.4911.18.pdf Verified By: Lyndon F. Schmidt, P.E. 43409 Created by Independent Third Party: Yes Evaluation Reports F1.4911 R7 AE Eval 1.4911.18.pdf Created by Independent Third Party: Yes		
4911.19	s. Series 2907 Model 2907TR	Triple - Continuous Head & Sill Single Hung Extruded Vinyl Window with Nailing Fin		
imits of Use Approved for use in HVHZ: No Approved for use outside HVHZ: Y Impact Resistant: No	es n Pressure Ratings, any additional use limitations,	Installation Instructions F114911 R7 II Inst 1491.19.pdf Verified By: Lyndon F. Schmidt, P.E. 43409 Created by Independent Third Party: Yes Evaluation Reports F1.14911 R7 AE Eval 14911.19.pdf Created by Independent Third Party: Yes		
4911.20	t. Series 70 Model 2127	Extruded Vinyl Single Hung Window - Nailing Fin		
imits of Use Approved for use in HVHZ; Yes Approved for use outside HVHZ; Ye Impact Resistant: No Design Pressure: N/A Dther: See INST 14911.20 for Design stallation instructions and product pi	n Pressure Ratings, any additional use limitations,	Installation Instructions F14911 R7 II Inst 14911.20.pdf Verified By: Lyndon F. Schmidt, P.E. 43409 Created by Independent Third Party: Yes Evaluation Reports F14911 R7 AE Eval 14911.20.pdf Created by Independent Third Party: Yes © © Page 1/2 © ©		

Go to Page

Back Next

Contact Us :: 2601 Blair Stone Road, Talahassee FL 32399 Phone: 850-487-1824

The State of Florida is an AA/EEO employer. Copyright 2007-2013 State of Florida. :: Privacy Statement :: Accessibility Statement :: Refund Statement

Under Fbrida law, email addresses are public records. If you do not want your e-mail address released in response to a public-records request, do not send electronic mail to this entity. Instead, contact the office by phone or by traditional mail. If you have any questions, phase contact 850.487.1395. "Pursuant to Section 455.275(1), Forida Statutes, affective October 1, 2012, kensees kensed under Chapter 455, F.S., must provide the Department with an email address of they have one. The emails are questions, phase contact 850.487.1395. "Pursuant to Section 455.275(1), Forida Statutes, affective October 1, 2012, kensees kensed under Chapter 455, F.S., please contact 850.487.1395. "Pursuant to Section 455.275(1), Forida Statutes, affective October 1, 2012, kensees kensed under Chapter 455, F.S., please contact 850.487.1395. "Pursuant to Section 455.275(1), Forida Statutes, affective October 1, 2012, kensees kensed under Chapter 455, F.S., please contact 850.487.1395. "Pursuant to Section 455.275(1), Forida Statutes, affective October 1, 2012, kensees kensed under Chapter 455, F.S., please contact 850.487.1395. "Pursuant to Section 455.275(1), Forida Statutes, affective October 1, 2012, kensees kensed under Chapter 455, F.S., please contact 850.487.1395. "Pursuant to Section 455.275(1), Forida Statutes, affective October 1, 2012, kensees kensed under Chapter 455, F.S., please contact 850.487.1395. "Pursuant to Section 455.275(1), Forida Statutes, affective October 1, 2012, kensees kensed under Chapter 455, F.S., please contact 850.487.1395. "Pursuant to Section 455.275(1), Forida Statutes, affective October 1, 2012, kensees kensed under Chapter 455, F.S., please contact 850.487.1395. "Pursuant to Section 455.275(1), Forida Statutes, affective October 1, 2012, kensees kensed under Chapter 455, F.S., please contact 850.487.1395. "Pursuant to Section 455.275(1), Forida Statutes, affective October 1, 2012, kensees kensed under Chapter 455, F.S., please contact 850.487.1395. "Pursuant to Section 455.275(1), Forida Stat

Product Approval Accepts:

Florida Licensed Professional Engineer or Architect FL14911 R7 Equiv Equivalency Of Standards.pdf

Sections from the Code

Product Approval Method

Method 1 Option D

Date Submitted Date Validated Date Pending FBC Approval

04/02/2015 04/13/2015 04/16/2015

06/23/2015 Date Approved

FL#	Model, Number or Name	Description		
14911.21	u. Series 70 Model 2127	Extruded Vinyl Single Hung Window - Flange		
Limits of Use Approved for use in I Approved for use out Impact Resistant: No Design Pressure: N/A Other: See INST 1491	HVHZ: Yes side HVHZ: Yes	Installation Instructions FL14911 R7 II Inst 14911.21.pdf Verified By: Lyndon F. Schmidt, P.E. 43409 Created by Independent Third Party: Yes Evaluation Reports		
14911.22	v. Series 70 Model 2127	Extruded Vinyl Single Hung Window - Nailing Fin		
Limits of Use Approved for use in I Approved for use out Impact Resistant: Ye Design Pressure: N/A Other: See INST 1491: additional use limitation product particulars.	side HVHZ: Yes	Installation Instructions FL14911 R7 II Inst 14911.22.pdf Verified By: Lyndon F. Schmidt, P.E. 43409 Created by Independent Third Party: Yes Evaluation Reports FL14911 R7 AE Eval 14911.22.pdf Created by Independent Third Party: Yes		
14911.23	w. Series 70 Model 2127	Extruded Vinyl Single Hung Window - Flange		
Limits of Use Approved for use in F Approved for use out Impact Resistant: Yes Design Pressure: N/A Other: See INST 14911 additional use limitations product particulars.	side HVHZ: Yes	Installation Instructions FL14911 R7 II Inst 14911.23.pdf Verified By: Lyndon F. Schmidt, P.E. 43409 Created by Independent Third Party: Yes Evaluation Reports FL14911 R7 AE Eval 14911.23.pdf Created by Independent Third Party: Yes		
14911.24	x. S 2900/4900 - M 2901/4901	Single Hung Extruded Vinyl Window with Nailing Fin		
Limits of Use Approved for use in H Approved for use out: Impact Resistant: Yes Design Pressure: N/A Other: See INST 14911 additional use limitations product particulars.	side HVHZ: Yes	Installation Instructions F114911 R7 II Inst 14911.24.pdf Verified By: Lyndon F. Schmidt, P.E. 43409 Created by Independent Third Party: Yes Evaluation Reports F114911 R7 AE Eval 14911.24.pdf Created by Independent Third Party: Yes		
4911.25	y. S 2900/4900 - M 2901/4901	Single Hung Extruded Vinyl Window with Nailing Fin		
imits of Use Approved for use in H Approved for use outs Impact Resistant: Yes Design Pressure: N/A Other: See INST 14911	VHZ: Yes ide HVHZ: Yes .25 for Design Pressure Ratings, any , installation instructions and	Installation Instructions FL14911 R7 II Inst 14911.25.pdf Verified By: Lyndon F. Schmidt, P.E. 43409 Created by Independent Third Party: Yes Evaluation Reports FL14911 R7 AE Eval 14911.25.pdf Created by Independent Third Party: Yes		

Go to Page



0 0 Page 2 / 2 0 0





R W Building Consultants, Inc.

Consulting and Engineering Services for the Building Industry P.O. Box 230 Valrico, FL 33595 Phone 813.659.9197

Florida Board of Professional Engineers Certificate of Authorization No. 9813

Product Evaluation Report

Report No.:

FL-14911.23

Date:

March 4, 2014

Product Category	Sub Category	Manufacturer	Product Name
		Silverline Building Products Corporation	Series 70 - Model 2127
Window Single Hung	1 Silverline Dr. North Brunswick, NJ 08902	Extruded Vinyl Single Hung Window with Flange	
		Phone 732.435.1000	"Impact"

Scope:

This is a Product Evaluation report issued by R W Building Consultants, Inc. and Lyndon F. Schmidt, P.E. (System ID # 1998) for SilverLine Building Products Corporation based on Rule Chapter No. 61G20-3, Method 1d of the State of Florida Product Approval, Department of Business & Professional Regulation.

RW Building Consultants and Lyndon F. Schmidt, P.E. do not have nor will acquire financial interest in the company manufacturing or distributing the product or in any other entity involved in the approval process of the product named herein.

Testing Laboratory

Signed by

Limitations:

- 1. This product has been evaluated and is in compliance with the 2010 Florida Building Code (FBC) structural requirements including the "High Velocity Hurricane Zone" (HVHZ).
- Product anchors shall be as listed and spaced as shown on details. Anchor embedment to base material shall be beyond wall dressing or stucco.
- 3. When used in the "HVHZ" this product complies with Section 1626 of the Florida Building Code and does not require an impact resistant covering.
- 4. When used in areas outside of the "HVHZ" requiring wind borne debris protection this product complies with Section 1609.1.2 of the 2010 FBC and does not require an impact resistant covering. This product meets missile level "D" and includes Wind Zone 4 as defined in ASTM E1996.
- 5. For 2x stud framing construction, anchoring of these units shall be the same as that shown for 2x buck masonry construction.
- Site conditions that deviate from the details of drawing FL-14911.23 require further engineering analysis by a licensed engineer or registered architect.
- 7. This product meets the water infiltration requirements for "HVHZ".
- 8. See drawing FL-14911.23 for size and design pressure limitations.

Test Standard

Supporting Documents:

1. Test Report No.

	. Tost report ivo.	TOST CHARACTER	Looking Edgordiors	Signeday
	NCTL 110-16326-1	TAS 201, 202 and 203-94	NCTL	Robert H. Zeiders, P.E.
	NCTL 110-16327-1	TAS 201, 202 and 203-94	NCTL	Robert H. Zeiders, P.E.
*	Materials	PVC Extrusions		
	ETC 97-264-40910	ASTM D635-96, D1929-96, D2843-93	ETC, Laboratories	J. L. Doldan, P.E.
		D638-96 and G26-95		
2	. Dade-County NOA	Materials Testing		
	NOA 12-1231.10	Saflex® PVB Interlayer (Eastman Chemical C	company)	
3	. Drawing No.	Prepared by		Signed & Sealed by
	No. FL-14911.23	RW Building Consultants, Inc. (CA #9813)		Lyndon F. Schmidt, P.E.
4	. Calculations	Prepared by		Signed & Sealed by
	Anchoring	RW Building Consultants, Inc. (CA #9813)		Lyndon F. Schmidt, P.E.
	ASTM E1300 Glass Load	Lyndon F. Schmidt, P.E.		150

Quality Assurance

Certificate of Participation issued by Window & Door Manufacturers Association, certifying that SilverLine Building Products Corporation is manufacturing products within a quality assurance program that complies with ISO/IEC 17020 and Guide 53.

Lyndon F. Schmidt, P.E. FL PE No. 43409 3/5/2014

PF 1627

Sheet 1 of 1



SERIES 70 - MODEL 2127IMPACTFL EXTRUDED VINYL SINGLE HUNG WINDOW W/ FLANGE "IMPACT"

GENERAL NOTES

- This product has been evaluated and is in compliance with the 5th Edition (2014) Florida Building Code [FBC] structural requirements including the "High Velocity Hurricane Zone" (HVHZ).
- Product anchors shall be as listed and spaced as shown on details. Anchor embedment to base material shall be beyond wall dressing or stucco.
- When used in the "HVHZ" this product complies with Section 1626 of the Florida Building Code and does not require an impact resistant covering.

 When used in areas outside of the "HVHZ" requiring wind bome debris protection this product complies with Section 1609.1.2 of the FBC and does not require an impact resistant covering. This product meets
- For 2x stud framing construction, anchoring of these units shall be the same as that shown for ∞ buck masonry construction.

missile level "D" and includes Wind Zone 4 as defined in ASTM E1996 and FBC Section 1609.1.2.2.

- Site conditions that deviate from the details of this drawing require further engineering analysis by a licensed engineer or registered architect.
- This product meets water infiltration requirements for "HVHZ"

	TABLE OF CONTENTS
HEET#	DESCRIPTION
-	Typical elevation, design pressures & general notes
2	Horizontal & vertical cross sections
ω	Horizontal & vertical cross sections
4	Buck and frame anchoring
Ċī	Bill of materials, glazing details & components

53.25" x 74.25"

52.0" x 73.0"

47.625" x 33.50"

9

+55.0

FLANGE DIMENSION

OVERALL FRAME DIMENSION

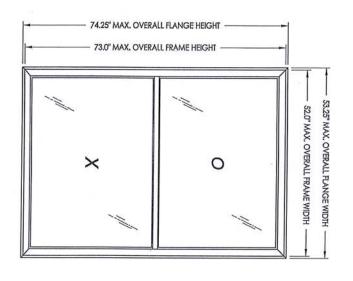
D.L.O. DIMENSION

> GLASS TYPE

> > DESIGN PRESSURE (PSF)

POSITIVE

-60.0



ľ	-									REVISION	S		PRESSURES & GENERAL NOTES
10	23	"/	100	50	W	NO.	D	ATE				BY	TYPICAL ELEVATION, DESIGN PRESSURES & GENERAL NOTES
유 5	1.	12	ㅊ	S	-	1	9/	16/	13	REVISE DRWG. NO.		JK	TYPICAL ELEVATION DESIGN
유	-	-		7	12	2	3/	24/	15	UPDATE TO 5TH ED.	(2014) FBC	LFS	PART OR ASSEMBLY:
1	40			Z	1	_	-					-	
1	- 5	135	3		9	_	-	_	_			-	SINGLE HUNG WINDOW
14	7 5	l og		10	1"	-	\vdash	_	_			-	
白	J 8	충	क	¥	I#		-		_	-		_	111000011
रु	5	Ω	9	82	5				$\overline{}$				PRODUCT:

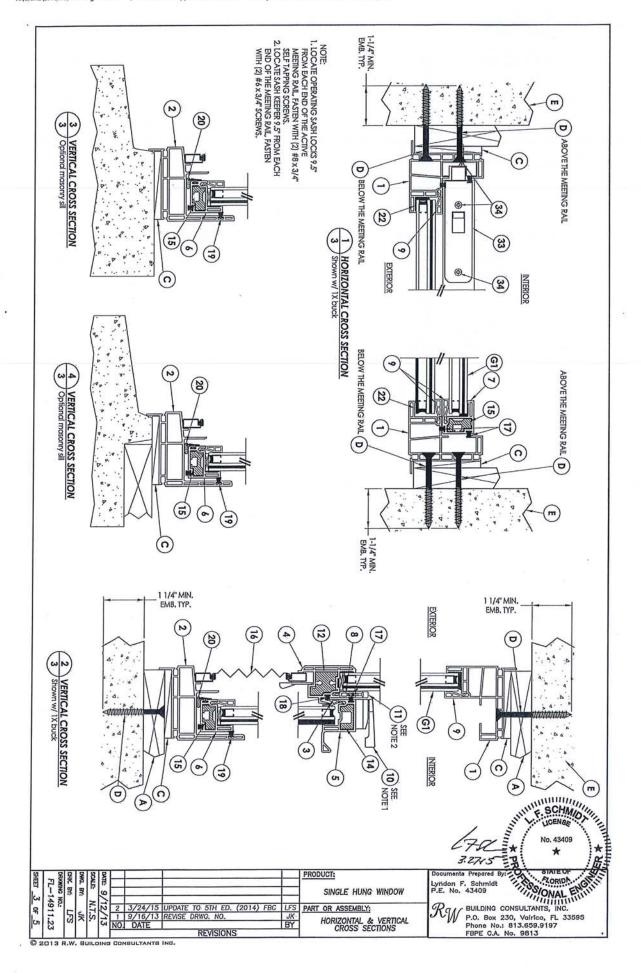
Lyndon F. Schmidt
P.E. No. 43409

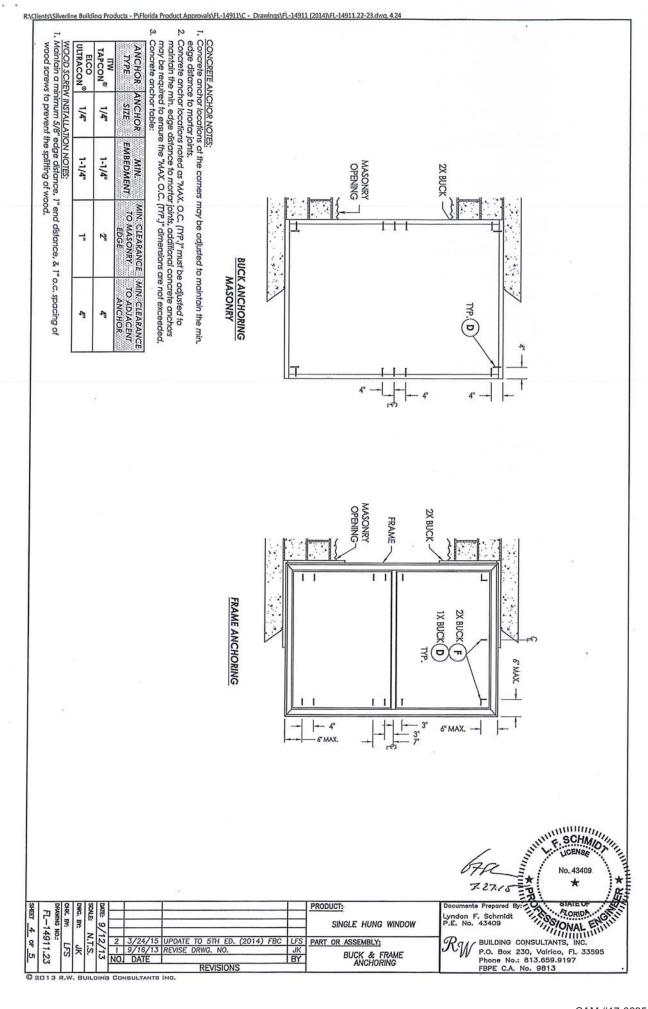
BUILDING CONSULTANTS, INC.
P.O. Box 230, Volrico, FL 33595
Phone No.: 813,659,9197
FBPE C.A. No. 9813

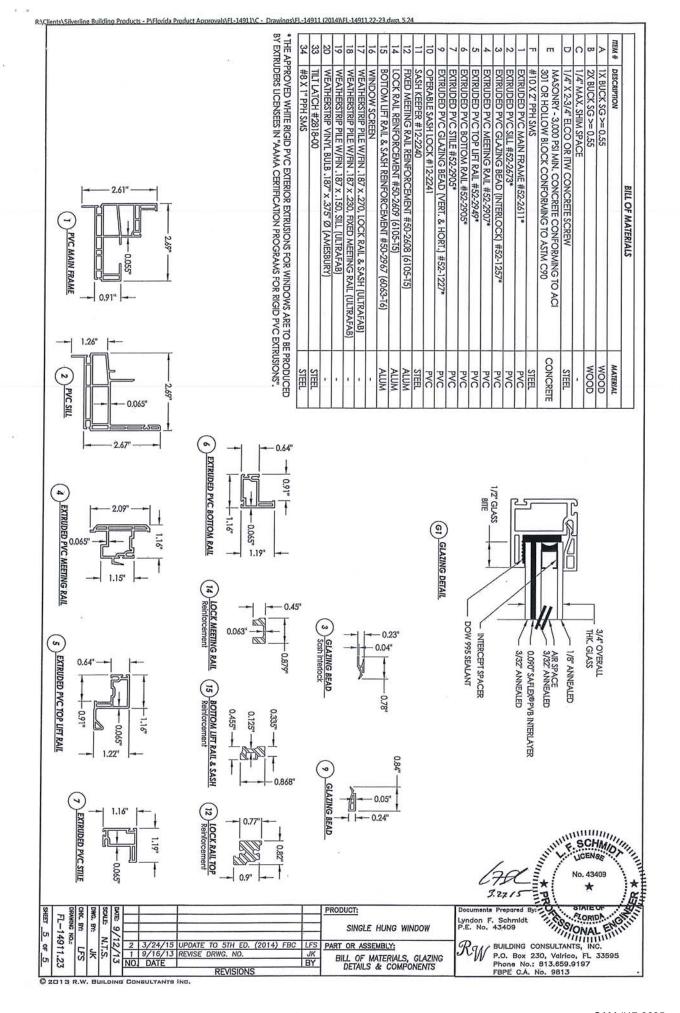
3.27.15

No. 43409

O 2013 R.W. BUILDING CONSULTANTS INC.









BCIS Home | Log In | User Registration | Hot Topks | Submit Surcharge | Stats & Facts | Publications | FBC Staff | BCIS Ste Map | Links | Search |



Product Approval

Product Approval Menu > Product or Application Search > Application List > Application Detail

FL14911-R7 Application Type Revision 2014 Code Version Application Status Approved

Comments Archived

Product Manufacturer Address/Phone/Email

Silverline Building Products Corp. One Silverline Drive North Brunswick, NJ 08902 (800) 234-4228 Ext 4644 Jonberrian@slbp.com

Authorized Signature

Vivian Wright rickw@rwbldgconsultants.com

Technical Representative Address/Phone/Email

Jon Berrian One Silverline Drive North Brunswick, NJ 08902 (732) 435-1000 jonberrian@slbp.com

Quality Assurance Representative Address/Phone/Email

Subcategory

Windows Single Hung

El

Compliance Method

Evaluation Report from a Florida Registered Architect or a Licensed Florida Professional Engineer

El Evaluation Report - Hardcopy Received

Florida Engineer or Architect Name who developed the Evaluation Report

Florida License

Quality Assurance Entity

Quality Assurance Contract Expiration Date

Validated By

Lyndon F. Schmidt, P.E.

PE-43409

Window and Door Manufacturers Association-QA

08/03/2021 Ryan J. King, P.E.

1/3 Validation Checklist - Hardcopy Received

Certificate of Independence

FL14911 R7 COI Certificate Of Independence (2).pdf

Referenced Standard and Year (of Standard)

<u>Year</u> 2008 Standard AAMA/WDMA/CSA/101/I.S.2/A440 AAMA/WDMA/CSA/101/I.S.2/A440 ASTM D1929 1996 **ASTM D2843** 1993 ASTM D635 1996 1996 ASTM D638 **ASTM E1886** 2005 **ASTM E1996** 2009 ASTM G26 1995 1994 TAS 201, 202 and 203

Equivalence of Product Standards Certified By

Florida Licensed Professional Engineer or Architect FL14911 R7 Equiv Equivalency Of Standards.pdf

Sections from the Code

Product Approval Method

Method 1 Option D

04/02/2015 Date Submitted Date Validated 04/13/2015 04/16/2015 Date Pending FBC Approval 06/23/2015 Date Approved

PPRO Du Bunk neerin onstruction Suite #305

Summary of Products

Go to Page			0 0 Page 1 / 2 0 0
FL#	Model, Number or Name	Description	
14911.1	a. S 2900/4900 - M 2901/4901	Single Hung Extruded Vinyl Window with Nailing Fin	

Limits of Use Approved for use in HVHZ: No Approved for use outside HVHZ: Yes Impact Resistant: No Design Pressure: N/A Other: See INST 14911.1 for Design Pressure Ratings, any additional unstallation instructions and product particulars.	Installation Instructions FL14911 R7 II Inst 14911.1.pdf Verified By: Lyndon F. Schmidt, RE. 43409 Created by Independent Third Party: Yes Evaluation Reports FL14911 R7 AE Eval 14911.1.pdf Created by Independent Third Party: Yes
14911.2 b. S 2900/4900 - M 2901/4901	"Oriel" Extruded Vinyl Single Hung Window with Nailing Fin
Limits of Use Approved for use in HVHZ: No Approved for use outside HVHZ: Yes Impact Resistant: No Design Pressure: N/A Other: See INST 14911.2 for Design Pressure Ratings, any additional u Installation instructions and product particulars.	Installation Instructions FL14911 R7. II. Inst 14911.2.pdf Verified By: Lyndon F. Schmidt, P.E. 43409 Created by Independent Third Party: Yes Evaluation Reports FL14911 R7. AE Eval 14911.2.pdf Created by Independent Third Party: Yes
14911.3 c. Series 2900/4900 Models 2901 Stopper"	1/4901 "Weather Single Hung Extruded Vinyl Window with Nailing Fin
Limits of Use Approved for use in HVHZ: No Approved for use outside HVHZ: Yes Impact Resistant: Yes Design Pressure: N/A Other: See INST 14911.3 for Design Pressure Ratings, any additional u installation instructions and product particulars. (Note - See 14911.24 fo HVHZ Impact Product)	Installation Instructions F1.14911 R7 II Inst 14911,3.pdf Verified By: Lyndon F. Schmidt, P.E. 43409 Created by Independent Third Party: Yes Evaluation Reports F1.14911 R7 AE Eval 14911.3.pdf Created by Independent Third Party: Yes
14911.4 d. S 2900/4900 - M 2902/4902	Twin - Single Hung Continuous Head and Sill Extruded Vinyl Window with Nailing Fin
Limits of Use Approved for use in HVHZ: No Approved for use outside HVHZ: Yes Impact Resistant: No Design Pressure: N/A Other: See INST 14911.4 for Design Pressure Ratings, any additional usinstallation instructions and product particulars.	Installation Instructions F1.14911 R7 II Inst 14911.4.pdf Verified By: Lyndon F. Schmidt, P.E. 43409 Created by Independent Third Party: Yes Evaluation Reports F1.14911 R7 AE Eval 14911.4.pdf Created by Independent Third Party: Yes
14911.5 e. S 2900/4900 - M 2903/4903	Triple - Single Hung Continuous Head and Sill Extruded Vinyl Window with Nailing Fin
Limits of Use Approved for use in HVHZ: No Approved for use outside HVHZ: Yes Impact Resistant: No Design Pressure: N/A Other: See INST 14911.5 for Design Pressure Ratings, any additional us installation instructions and product particulars.	Installation Instructions FIL4911 R7 II Inst 14911.5.pdf Verlifed By: Lyndon F. Schmidt, P.E. 43409 Created by Independent Third Party: Yes Evaluation Reports FIL4911 R7 AE Eval 14911.5.pdf Created by Independent Third Party: Yes
14911.6 f. S 2900/4900 - M 2901/4901	Single Hung Extruded Vinyl Window-Flange with Strap Anchor on Sill
Limits of Use Approved for use in HVHZ: No Approved for use outside HVHZ: Yes Impact Resistant: No Design Pressure: N/A Other: See INST 14911.6 for Design Pressure Ratings, any additional us Installation Instructions and product particulars.	Installation Instructions FL14911 R7 II Inst 14911.6.pdf Verified By: Lyndon F. Schmidt, P.E. 43409 Created by Independent Third Party: Yes Evaluation Reports FL14911 R7 AE Eval 14911.6.pdf Created by Independent Third Party: Yes
14911.7 g. S 2900/4900 - M 2902/4902	Twin - Single Hung Continuous Head and Sill Extruded Vinyl Window-Flange with Strap Anchor on Sill
Limits of Use Approved for use in HVHZ: No Approved for use outside HVHZ: Yes Impact Resistant: No Design Pressure: N/A Other: This Product is No Longer Offered by Silverline Building Products, 14911.7 - 2010 FBC version for Historical Documents regarding this Appro	Installation Instructions F1.14911 R7 II INST 14911.7.pdf Verlified By: Lyndon F. Schmidt, RE. 43409 Created by Independent Third Party: Yes Evaluation (See oval) Corporation (See Oval) Created by Independent Third Party: Yes
14911.8 h. S 2900/4900 - M 2903/4903	Triple - Single Hung Continuous Head and Sill Extruded Vinyl Window-Flange with Strap Anchor on Sill
Limits of Use Approved for use in HVHZ: No Approved for use outside HVHZ: Yes Impact Resistant: No Design Pressure: N/A Other: This Product is No Longer Offered by Silverline Building Products, 14911.8 - 2010 FBC Version for Historical Documents regarding this Appro	Installation Instructions FI.14911 R7 II INST 14911.8.pdf Verified By: Lyndon F. Schmidt, RE. 43409 Created by Independent Third Party: Yes Evaluation Reports Corporation (See PI.14911 R7 AE EVAL 14911.8.pdf Created by Independent Third Party: Yes
14911.9 I. Series 2900/4900 Models 2901/4 Stopper"	9901 "Weather Extruded Vinyl Single Hung Window
Limits of Use Approved for use in HVHZ: No Approved for use outside HVHZ: Yes Impact Resistant: Yes Design Pressure: N/A Other: See INST 14911.9 for Design Pressure Ratings, any additional use Installation instructions and product particulars. (Note - See 14911.25 for HVHZ Impact Product)	Installation Instructions FL14911 R7 II Inst 14911.9.pdf Verified By: Lyndon F. Schmidt, RE. 43409 Created by Independent Third Party: Yes Evaluation Reports FL14911 R7 AE Eval 14911.9.pdf Created by Independent Third Party: Yes
14911.10 j. Series 2000 / Model 2001	Extruded Vinyl Single Hung Window
Approved for use in HVHZ: No Approved for use in HVHZ: Yes Impact Resistant: No Design Pressure: N/A Other: See INST 14911.10 for Design Pressure Ratings, any additional usinstallation instructions and product particulars.	Installation Instructions FL14911 R7 II Inst 14911.10.pdf Verified By: Lyndon F. Schmidt, P.E. 43409 Created by Independent Third Party: Yes Evaluation Reports
k. Series 2000 / Model 2002	Extruded Vinyl Twin Single Hung Window (Continuous Head and Sill with Integral Mullion)
Limits of Use Approved for use in HVHZ: No Approved for use outside HVHZ: Yes Impact Resistant: No Design Pressure: N/A Other: See INST 14911.11 for Design Pressure Ratings, any additional use installation instructions and product particulars.	Installation Instructions FL14911 R7 II Inst 14911.11.pdf Verified By: Lyndon F. Schmidt, P.E. 43409 Created by Independent Third Party: Yes Evaluation Reports

14911.12	I. Series 2000 / Model 2003	Extruded Vinyl Triple Single Hung Window (Continuous Head and Sill with Integral Mullion)
Limits of Use Approved for use in HVHZ: No Approved for use outside HVHZ Impact Resistant: No Design Pressure: N/A Other: See INST 14911.12 for De installation instructions and produc	sign Pressure Ratings, any additional use limitations,	Installation Instructions F1.14911 R7 II Inst 14911.12.pdf Verified By: Lyndon F, Schmidt, P.E. 43409 Created by Independent Third Party: Yes Evaluation Reports F1.14911 R7 AE Eval 14911.12.pdf Created by Independent Third Party: Yes
14911.13	m. Series 2100 / Model 2111	Extruded Vinyl Single Hung Window - Flange
Limits of Use Approved for use in HVHZ: No Approved for use outside HVHZ Impact Resistant: No Design Pressure: N/A Other: See INST 14911.13 for Des installation instructions and product	ign Pressure Ratings, any additional use limitations,	Installation Instructions FI.14911 R7 II Inst 14911.13.pdf Verified By: Lyndon F. Schmidt, P.E. 43409 Created by Independent Third Party: Yes Evaluation Reports FI.14911 R7 AE Eval 14911.13.pdf Created by Independent Third Party: Yes
14911.14	n. Series 2200/2300 - Model 2201/2301	Extruded Vinyl Single Hung Window - Nailing Fin
Limits of Use Approved for use in HVHZ: No Approved for use outside HVHZ Impact Resistant: No Design Pressure: N/A Other: See INST 14911.14 for Des Installation instructions and product	ign Pressure Ratings, any additional use limitations,	Installation Instructions FL14911 R7 II Inst 14911.14.pdf Verified By: Lyndon F. Schmidt, P.E. 43409 Created by Independent Third Party: Yes Evaluation Reports FL14911 R7 AE Eval 14911.14.pdf Created by Independent Third Party: Yes
14911.15 .	o. Series 2200/2300 - Model 2202/2302	Extruded Vinyl Twin Single Hung Window - Nailing Fin (Continuous Head and Sill with Integral Mullion)
Limits of Use Approved for use in HVHZ: No Approved for use outside HVHZ: Impact Resistant: No Design Pressure: IVA Other: See INST 14911.15 for Des nstallation instructions and product	gn Pressure Ratings, any additional use limitations,	Installation Instructions F1.14911 R7 II Inst 14911.15.pdf Verified By: Lyndon F. Schmidt, R.E. 43409 Created by Independent Third Party: Yes Evaluation Reports F1.14911 R7 AE Eval 14911.15.pdf Created by Independent Third Party: Yes
4911.16	p. Series 2200/2300 - Model 2203/2303	Extruded Vinyl Triple Single Hung Window - Nailing Fin (Continuous Head and Sill with Integra Mullion)
.imits of Use Approved for use in HVHZ: No Approved for use outside HVHZ: Impact Resistant: No Design Pressure: N/A Other: See INST 14911.16 for Desi nstallation instructions and product	gn Pressure Ratings, any additional use limitations,	Installation Instructions F114911 R7 II Inst 14911.16.pdf Verified By: Lyndon F. Schmidt, P.E. 43409 Created by Independent Third Party: Yes Evaluation Reports F114911 R7 AF Eval 14911.16.pdf Created by Independent Third Party: Yes
4911.17	q. Series 2907 Model 2907	Single Hung Extruded Vinyl Window with Nailing Fin
imits of Use Approved for use in HVHZ: No Approved for use outside HVHZ: Impact Resistant: No Design Pressure: N/A Dther: See INST 14911.17 for Desis Istallation instructions and product	n Pressure Ratings, any additional use limitations,	Installation Instructions F114911 R7 II Inst 14911.17.pdf Verified By: Lyndon F. Schmidt, R.E. 43409 Created by Independent Third Party: Yes Evaluation Reports F114911 R7 AE Eval 14911.17.pdf Created by Independent Third Party: Yes
4911.18	r. Series 2907 Model 2907TW	Twin - Continuous Head & Sill Single Hung Extruded Vinyl Window with Nailing Fin
imits of Use http://www.nee.in HVHZ: No http://www.nee.in HVHZ: http://www.nee	Yes In Pressure Ratings, any additional use limitations,	Installation Instructions F114911 R7 II Inst 14911.18.pdf Verified By: Lyndon F. Schmidt, P.E. 43409 Created by Independent Third Party: Yes Evaluation Reports F114911 R7 AE Eval 14911.18.pdf Created by Independent Third Party: Yes
1911.19	s, Series 2907 Model 2907TR	Triple - Continuous Head & Sill Single Hung Extruded Vinyl Window with Nailing Fin
mits of Use pproved for use in HVHZ: No pproved for use outside HVHZ: ' mpact Resistant: No pesian Pressure: N/A	/es n Pressure Ratings, any additional use limitations,	Installation Instructions F1.1911 R7 II Inst 14911.19.pdf Verified By: Lyndon F. Schmidt, P.E. 43409 Created by Independent Third Party: Yes Evaluation Reports F1.1911 R7 AE Eval 14911.19.pdf Created by Independent Third Party: Yes
911.20	t. Series 70 Model 2127	Extruded Vinyl Single Hung Window - Nailing Fin
mits of Use pproved for use in HVHZ: Yes pproved for use outside HVHZ: Y npact Resistant: No esign Pressure: N/A	es n Pressure Ratings, any additional use limitations,	Installation Instructions FL14911 R7 II Inst 14911.20.pdf Verified By: Lyndon F. Schmidt, P.E. 43409 Created by Independent Third Party: Yes Evaluation Reports FL14911 R7 AE Eval 14911.20.pdf Created by Independent Third Party: Yes

Back Next

Contact Us :: 2601 Blair Stone Road, Tallahassee FL 32399 Phone: 650-487-1824

The State of Florida is an AA/EEO employer, Copyright 2007-2013 State of Florida. :: Privacy. Statement :: Accessibility Statement :: Refund Statement

Under Fbrida Iaw, email addresses are public records. If you do not want your e-mail address released in response to a public-records request, do not send electronic mail to this entity. Instead, contact the office by phone or by traditional mail. If you have any questions, please contact 830.487.1395. *Pursuant to Section 455.275(1), Fordida Statutes, effective October 1, 2012, Icensees Econsed under Chapter 455, F.S., must provide the Department with an email address if they have one. The emails provided may be used for official communication with the Icensee. However email address are public record, If you do not wish to supply a personal address, please provide the Department with an email address which can be made available to the public. To determine if you are a Econsee under Chapter 455, F.S., please Eck! Agric.

Florida Licensed Professional Engineer or Architect FL14911 R7 Equiv Equivalency Of Standards.pdf

Sections from the Code

Product Approval Method	Method 1 Option	
Date Submitted	04/02/2015	
Date Validated	04/13/2015	
Date Pending FBC Approval	04/16/2015	
Date Approved	06/23/2015	

Date Pending FBC Appro Date Approved	oval 04/16/2 06/23/2			
Summary of Products Go to Page		® ® Page 2 / 2 ® ©		
FL#	Model, Number or Name	Description		
14911.21	u. Series 70 Model 2127	Extruded Vinyl Single Hung Window - Flange		
	side HVHZ: Yes	Installation Instructions FL14911 R7 II Inst 14911.21.pdf Verified By: Lyndon F. Schmidt, P.E. 43409 Created by Independent Third Party: Yes Evaluation Reports FL14911 R7 AE Eval 14911.21.pdf Created by Independent Third Party: Yes		
14911.22	v. Series 70 Model 2127	Extruded Vinyl Single Hung Window - Nailing Fin		
	side HVHZ: Yes	Installation Instructions FL14911 R7 II Inst 14911.22.pdf Verified By: Lyndon F. Schmidt, P.E. 43409 Created by Independent Third Party: Yes Evaluation Reports FL14911 R7 AE Eval 14911.22.pdf Created by Independent Third Party: Yes		
14911.23	w. Series 70 Model 2127	Extruded Vinyl Single Hung Window - Flange		
	side HVHZ: Yes	Installation Instructions FL14911 R7 II Inst 14911.23.pdf Verified By: Lyndon F. Schmidt, P.E. 43409 Created by Independent Third Party: Yes Evaluation Reports FL14911 R7 AE Eval 14911.23.pdf Created by Independent Third Party: Yes		
14911.24	x. S 2900/4900 - M 2901/4901	Single Hung Extruded Vinyl Window with Nailing Fin		
Limits of Use Approved for use in H' Approved for use outs Impact Resistant: Yes Design Pressure: N/A Other: See INST 14911.	VHZ: Yes	Installation Instructions FL14911 R7 II Inst 14911.24.pdf Verified By: Lyndon F. Schmidt, P.E. 43409 Created by Independent Third Party: Yes Evaluation Reports FL14911 R7 AE Eval 14911.24.pdf Created by Independent Third Party: Yes		
14911.25	y. S 2900/4900 - M 2901/4901	Single Hung Extruded Vinyl Window with Nailing Fin		
	/HZ: Yes de HVHZ: Yes	Installation Instructions FL14911 R7 II Inst 14911.25.pdf Verified By: Lyndon F. Schmidt, P.E. 43409 Created by Independent Third Party: Yes Evaluation Reports FL14911 R7 AE Eval 14911.25.pdf Created by Independent Third Party: Yes		

Go to Page

0 0 Page 2/2 0 0



R W Building Consultants, Inc.

Consulting and Engineering Services for the Building Industry P.O. Box 230 Valrico, FL 33595 Phone 813.659,9197

Florida Board of Professional Engineers Certificate of Authorization No. 9813

Product Evaluation Report

Report No.:

FL-14911.22

Date:

March 4, 2014

Product Category	Sub Category	Manufacturer	Product Name	
		Silverline Building Products Corporation	Series 70 - Model 2127	
Window	Single Hung	1 Silverline Dr. North Brunswick, NJ 08902	Extruded Vinyl Single Hung Window with Nailing Fin	
The state of the s		Phone 732.435.1000	"Impact"	

Scope:

This is a Product Evaluation report issued by R W Building Consultants, Inc. and Lyndon F. Schmidt, P.E. (System ID # 1998) for SilverLine Building Products Corporation based on Rule Chapter No. 61G20-3, Method 1d of the State of Florida Product Approval, Department of Business & Professional Regulation.

RW Building Consultants and Lyndon F. Schmidt, P.E. do not have nor will acquire financial interest in the company manufacturing or distributing the product or in any other entity involved in the approval process of the product named herein.

Limitations:

- 1. This product has been evaluated and is in compliance with the 2010 Florida Building Code (FBC) structural requirements including the "High Velocity Hurricane Zone" (HVHZ).
- Product anchors shall be as listed and spaced as shown on details. Anchor embedment to base material shall be beyond wall dressing or stucco.
- When used in the "HVHZ" this product complies with Section 1626 of the Florida Building Code and does not require an impact resistant covering.
- 4. When used in areas outside of the "HVHZ" requiring wind borne debris protection this product complies with Section 1609.1.2 of the 2010 FBC and does not require an impact resistant covering. This product meets missile level "D" and includes Wind Zone 4 as defined in ASTM E1996.

Tanking I shoustows

- Site conditions that deviate from the details of drawing FL-14911.22 require further engineering analysis by a licensed engineer or registered architect.
- 6. This product meets the water infiltration requirements for "HVHZ".
- 7. See drawing FL-14911.22 for size and design pressure limitations.

Toot Standard

Supporting Documents:

- 1	. Test Report No.	1est Standard	Testing Laboratory	Signed by
	NCTL 110-16326-1	TAS 201, 202 and 203-94	NCTL	Robert H. Zeiders, P.E.
	NCTL 110-16327-1	TAS 201, 202 and 203-94	NCTL	Robert H. Zeiders, P.E.
	Materials ETC 97-264-40910	PVC Extrusions ASTM D635-96, D1929-96, D2843-93 D638-96 and G26-95	ETC, Laboratories	J. L. Doldan, P.E.
2	. Dade-County NOA	Materials Testing		
	NOA 12-1231.10	Saflex® PVB Interlayer (Eastman Chemical Co	mpany)	
3.	Drawing No.	Prepared by		Signed & Sealed by
	No. FL-14911.22	RW Building Consultants, Inc. (CA #9813)		Lyndon F. Schmidt, P.E.
4.	Calculations	Prepared by		Signed & Sealed by
	Anchoring	RW Building Consultants, Inc. (CA #9813)		Lyndon F. Schmidt, P.E.
	ASTM E1300 Glass Load	Lyndon F. Schmidt, P.E.	*	- 72


5. Quality Assurance


Certificate of Participation issued by Window & Door Manufacturers Association, certifying that SilverLine Building Products Corporation is manufacturing products within a quality assurance program that complies with ISO/IEC 17020 and Guide 53.

Lyndon F. Schmidt, P.E. FL PE No. 43409 3/5/2014

PF 1627

Sheet 1 of 1





55.25" MAX. OVERALL FLANGE WIDTH 52.0" MAX. OVERALL FRAME WIDTH

0

73.0" MAX. OVERALL FRAME HEIGHT 76.25" MAX, OVERALL FLANGE HEIGHT

EXTRUDED VINYL SINGLE HUNG WINDOW SERIES 70 - MODEL 2127IMPACTFIN W/ NAILING FIN WINDOWS . DOORS

ilver Line byAndersen

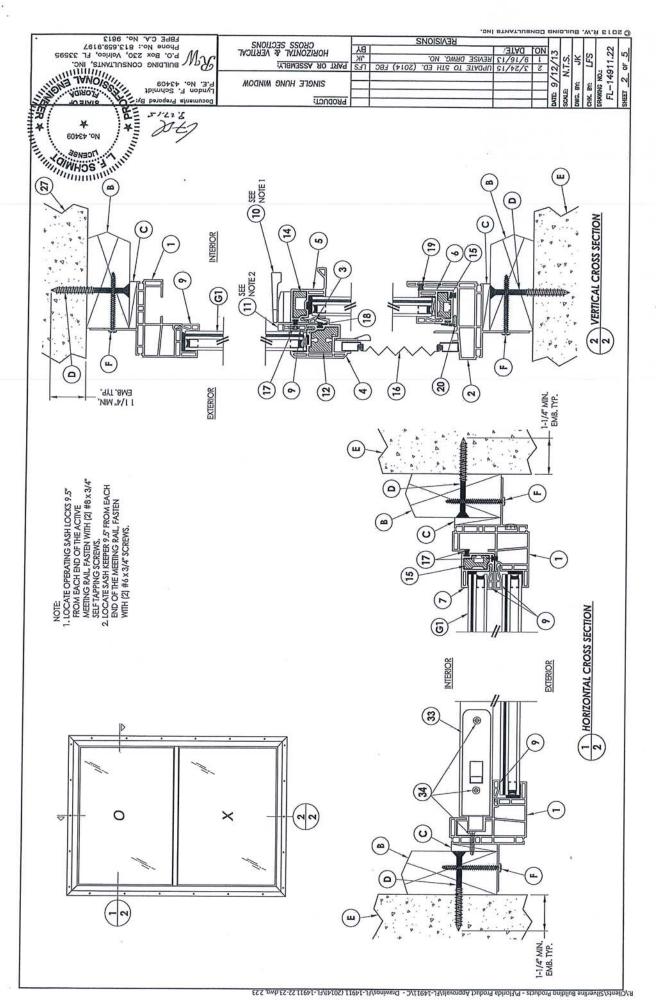
GENERAL NOTES

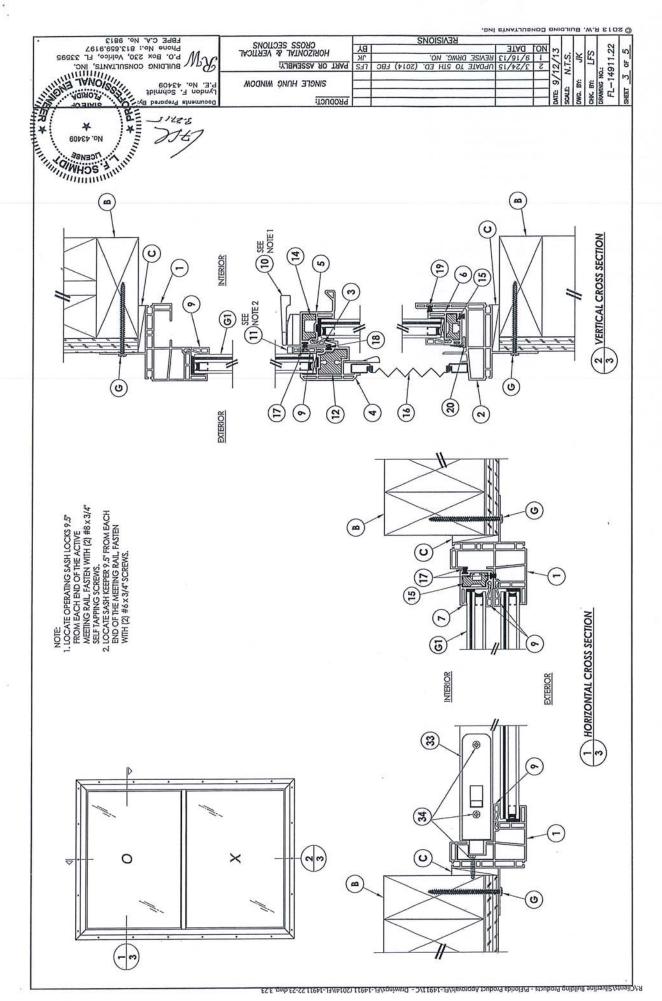
"IMPACT"

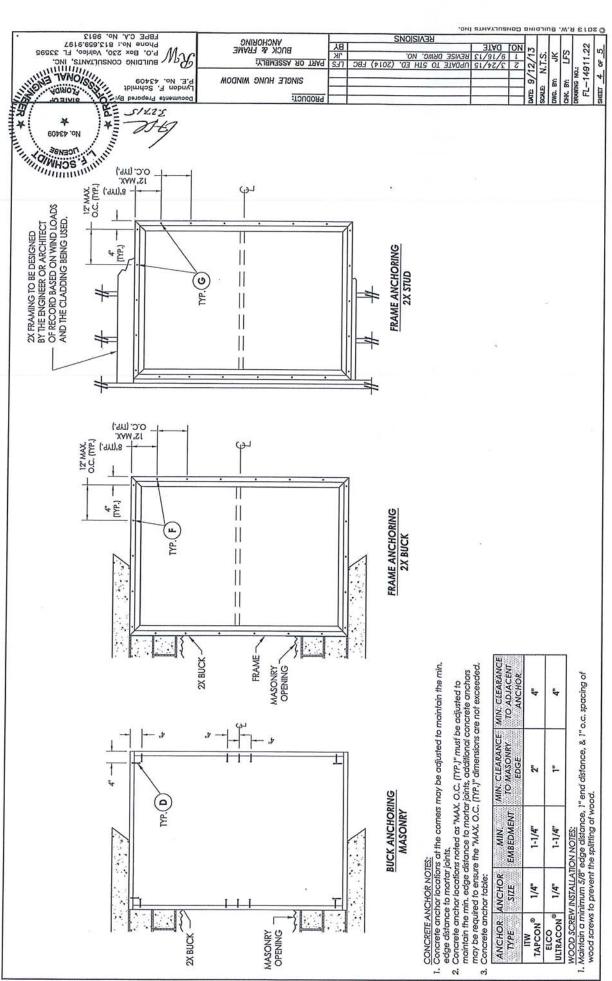
- This product has been evaluated and is in compliance with the 5th Edition (2014) Florida Building Code (FBC) structural requirements including the "High Velocity Huricane Zone" (HVHZ).
- Product anchors shall be as listed and spaced as shown on defails. Anchor embedment to base material shall be beyond wall dressing or stucco. d
- When used in the "HVHZ" this product compiles with Section 1626 of the Florida Building Code and does not require an impact resistant covering. က်
- When used in areas outside of the "HVH2" requiring wind bome debris protection this product complies with Section 1609.1.2 of the FBC and does not require an impact resistant covering. This product meets missile level "D" and includes Wind Zone 4 as defined in ASTM E1996 and FBC Section 1609.1.2.2.
- Site conditions that deviate from the details of this drawing require further engineering analysis by a licensed engineer or registered architect 5
- This product meets water infiltration requirements for "HVHZ". %

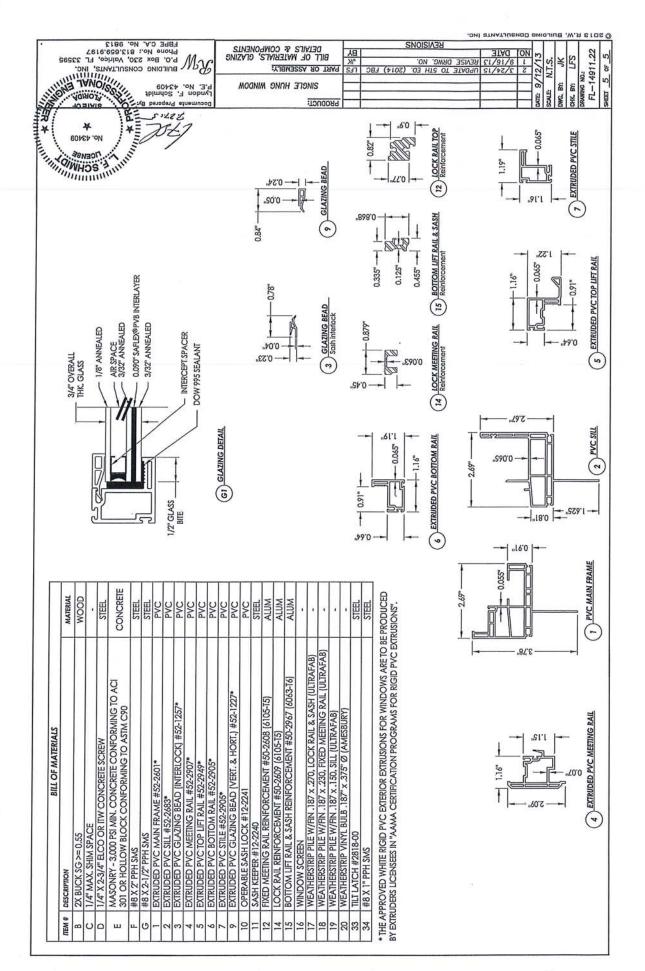
	TABLE OF CONTENTS
SHEET #	DESCRIPTION
-	Typical elevation, design pressures & general notes
2	Horizontal & vertical cross sections
8	Horizontal & vertical cross sections
4	Buck & frame anchoing
2	Bill of materials, glazing detaisl & components

-60.0	+55.0	5	47.625" x 33.5"	52.0" x 73.0"	55.25" x 76.25"
POSITIVE NEGATIVE	POSITIVE	7.6	DIMENSION	DIMENSION	-DIMENSION
GLASS DESIGN PRESSURE (PSF)		GLASS	FRAME D.L.O.	FRAME	FIN









Business & Professional Regulation







Product Approval Menu > Product or Application Search > Application List > Application Detail

FL14911-R7 Revision Application Type Code Version 2014 Application Status Approved

BCIS Home | Log In | User Registration | Hot Topks | Submit Surcharge | Stats & Facts | Publications | FBC Staff | BCIS Ste Map | Links | Search |

Archived

Product Manufacturer

Silverline Building Products Corp. One Silverline Drive North Brunswick, NJ 08902 (800) 234-4228 Ext 4644 Jonberrian@slbp.com Address/Phone/Email

Authorized Signature Vivian Wright rickw@rwbldgconsultants.com

Technical Representative Address/Phone/Email

Jon Berrian One Silverline Drive North Brunswick, NJ 08902 (732) 435-1000 jonberrian@slbp.com

Quality Assurance Representative Address/Phone/Email

Category

Subcategory Compliance Method

Windows Single Hung

Florida Engineer or Architect Name who developed the Evaluation Report Florida License

Ouality Assurance Entity

Quality Assurance Contract Expiration Date

Validated By

Lyndon F. Schmidt, P.E.

PE-43409 Window and Door Manufacturers Association-QA

Evaluation Report - Hardcopy Received

08/03/2021 Ryan J. King, P.E.

☐ Validation Checklist - Hardcopy Received

Certificate of Independence

FL14911 R7 COI Certificate Of Independence (2).pdf

Referenced Standard and Year (of Standard)

Standard AAMA/WDMA/CSA/101/I.S.2/A440 Year 2008 AAMA/WDMA/CSA/101/I.S.2/A440 2011 **ASTM D1929** 1996 **ASTM D2843** 1993 ASTM D635 1996 ASTM D638 **ASTM E1886** 2005 **ASTM E1996** 2009 1995 ASTM G26 TAS 201, 202 and 203

Bunke

PPRO

Du

Evaluation Report from a Florida Registered Architect or a Licensed Florida Professional Engineer

Equivalence of Product Standards Certified By

Florida Licensed Professional Engineer or Architect FL14911 R7 Equiv Equivalency Of Standards.pdf

Sections from the Code

Product Approval Method

Method 1 Option D

Date Submitted Date Validated Date Pending FBC Approval Date Approved

04/02/2015 04/13/2015 04/16/2015 06/23/2015

Summary of Products

Go to Page

FL# Model, Number or Name Description a. S 2900/4900 - M 2901/4901 Single Hung Extruded Vinyl Window with Nailing Fin 14911.1

0 0 Page 1/2 0 0

Limits of Use Approved for use in HVHZ: No Approved for use outside HVHZ Impact Resistant: No Design Pressure: N/A Other: See INST 14911.1 for Desig Installation instructions and product	n Pressure Ratings, any additional use limitations,	Installation Instructions FL14911 R7 II Inst 14911.1.pdf Verified By: Lyndon F. Schmidt, P.E. 43409 Created by Independent Third Party: Yes Evaluation Reports FL14911 R7 AE Eval 14911.1.pdf Created by Independent Third Party: Yes
14911.2	b. 5 2900/4900 - M 2901/4901	"Oriel" Extruded Vinyl Single Hung Window with Nailing Fin
Limits of Use Approved for use in HVHZ: No Approved for use outside HVHZ: Impact Resistant: No Design Pressure: N/A Other: See INST 14911.2 for Desig installation instructions and product	n Pressure Ratings, any additional use limitations,	Installation Instructions F1.14911 R7 II Inst 14911.2.pdf Verlified By: Lyndon F. Schmidt, P.E. 43409 Created by Independent Third Party: Yes Evaluation Reports F1.14911 R7 AE Eval 14911.2.pdf Created by Independent Third Party: Yes
14911.3	c. Series 2900/4900 Models 2901/4901 "Weather Stopper"	Single Hung Extruded Vinyl Window with Nailing Fin
	Yes n Pressure Ratings, any additional use limitations, particulars. (Note - See 14911.24 for Wind Zone 4 and	Installation Instructions FL14911 R7 JI Inst 14911.3.pdf Verified By: Lyndon F. Schmidt, P.E. 43409 Created by Independent Third Party: Yes Evaluation Reports FL14911 R7 AE Eval 14911.3.pdf Created by Independent Third Party: Yes
14911.4	d. S 2900/4900 - M 2902/4902	Twin - Single Hung Continuous Head and Sill Extruded Vinyl Window with Nailing Fin
Limits of Use Approved for use in HVHZ: No Approved for use outside HVHZ: Impact Resistant: No Design Pressure: N/A Other: See INST 14911.4 for Desig Installation Instructions and product	n Pressure Ratings, any additional use limitations,	Installation Instructions F114911 R7 II Inst 14911.4.pdf Verified By: Lyndon F. Schmidt, P.E. 43409 Created by Independent Third Party: Yes Evaluation Reports F114911 R7 AE Eval 14911.4.pdf Created by Independent Third Party: Yes
14911.5	e, S 2900/4900 - M 2903/4903	Triple - Single Hung Continuous Head and Sill Extruded Vinyl Window with Nailing Fin
Limits of Use Approved for use in HVHZ: No Approved for use outside HVHZ: Impact Resistant: No Design Pressure: N/A Other: See INST 14911.5 for Design Installation Instructions and product	n Pressure Ratings, any additional use limitations,	Installation Instructions F1.14911 R7 II Inst 14911.5.pdf Verified By: Lyndon F. Schmidt, RE. 43409 Created by Independent Third Party: Yes Evaluation Reports F1.14911 R7 AE Eval 14911.5.pdf Created by Independent Third Party: Yes
14911.6	f. S 2900/4900 - M 2901/4901	Single Hung Extruded Vinyl Window-Flange with Strap Anchor on Sill
Limits of Use Approved for use in HVHZ: No Approved for use outside HVHZ: Impact Resistant: No Design Pressure: N/A Other: See INST 14911.6 for Design installation instructions and product p	Pressure Ratings, any additional use limitations,	Installation Instructions F1.14911 R7 II Inst 14911.6.pdf Verified By: Lyndon F. Schmidt, RE. 43409 Created by Independent Third Party: Yes Evaluation Reports F1.14911 R7 AE Eval 14911.6.pdf Created by Independent Third Party: Yes
14911.7	g. S 2900/4900 - M 2902/4902	Twin - Single Hung Continuous Head and Sill Extruded Vinyl Window-Flange with Strap Anchor on Sill
	Yes Yered by Silverline Building Products, Corporation (See rical Documents regarding this Approval)	Installation Instructions F114911 R7 II INST 14911.7.pdf Verified By: Lyndon F. Schmidt, RE. 43409 Created by Independent Third Party: Yes Evaluation Reports F114911 R7. AE EVAL 14911.7.pdf Created by Independent Third Party: Yes
14911.8	h. S 2900/4900 - M 2903/4903	Triple - Single Hung Continuous Head and Sill Extruded Vinyl Window-Flange with Strap Anchor on Sill
	/es ered by Silverline Building Products, Corporation (See rical Documents regarding this Approval)	Installation Instructions F1.1911 R7 II INST 14911.8.pdf Verified By: Lyndon F. Schmidt, P.E. 43409 Created by Independent Third Party: Yes Evaluation Reports F1.1991 R7 AE EVAL 14911.8.pdf Created by Independent Third Party: Yes
14911.9	I. Series 2900/4900 Models 2901/4901 "Weather Stopper"	Extruded Vinyl Single Hung Window
Limits of Use Approved for use in HVHZ: No Approved for use outside HVHZ: Y Impact Resistant: Yes Design Pressure: N/A Other: See INST 14911.9 for Design Installation Instructions and product po HVHZ Impact Product)	es Pressure Ratings, any additional use limitations, articulars. (Note - See 14911.25 for Wind Zone 4 and	Installation Instructions FL14911 R7 II Inst 14911.9.pdf Verified By: Lyndon F. Schmidt, P.E. 43409 Created by Independent Third Party: Yes Evaluation Reports FL14911 R7 AE Eval 14911.9.pdf Created by Independent Third Party: Yes
14911.10	j. Series 2000 / Model 2001	Extruded Vinyl Single Hung Window
Limits of Use Approved for use in HVHZ: No Approved for use outside HVHZ: Y Impact Resistant: No Design Pressure: N/A Other: See INST 14911.10 for Design nstallation instructions and product pa	n Pressure Ratings, any additional use limitations,	Installation Instructions FL14911 R7 II Inst 14911.10.pdf Verifled By: Lyndon F. Schmidt, RE. 43409 Created by Independent Third Party: Yes Evaluation Reports FL14911 R7 AE Eval 14911.10.pdf Created by Independent Third Party: Yes
14911.11	k. Series 2000 / Model 2002	Extruded Vinyl Twin Single Hung Window (Continuous Head and Sill with Integral Mullion)
.imits of Use Approved for use in HVHZ: No Approved for use outside HVHZ: Yo Impact Resistant: No Design Pressure: N/A Other: See INST 14911.11 for Design Installation instructions and product pa	Pressure Ratings, any additional use limitations,	Installation Instructions F1.14911 R7 II Inst 14911.11.pdf Verified By: Lyndon F. Schmidt, RE, 43409 Created by Independent Third Party: Yes Evaluation Reports F1.14911 R7 AE Eval 14911.11.pdf Created by Independent Third Party: Yes

14911.12	I. Series 2000 / Model 2003	Extruded Vinyl Triple Single Hung Window (Continuous Head and Sill with Integral Mullion)
Limits of Use Approved for use in HVHZ: No Approved for use outside HVHZ: Impact Resistant: No Design Pressure: N/A Other: See INST 14911.12 for Designstallation instructions and product p	gn Pressure Ratings, any additional use limitations,	Installation Instructions F1.14911 R7 II Inst 14911.12.pdf Verified By: Lyndon F. Schmidt, P.E. 43409 Created by Independent Third Party: Yes Evaluation Reports F1.14911 R7 AE Eval 14911.12.pdf Created by Independent Third Party: Yes
14911.13	m. Series 2100 / Model 2111	Extruded Vinyl Single Hung Window - Flange
Limits of Use Approved for use in HVHZ: No Approved for use outside HVHZ: Impact Resistant: No Design Pressure: N/A Other: See INST 14911.13 for Designinstallation instructions and product p	n Pressure Ratings, any additional use limitations,	Installation Instructions F114911 R7 II Inst 14911.13.pdf Verified By: Lyndon F. Schmidt, RE. 43409 Created by Independent Third Party: Yes Evaluation Reports F114911 R7 AE Eval 14911.13.pdf Created by Independent Third Party: Yes
14911.14	n. Series 2200/2300 - Model 2201/2301	Extruded Vinyl Single Hung Window - Nailing Fin
Limits of Use Approved for use in HVHZ: No Approved for use outside HVHZ: Impact Resistant: No Design Pressure: N/A Other: See INST 14911.14 for Designinstallation instructions and product p	n Pressure Ratings, any additional use limitations,	Installation Instructions F114911 R7 II Inst 14911.14.pdf Verified By: Lyndon F, Schmidt, P.E. 43409 Created by Independent Third Party: Yes Evaluation Reports F114911 R7 AE Eval 14911.14.pdf Created by Independent Third Party: Yes
14911.15	o. Series 2200/2300 - Model 2202/2302	Extruded Vinyl Twin Single Hung Window - Nailing Fin (Continuous Head and Sill with Integral Mullion)
Limits of Use Approved for use in HVHZ: No Approved for use outside HVHZ: \ Impact Resistant: No Design Pressure: N/A Other: See INST 14911.15 for Designstallation instructions and product p	n Pressure Ratings, any additional use limitations,	Installation Instructions F1.14911 R7 II Inst 14911.15.pdf Verified By: Lyndon F. Schmidt, RE. 43409 Created by Independent Third Party: Yes Evaluation Reports F1.14911 R7 AE Eval 14911.15.pdf Created by Independent Third Party: Yes
14911.16	p. Series 2200/2300 - Model 2203/2303	Extruded Vinyl Triple Single Hung Window - Nalling Fin (Continuous Head and Sill with Integra Mullion)
Limits of Use Approved for use in HVHZ: No Approved for use outside HVHZ: \(\) Impact Resistant: \(\) Design Pressure: \(\) Other: See \(\) installation instructions and product \(\)	n Pressure Ratings, any additional use limitations,	Installation Instructions F114911 R7 II Inst 14911.16.pdf Verified By: Lydon F. Schmidt, P.E. 43409 Created by Independent Third Party: Yes Evaluation Reports F114911 R7 AE Eval 14911.16.pdf Created by Independent Third Party: Yes
14911.17	q. Series 2907 Model 2907	Single Hung Extruded Vinyl Window with Nailing Fin
Limits of Use Approved for use in HVHZ: No Approved for use outside HVHZ: \(\) Impact Resistant: No Design Pressure: N/A Other: See INST 14911.17 for Desig installation Instructions and product p	n Pressure Ratings, any additional use limitations,	Installation Instructions F114911 R7 II Inst 14911.17.pdf Verified By: Lyndon F. Schmidt, P.E. 43409 Created by Independent Third Party: Yes Evaluation Reports F114911 R7 AE Eval 14911.17.pdf Created by Independent Third Party: Yes
14911.18	r. Series 2907 Model 2907TW	Twin - Continuous Head & Sill Single Hung Extruded Vinyl Window with Nailing Fin
Limits of Use Approved for use in HVHZ: No Approved for use outside HVHZ: Yes Impact Resistant: No Design Pressure: N/A Other: See INST 14911.18 for Design Pressure Ratings, any additional use limitations, installation instructions and product particulars.		Installation Instructions F114911 R7 II Inst 14911.18.pdf Verified By: Lydon F. Schmidt, P.E. 43409 Created by Independent Third Party: Yes Evaluation Reports F114911 R7 AE Eval 14911.18.pdf Created by Independent Third Party: Yes
14911.19	s. Series 2907 Model 2907TR	Triple - Continuous Head & Sill Single Hung Extruded Vinyl Window with Nailing Fin
.imits of Use Approved for use in HVHZ: No Approved for use outside HVHZ: \(\) Impact Resistant: No Design Pressure: N/A Other: See INST 14911.19 for Designstallation instructions and product p	n Pressure Ratings, any additional use limitations,	Installation Instructions F114911 R7 II Inst 14911.19.pdf Verified By: Lydon F. Schmidt, P.E. 43409 Created by Independent Third Party: Yes Evaluation Reports F114911 R7 AE Eval 14911.19.pdf Created by Independent Third Party: Yes
4911.20	t. Series 70 Model 2127	Extruded Vinyl Single Hung Window - Nailing Fin
imits of Use Approved for use in HVHZ: Yes Approved for use outside HVHZ: Y Impact Resistant: No Design Pressure: N/A Other: See INST 14911.20 for Design Installation Instructions and product p.	n Pressure Ratings, any additional use limitations,	Installation Instructions F1.14911 R7 II Inst 1.4911.20.pdf Verified By: Lyndon F. Schmidt, RE. 43409 Created by Independent Third Party: Yes Evaluation Reports F1.14911 R7 AE Eval 1.4911.20.pdf Created by Independent Third Party: Yes

Back Next

Contact Us :: 2601 Blair Stone Road, Tafahassee FL 32399 Phone: 850-487-1824

The State of Florida is an AA/EEO employer, Copyright 2007-2013 State of Florida. :: Privacy Statement :: Accessibility Statement :: Refund Statement

Under Fisrida law, email addresses are public records. If you do not want your e-mail address released in response to a public-records request, do not send electronic mail to this entity. Instead, contact the office by phone or by traditional mail. If you have any questions, please contact 850.487.1395. *Pursuant to Section 455.275(1), Fordia Statutes, effective October 1, 2012, Rennees Renneed under Chapter 455, F.S. must provide the Department with an email address of they have one. The emails provided may be used for official communication with the Icensee. However email addresses are public record. If you do not wish to supply personal ediress, please provide the Department with an email address which can be made available to the public. To determine if you are a kcrince under Chapter 455, F.S., please cick hexa.

Product Approval Accepts:

| Product Approval Accepts |

Florida Licensed Professional Engineer or Architect FL14911 R7 Equiv Equivalency Of Standards.pdf

Sections from the Code

Product Approval Method

Method 1 Option D

Date Submitted Date Validated Date Pending FBC Approval Date Approved

04/02/2015 04/13/2015

04/16/2015 06/23/2015

Summary of Products

Go to Page

@ @ Page 2 / 2 @ @

FL#	Model, Number or Name	Description	
14911.21	u. Series 70 Model 2127	Extruded Vinyl Single Hung Window - Flange	
Limits of Use Approved for use in HVHZ: Yes Approved for use outside HVHZ: Yes Impact Resistant: No Design Pressure: N/A Other: See INST 14911.21 for Design Pressure Ratings, any additional use limitations, installation instructions and product particulars.		Installation Instructions FL14911 R7 II Inst 14911.21.pdf Verified By: Lyndon F. Schmidt, P.E. 43409 Created by Independent Third Party: Yes Evaluation Reports FL14911 R7 AE Eval 14911.21.pdf Created by Independent Third Party: Yes	
14911.22 v. Series 70 Model 2127		Extruded Vinyl Single Hung Window - Nailing Fin	
Limits of Use		Installation Instructions	

14911.22	v. Series 70 Model 2127	Extruded Vinyl Single Hung Window - Nailing Fin	
Impact Resistant Design Pressure: Other: See INST 1	e outside HVHZ: Yes t: Yes : N/A : 4911.22 for Design Pressure Ratings, any ations, installation instructions and	Installation Instructions FL14911 R7 II Inst 14911.22.pdf Verified By: Lyndon F. Schmidt, P.E. 43409 Created by Independent Third Party: Yes Evaluation Reports FL14911 R7 AE Eval 14911.22.pdf Created by Independent Third Party: Yes	

14911.23	w. Series 70 Model 2127	Extruded Vinyl Single Hung Window - Flange	
Impact Resistant Design Pressure: Other: See INST 1	e outside HVHZ: Yes t: Yes N/A 4911.23 for Design Pressure Ratings, any ations, installation instructions and	Installation Instructions FL14911 R7 II Inst 14911.23.pdf Verified By: Lyndon F. Schmidt, P.E. 43409 Created by Independent Third Party: Yes Evaluation Reports FL14911 R7 AE Eval 14911.23.pdf Created by Independent Third Party: Yes	

14911.24	x. S 2900/4900 - M 2901/4901	Single Hung Extruded Vinyl Window with Nailing Fin	
Approved for u Impact Resista Design Pressu Other: See INS	re: N/A T 14911.24 for Design Pressure Ratings, any nitations, installation instructions and	Installation Instructions FL14911 R7 II Inst 14911.24.pdf Verified By: Lyndon F. Schmidt, P.E. 43409 Created by Independent Third Party: Yes Evaluation Reports FL14911 R7 AE Eval 14911.24.pdf Created by Independent Third Party: Yes	

14911.25 y. S 2900/4900 - M 2901/4901		Single Hung Extruded Vinyl Window with Nailing Fin	
Approved for u Impact Resista Design Pressur Other: See INS	re: N/A T 14911.25 for Design Pressure Ratings, any nitations, installation instructions and	Installation Instructions FL14911 R7 II Inst 14911.25.pdf Verified By: Lyndon F. Schmidt, P.E. 43409 Created by Independent Third Party: Yes Evaluation Reports FL14911 R7 AE Eval 14911.25.pdf Created by Independent Third Party: Yes	

Go to Page



0 0 Page 2 / 2 0 0





R W Building Consultants, Inc.

Consulting and Engineering Services for the Building Industry
P.O. Box 230 Valrico, FL 33595 Phone 813.659.9197

Florida Board of Professional Engineers Certificate of Authorization No. 9813

Product Evaluation Report

Report No.: Date: FL-14911.9 March 24, 2015

Product Category	Sub Category	Manufacturer	Product Name
Window	Single Hung	Silverline Building Products Corporation 1 Silverline Dr. North Brunswick, NJ 08902 Phone 732.435.1000	Series 2900/4900 - Model 2901/4901 "Weather Stopper" Extruded Vinyl Single Hung Window "Impact"

Scope:

This is a Product Evaluation report issued by R W Building Consultants, Inc. and Lyndon F. Schmidt, P.E. (System ID # 1998) for SilverLine Building Products Corporation based on Rule Chapter No. 61G20-3, Method 1d of the State of Florida Product Approval, Department of Business & Professional Regulation.

RW Building Consultants and Lyndon F. Schmidt, P.E. do not have nor will acquire financial interest in the company manufacturing or distributing the product or in any other entity involved in the approval process of the product named herein.

Limitations:

- This product has been evaluated and is in compliance with the 5th Edition (2014) Florida Building Code (FBC) structural requirements excluding the "High Velocity Hurricane Zone" (HVHZ).
- Product anchors shall be as listed and spaced as shown on details. Anchor embedment to base material shall be beyond wall dressing or stucco.
- 3. When used in areas requiring wind borne debris protection, this product complies with Section 1609.1.2 of the FBC and does not require an impact resistant covering. This product meets missile level "D" and excludes Wind Zone 4 as defined in ASTM E1996.
- Site conditions that deviate from the details of drawing FL-14911.9 require further engineering analysis by a licensed engineer or registered architect.
- 5. See drawing FL-14911.9 for size and design pressure limitations.

Supporting Documents:

1. Test Report No.	Test Standard	Testing Laboratory	Signed by
NCTL 110-15665-1	AAMA/WDMA/CSA 101/I.S.2/A440-08	NCTL	Robert H. Zeiders, P.E.
NCTL 110-15665-2	ASTM E1886-05/ASTM E1996-09	NCTL	Robert H. Zeiders, P.E.
NCTL 110-16675-3	AAMA/WDMA/CSA 101/I.S.2/A440-11	NCTL	Robert H. Zeiders, P.E.
NCTL 110-16675-2	ASTM E1886-05/ASTM E1996-09	NCTL	Robert H. Zeiders, P.E.
2. Dade-County NOA	Materials Testing		
14-0423-16	Saflex® PVB Interlayer (Eastman Chemical	Company)	
3. Drawing No.	Prepared by		Signed & Sealed by
No. FL-14911.9	RW Building Consultants, Inc. (CA #9813)		Lyndon F. Schmidt, P.E.
4. Calculations	Prepared by		Signed & Sealed by
Anchoring	RW Building Consultants, Inc. (CA #9813)		Lyndon F. Schmidt, P.E.

5. Quality Assurance

Certificate of Participation issued by Window & Door Manufacturers Association, certifying that SilverLine Building Products Corporation is manufacturing products within a quality assurance program that complies with ISO/IEC 17020 and Guide 53.

Lyndon F. Schmidt, P.E. FL PE No. 43409 3/27/2015

Sheet 1 of 1



SERIES 2900/4900 - MODEL 2901/4901 "WEATHER STOPPER" EXTRUDED VINYL SINGLE HUNG WINDOW

WINDOWS . DOORS

by Andersen

"IMPACT"

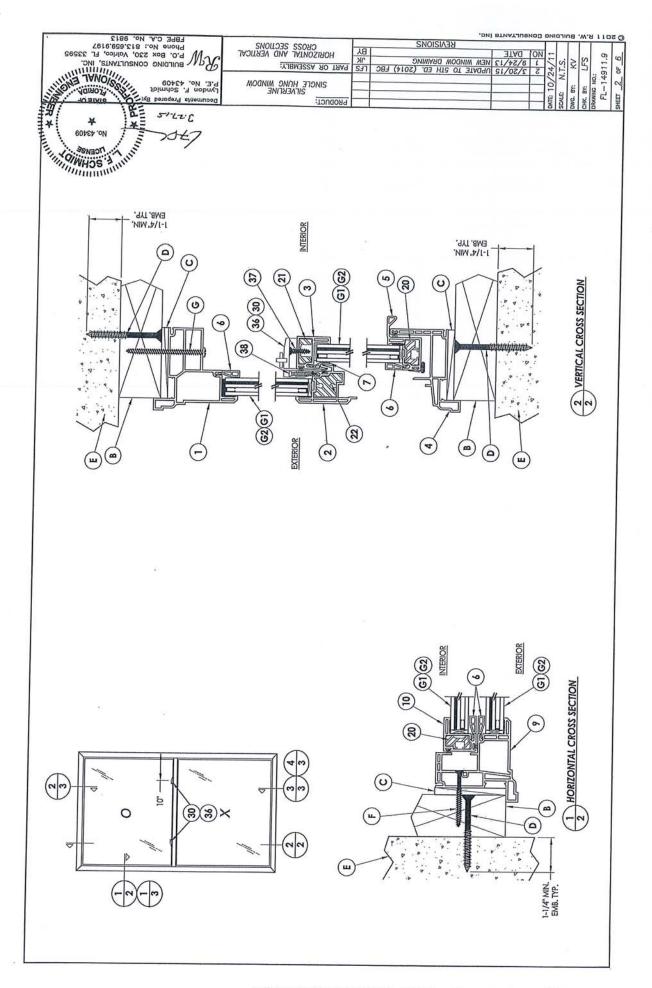
GENERAL NOTES

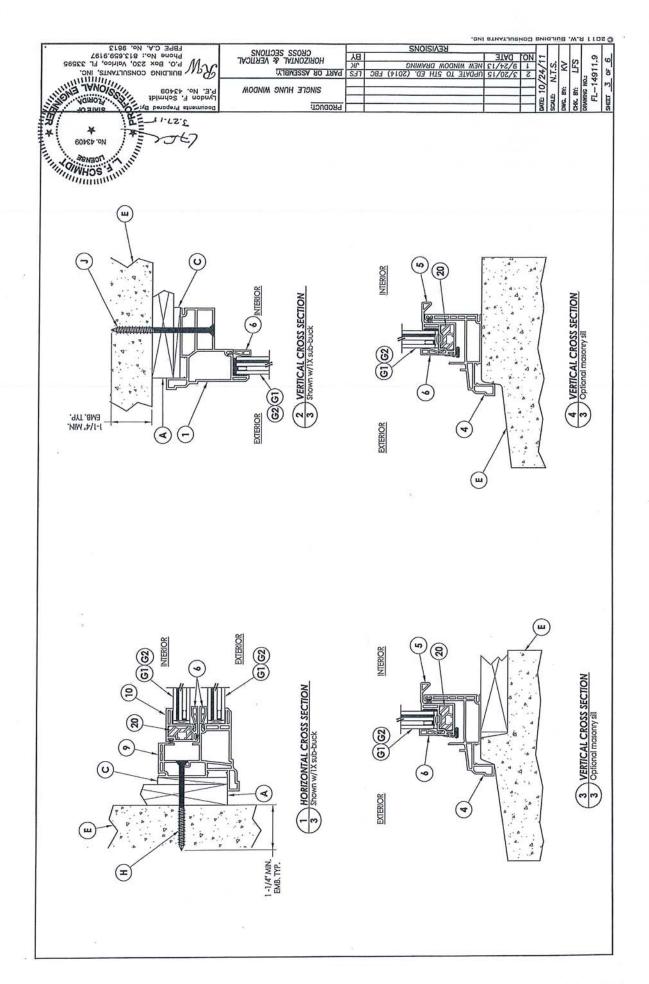
- This product has been evaluated and is in compilance with the 5th Edition (2014) Florida Building Code (FBC) structural requirements excluding the "High Velocity Huricane Zone" (HVHZ).
- Product anchors shall be as listed and spaced as shown on details. Anchor embedment to base material shall be beyond wall dressing or stucco.
- When used in areas requiring wind bome debris protection this product compiles with Section 1609.1.2 of the FBC and does not require an impact resistant covering. This product meets missile level "D" and excludes Wind Zone 4 as defined in ASTM E1996.
- For 2x stud framing construction, anchoring of these units shall be the same as that shown for 2x buck masonry construction.
- Site conditions that deviate from the details of this drawing require further engineering analysis by a licensed engineer or registered architect.

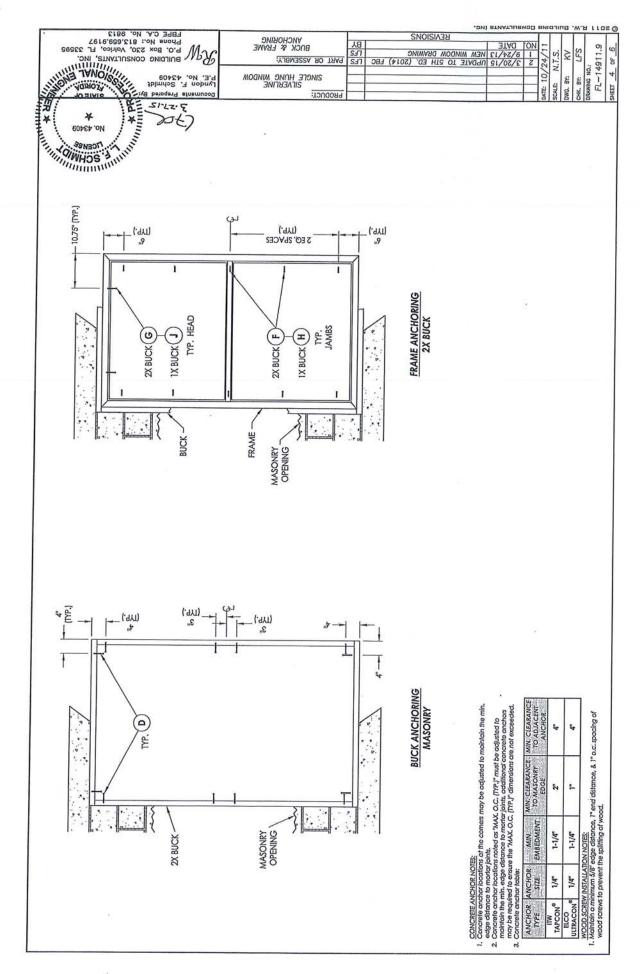
	TABLE OF CONTENTS
SHEET#	DESCRIPTION
-	Typical elevation, design pressures & general notes
2	Horizontal & vertical cross sections
က	Horizontal & vertical cross sections
4	Buck & frame anchoring
5	Components
9	Bill of materials, glazing details & components

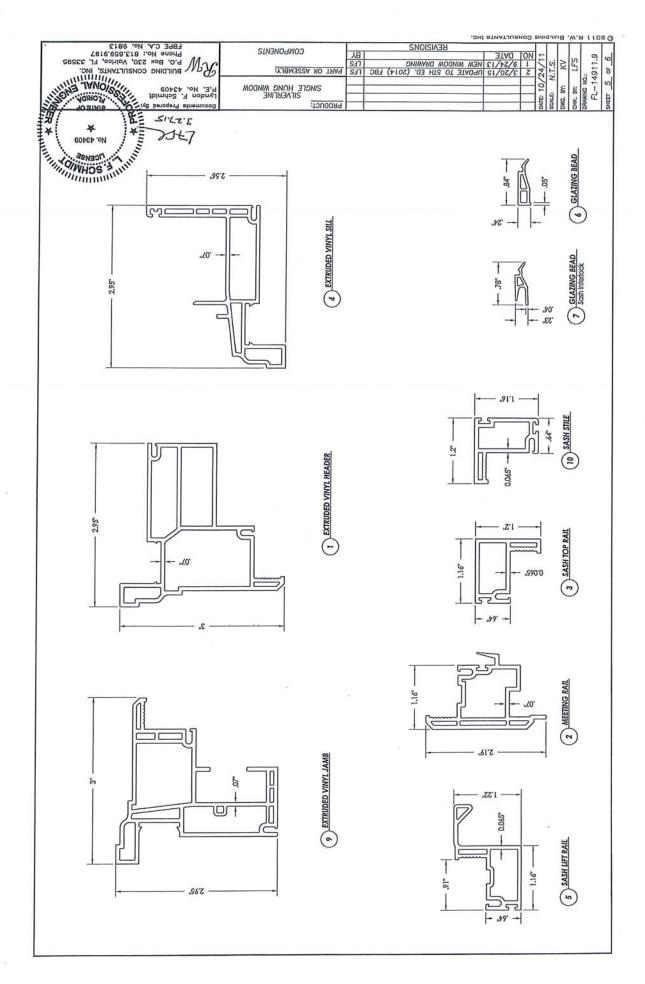
	1	1
	0	×
	1	
_ _	1	"

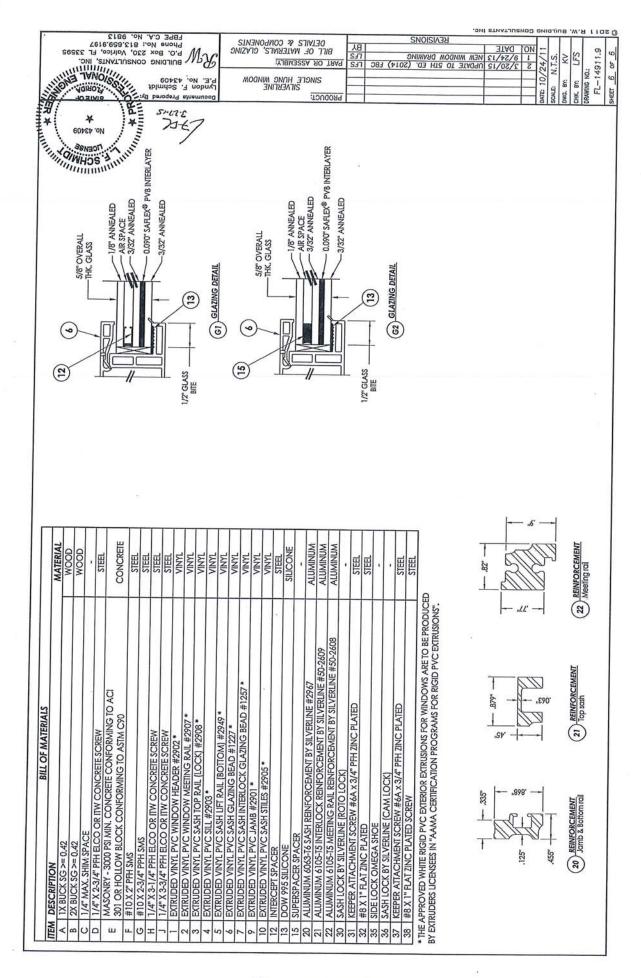
DIMENSION 1.1.E POSITIVE NEGATIVE 47.0" x 33.75" G1,G2 +50.0 -50.0
31.0" x 35.25" G1,G2 +50.0











Business & Professional Regulation







Product Approval Menu > Product or Application Search > Application List > Application Detail

FL14998-R2 Application Type Revision Code Version 2014 Application Status Approved

Comments Archived

Product Manufacturer

Address/Phone/Email

Authorized Signature

Technical Representative Address/Phone/Email

Quality Assurance Representative Address/Phone/Email

Category Subcategory

Exterior Doors Sliding Exterior Door Assemblies

Compliance Method

Florida Professional Engineer ☑ Evaluation Report - Hardcopy Received

Lyndon F. Schmidt, P.E.

Silverline Building Products Corp.

rickw@rwbldgconsultants.com

One Silverline Drive North Brunswick, NJ 08902 (800) 234-4228 Ext 4644 Jonberrian@slbp.com

Vivian Wright

Florida Engineer or Architect Name who developed

the Evaluation Report Florida License

Quality Assurance Entity

Quality Assurance Contract Expiration Date

Validated By

PE-43409

Window and Door Manufacturers Association-QA

Evaluation Report from a Florida Registered Architect or a Licensed

08/03/2021 Ryan J. King, P.E.

☑ Validation Checklist - Hardcopy Received

Certificate of Independence

FL14998 R2 COI CERTIFICATE OF INDEPENDENCE.pdf

Referenced Standard and Year (of Standard)

Standard AAMA/WDMA/CSA101/I.S.2/A440 AAMA/WDMA/CSA101/I.S.2/A440

ASTM E1886 ASTM E1996 TAS 201, 202, 203

Equivalence of Product Standards Certified By

Sections from the Code

Year

dgar V Bu

Product Approval Method

Method 1 Option D

Date Submitted Date Validated Date Pending FBC Approval Date Approved

05/01/2015 05/01/2015 05/09/2015 06/23/2015

Summary of Product	ts		
FL #	Model, Number or Name	Description	
14998.1	a. Series 5500/5700 Model 5502/5702	Extruded PVC Sliding Patio Door - (XO or OX configuration - up to a nominal 6'0 x 8'0)	
Limits of Use Approved for use in HVHZ: No Approved for use outside HVHZ: Yes Impact Resistant: No Design Pressure: N/A Other: See INST 14998.1 for Design Pressure Ratings, any additional use limitations, installation instructions and product particulars.		Installation Instructions FL14998 R2 II Inst 14998.1.pdf Verified By: Lyndon F. Schmidt, P.E. 43409 Created by Independent Third Party: Yes Evaluation Reports FL14998 R2 AE Eval 14998.1.pdf Created by Independent Third Party: Yes	
14998.2	b. Series 5500/5700 Model 5502/5702	Extruded PVC Sliding Patio Door with Nailing Fin - (XO or OX configuration - up to a nominal 6'0 x 6'8)	
Limits of Use Approved for use in Approved for use of Impact Resistant: N Design Pressure: N/ Other: See INST 149 additional use limitatio product particulars.	utside HVHZ: Yes	Installation Instructions FL14998 R2 II Inst 14998.2.pdf Verified By: Lyndon F. Schmidt, P.E. 43409 Created by Independent Third Party: Yes Evaluation Reports FL14998 R2 AE Eval 14998.2.pdf Created by Independent Third Party: Yes	
c. Series 5800 Model 5802		Extruded Vinyl Sliding Patio Door with Nailing Fin - (XO or O) Configuration)	
Limits of Use Approved for use in HVHZ: No Approved for use outside HVHZ: Yes Impact Resistant: No Design Pressure: N/A Other: See INST 14998.3 for Design Pressure Ratings, any additional use limitations, installation instructions and product particulars.		Installation Instructions FL14998 R2 II Inst 14998.3.pdf Verified By: Lyndon F. Schmidt, P.E. 43409 Created by Independent Third Party: Yes Evaluation Reports FL14998 R2 AE Eval 14998.3.pdf Created by Independent Third Party: Yes	
d. Series 5800 Model 5802 HD		Extruded Vinyl "HD Reinforced" Sliding Patio Door with Nailing Fin - (XO or OX Configuration)	
Limits of Use Approved for use in HVHZ: No Approved for use outside HVHZ: Yes Impact Resistant: No Design Pressure: N/A Other: See INST 14998.4 for Design Pressure Ratings, any additional use limitations, installation instructions and product particulars.		Installation Instructions FL14998 R2 II Inst 14998.4.pdf Verified By: Lyndon F. Schmidt, P.E. 43409 Created by Independent Third Party: Yes Evaluation Reports FL14998 R2 AE Eval 14998.4.pdf Created by Independent Third Party: Yes	
e. Series 5800 Model 5802 HD		Extruded Vinyl "HD Reinforced" Sliding Patio Door without Nailing Fin - (XO or OX Configuration)	
Limits of Use Approved for use in HVHZ: No Approved for use outside HVHZ: Yes Impact Resistant: No Design Pressure: N/A Other: See INST 14998.5 for Design Pressure Ratings, any dditional use limitations, installation instructions and roduct particulars.		Installation Instructions FL14998 R2 II Inst 14998.5.pdf Verified By: Lyndon F. Schmidt, P.E. 43409 Created by Independent Third Party: Yes Evaluation Reports FL14998 R2 AE Eval 14998.5.pdf Created by Independent Third Party: Yes	
4998.6	f. "WeatherStopper™" Series 5800 Model 5802	Extruded Vinyl "Impact" Sliding Patio Door with Nailing Fin - (XO or OX Configuration)	
imits of Use Approved for use in H Approved for use out Impact Resistant: Yes Design Pressure: N/A Other: See INST 14998	side HVHZ: Yes	Installation Instructions FL14998 R2 II Inst 14998.6.pdf Verified By: Lyndon F. Schmidt, P.E. 43409 Created by Independent Third Party: Yes Evaluation Reports	

additional use limit product particulars	ations, installation instructions and	FL14998 R2 AE Eval 14998.6.pdf Created by Independent Third Party: Yes	
14998.7	g. "WeatherStopper™" Series 5800 Model 5802	Extruded Vinyl "Impact" Sliding Patio Door without Nailing Fin - (XO or OX Configuration)	
Limits of Use Approved for use in HVHZ: No Approved for use outside HVHZ: Yes Impact Resistant: Yes Design Pressure: N/A Other: See INST 14998.7 for Design Pressure Ratings, any additional use limitations, installation instructions and product particulars.		Installation Instructions FL14998 R2 II Inst 14998.7.pdf Verified By: Lyndon F. Schmidt, P.E. 43409 Created by Independent Third Party: Yes Evaluation Reports FL14998 R2 AE Eval 14998.7.pdf Created by Independent Third Party: Yes	
14998.8	h. "WeatherStopper™" Series 5800 Model 5802	Extruded Vinyl "Impact" Sliding Patio Door with Nailing Fin (XO or OX Configuration)	
Limits of Use Approved for use in HVHZ: Yes Approved for use outside HVHZ: Yes Impact Resistant: Yes Design Pressure: N/A Other: See INST 14998.8 for Design Pressure Ratings, any additional use limitations, installation instructions and product particulars.		Installation Instructions FL14998 R2 II Inst 14998.8.pdf Verified By: Lyndon F. Schmidt, P.E. 43409 Created by Independent Third Party: Yes Evaluation Reports FL14998 R2 AE Eval 14998.8.pdf Created by Independent Third Party: Yes	
i. "WeatherStopper™" Series 5800 Model 5802		Extruded Vinyl "Impact" Sliding Patio Door without Nailing Fin - (XO or OX Configuration)	
Limits of Use Approved for use in HVHZ: Yes Approved for use outside HVHZ: Yes Impact Resistant: Yes Design Pressure: N/A Other: See INST 14998.9 for Design Pressure Ratings, any additional use limitations, installation instructions and product particulars.		Installation Instructions FL14998 R2 II Inst 14998.9.pdf Verified By: Lyndon F. Schmidt, P.E. 43409 Created by Independent Third Party: Yes Evaluation Reports FL14998 R2 AE Eval 14998.9.pdf Created by Independent Third Party: Yes	
j. Series 5800 Model 5802 HD		Extruded Vinyl "HD Reinforced" Sliding Patio Door with Nailing Fin - (XO or OX Configuration)	
Approved for use in HVHZ: Yes Approved for use outside HVHZ: Yes Approved for use outside HVHZ: Yes Impact Resistant: No Design Pressure: N/A Other: See INST 14998.10 for Design Pressure Ratings, any additional use limitations, installation instructions and product particulars.		Installation Instructions FL14998 R2 II Inst 14998.10.pdf Verified By: Lyndon F. Schmidt, P.E. 43409 Created by Independent Third Party: Yes Evaluation Reports FL14998 R2 AE Eval 14998.10.pdf Created by Independent Third Party: Yes	
4998.11	k. Series 5800 Model 5802 HD	Extruded Vinyl "HD Reinforced" Sliding Patio Door without Nailing Fin - (XO or OX Configuration)	
Limits of Use Approved for use in HVHZ: Yes Approved for use outside HVHZ: Yes Impact Resistant: No Design Pressure: N/A Other: See INST 14998.11 for Design Pressure Ratings, any dditional use limitations, installation instructions and roduct particulars.		Installation Instructions F114998 R2 II Inst 14998.11.pdf Verified By: Lyndon F. Schmidt, P.E. 43409 Created by Independent Third Party: Yes Evaluation Reports F114998 R2 AE Eval 14998.11.pdf Created by Independent Third Party: Yes	

Back Next

Contact Us:: 2601 Blair Stone Road, Tallahassee FL 32399 Phone: 850-487-1824

The State of Florida is an AA/EEO employer. Copyright 2007-2013 State of Florida. :: Privacy Statement :: Accessibility Statement :: Refund Statement

Under Florida law, email addresses are public records. If you do not want your e-mail address released in response to a public-records request, do not send electronic mail to this entity. Instead, contact the office by phone or by traditional mail. If you have any questions, please contact 850.487.1395. *Pursuant to Section 455.275 (1), Florida Statutes, effective October 1, 2012, licensees licensed under Chapter 455, F.S. must provide the Department with an email address if they have one. The emails provided may be used for official communication with the licensee. However email addresses are public record. If you do not wish to supply a personal address, please provide the Department with an email address which can be made available to the public. To determine if you are a licensee under Chapter 455, F.S., please . click heres/beats/heres/beats/heres/beats/heres/beats/heres/beats/

Product Approval Accepts: Credit Card Safe securityMETRICS



R W Building Consultants, Inc.

Consulting and Engineering Services for the Building Industry P.O. Box 230 Valrico, FL 33595 Phone 813,659,9197

Florida Board of Professional Engineers Certificate of Authorization No. 9813

Product Evaluation Report

Report No.:

FL-14998.9

Date:

April 6, 2015

Product Category	Sub Category	Manufacturer	Product Name
Exterior Doors	Sliding Exterior Door Assemblies	Silverline Building Products 1 Silverline Drive North Brunswick, NJ 08902 (732) 435-1000	"WEATHERSTOPPER" Series 5800 - Model 5802 Extruded Vinyl Sliding Patio Door "Impact"

Scope:

Product Evaluation report issued by R W Building Consultants, Inc. & Lyndon F, Schmidt, P.E. (System ID # 1998) for Silverline Building Products, based on Rule Chapter No. 61G20-3, Method 1D of the State of Florida Product Approval, Department of Business & Professional Regulation.

RW Building Consultants and Lyndon F. Schmidt, P.E. do not have nor will acquire financial interest in the company manufacturing or distributing the product or in any other entity involved in the approval process of the product named

Limitations:

- 1. This product has been evaluated and is in compliance with the 5th Edition (2014) Florida Building Code (FBC) structural regulirements including the "High Velocity Hurricane Zone" (HVHZ).
- 2. Product anchors shall be as listed and spaced as shown on details. Anchor embedment to base material shall be beyond wall dressing
- 3. When used in the "HVHZ" this product complies with section 1626 of the Florida Building Code and does not require an impact resistant covering.
- 4. When used in areas outside of the "HVHZ" requiring wind borne debris protection this product complies with Section 1609.1.2 of the FBC and does not require an impact resistant covering. This product meets missile level "D" and includes Wind Zone 4 as defined in ASTM E1996 and Section 1609.1.2.2 of the FBC.
- 5. For 2x stud framing construction, anchoring of these units shall be the same as that shown for 2x buck masonry construction.
- 6. Site conditions that deviate from the details of drawing FL-14998.9 require further engineering analysis by a licensed engineer or registered architect.
- 7. This product meets water infiltration requirements for "HVHZ".
- 8. See drawing FL-14998.9 for size and design pressure limitations.

Supporting Documents:

les	t Report No.
TEI	01410070

Test Standard TAS 201, 202, 203-94 **Testing Laboratory**

Signed by Testing Evaluation Lab., Inc. Lyndon F. Schmidt, P.E.

2. Miami-Dade NOA

Materials

14-0423.16

PVB Interlayer - Saflex (Eastman Chemical Co.)

11-0624.01

PVB Interlayer - Dupont Butacite

3. Drawing No. No. FL-14998.9 Prepared by

RW Building Consultants, Inc. (CA #9813)

Signed & Sealed by Lyndon F. Schmidt, P.E.

4. Calculations

Prepared by

Signed & Sealed by

Anchorina

RW Building Consultants, Inc. (CA #9813)

Lyndon F. Schmidt, P.E.

ASTM E 1300 Glass Load Lyndon F. Schmidt, P.E.


5. Quality Assurance

Certificate of Participation issued by Window and Door Manufacturers Association, certifying that Silverline Building Products is manufacturing products within a quality assurance program that complies with ISO/IEC 17020 and Guide 53.

ing Sold No 49

Lyndon F, Schmidt, P.E. FL PE No. 43409 5/1/2015

Sheet 1 of 1



EXTRUDED VINYL SLIDING PATIO DOOR SERIES 5800 - MODEL 5802 "WEATHERSTOPPER" WINDOWS.DOORS "IMPACT" SilverLine by Andersen

72" MAX O.A. FRAME WIDTH

GENERAL NOTES

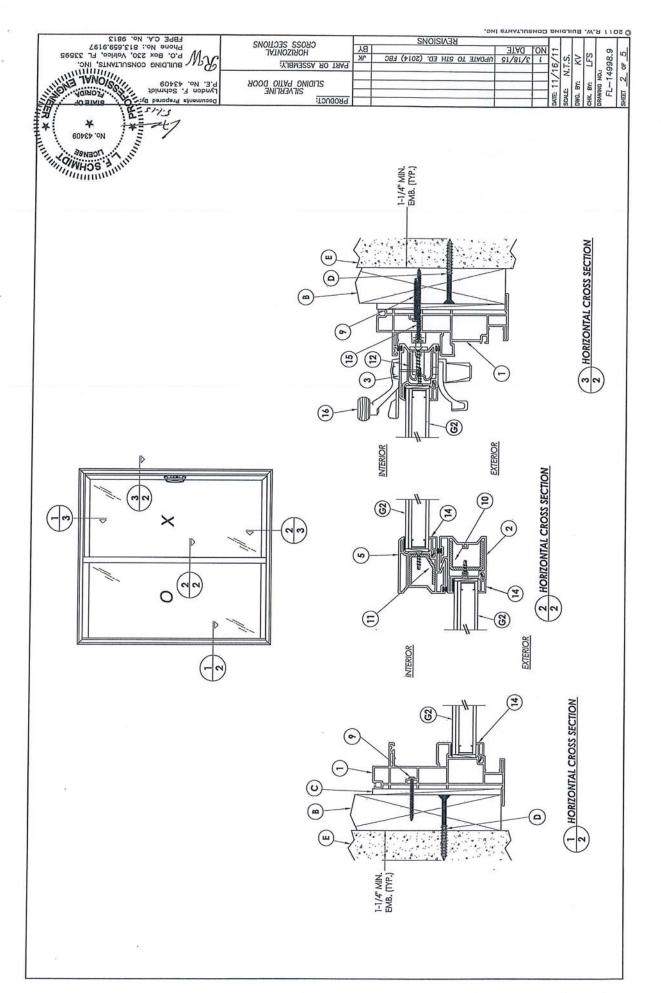
This product has been evaluated and is in compliance with the 5th Edition (2014) Florida Building Code(FBC) structural requirements including the "High Velocity Huricane Zone" (HYHZ).

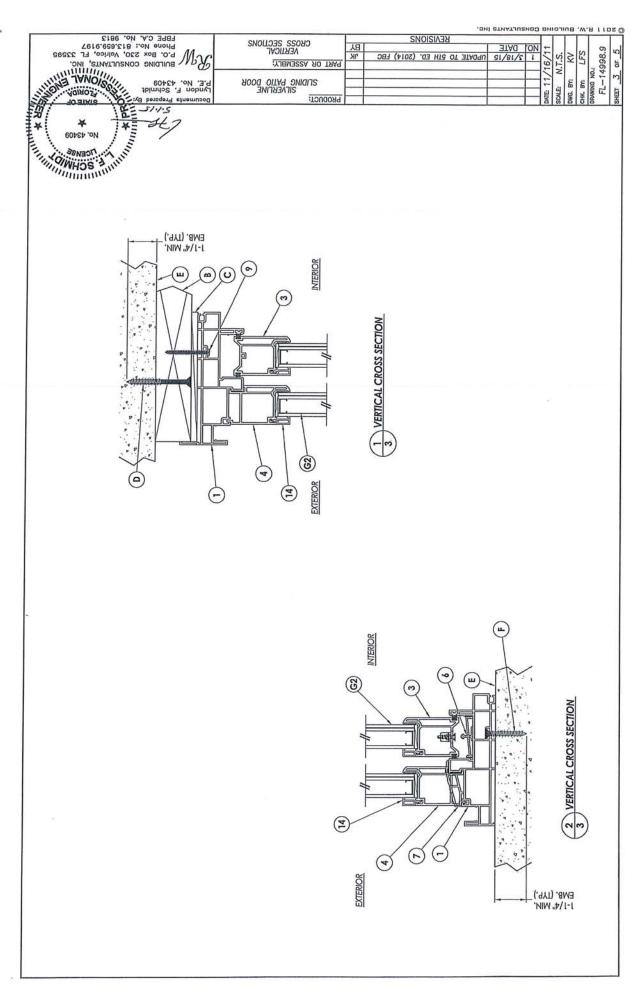
80.5" MAX. O.A, FRAME HEIGHT

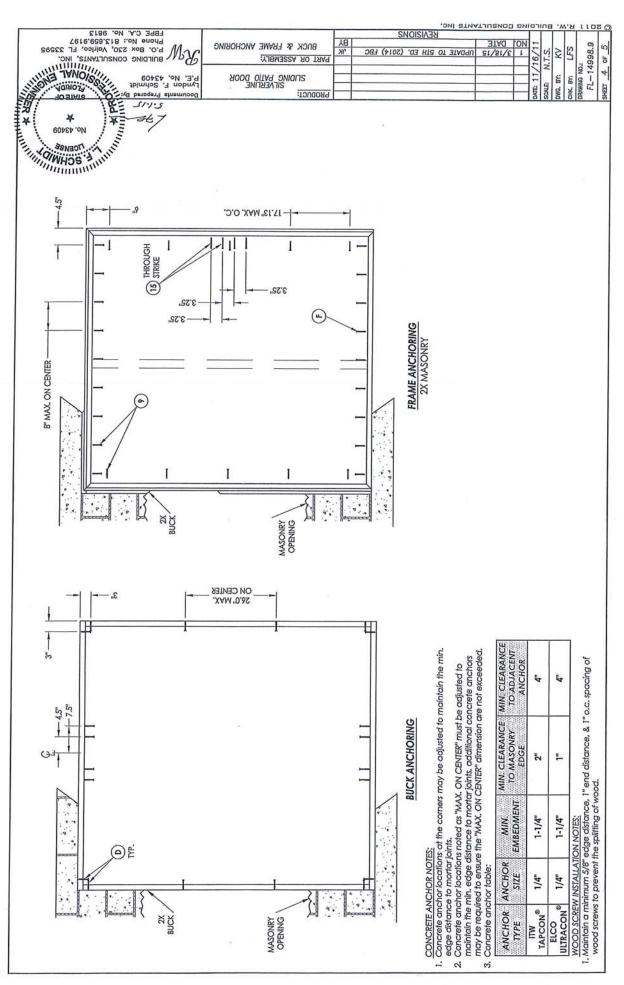
- Product anchors shall be as listed and spaced as shown on details. Anchor embedment to base material shall be beyond wall dressing or stucco. d
- When used in the "HVHz" this product complies with section 1626 of the Florida Building Code and does not require an impact resistant covering. 3
- When used in areas outside of the "HVH2" requiring wind bome debris protection this product complies with Section 1609.1.2 of the FBC and does not require an impact resistant covering. This product meets missile level "D" and includes Wind Zone 4 as defined in ASTM E1996 and Section 1609.1.2.2 of the FBC.
- For 2x stud framing construction, anchoring of these units shall be the same as that shown for 2x buck masonry construction. 5
- Site conditions that deviate from the details of this drawing require further engineering analysis by a licensed engineer or registered architect.
- This product meets water infiltration requirements for "HVHZ", 1

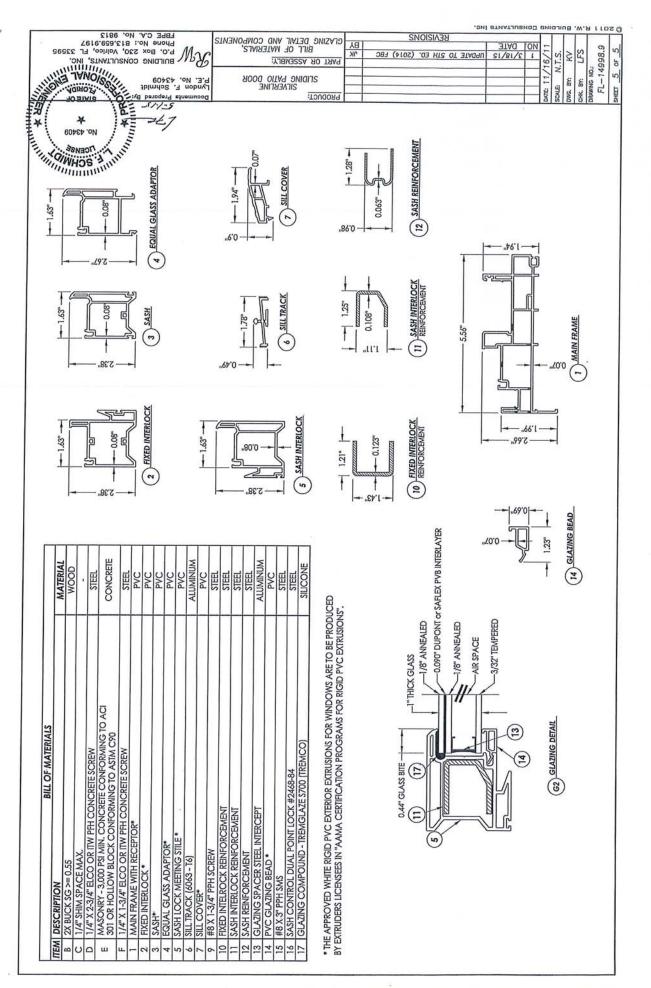
	TABLE OF CONTENTS
SHEET #	DESCRIPTION
	Typical elevation, design pressures & general notes
2	Horizontal cross sections
က	Vertical cross sections
4	Buck and frame anchoring
5	Bill of materials, glazing detail and components

2 0
PANEL DIMENSION 36.5" X 77.5"









Business & Professional Regulation



BCIS Home | Log In | User Registration | Hot Topics | Submit Surcharge | Stats & Facts | Publications | FBC Staff | BCIS Site Map | Links |





Product Approval Menu > Product or Application Search > Application List > Application Detail

Application Type Code Version Application Status FL14998-R2

Revision 2014

Approved

Comments

Archived

Product Manufacturer

Address/Phone/Email

Silverline Building Products Corp.

One Silverline Drive

North Brunswick, NJ 08902 (800) 234-4228 Ext 4644 Jonberrian@slbp.com

Authorized Signature

Vivian Wright

rickw@rwbldgconsultants.com

Technical Representative Address/Phone/Email

Quality Assurance Representative

Address/Phone/Email

Category

Subcategory

Exterior Doors

Sliding Exterior Door Assemblies

Compliance Method

Evaluation Report from a Florida Registered Architect or a Licensed

Florida Professional Engineer

Lyndon F. Schmidt, P.E.

☑ Evaluation Report - Hardcopy Received

Florida Engineer or Architect Name who developed

the Evaluation Report

PE-43409

Quality Assurance Entity

Quality Assurance Contract Expiration Date

Validated By

Window and Door Manufacturers Association-QA

08/03/2021

Ryan J. King, P.E.

☑ Validation Checklist - Hardcopy Received

Certificate of Independence

FL14998 R2 COI CERTIFICATE OF INDEPENDENCE.pdf

Referenced Standard and Year (of Standard)

Standard

AAMA/WDMA/CSA101/I.S.2/A440

AAMA/WDMA/CSA101/I.S.2/A440

ASTM E1886 ASTM E1996

TAS 201, 202, 203

Year

26 2017

Sections from the Code

Certified By

Equivalence of Product Standards

Product Approval Method

Method 1 Option D

Date Submitted Date Validated Date Pending FBC Approval

05/01/2015 05/01/2015 05/09/2015 06/23/2015

Date Approved

FL#	Model, Number or Name	Description
14998.1	a. Series 5500/5700 Model 5502/5702	Extruded PVC Sliding Patio Door - (XO or OX configuration up to a nominal 6'0 x 8'0)
Impact Resista Design Pressur Other: See INST	se outside HVHZ: Yes nt: No e: N/A 14998.1 for Design Pressure Ratings, an itations, installation instructions and	Installation Instructions FL14998 R2 II Inst 14998.1.pdf Verified By: Lyndon F. Schmidt, P.E. 43409 Created by Independent Third Party: Yes Evaluation Reports FL14998 R2 AE Eval 14998.1.pdf Created by Independent Third Party: Yes
14998.2	b. Series 5500/5700 Model 5502/5702	Extruded PVC Sliding Patio Door with Nailing Fin - (XO or O. configuration - up to a nominal 6'0 x 6'8)
Impact Resistar Design Pressure Other: See INST	e outside HVHZ: Yes nt: No e: N/A 14998.2 for Design Pressure Ratings, an tations, installation instructions and	Installation Instructions FL14998 R2 II Inst 14998.2.pdf Verified By: Lyndon F. Schmidt, P.E. 43409 Created by Independent Third Party: Yes Evaluation Reports FL14998 R2 AE Eval 14998.2.pdf Created by Independent Third Party: Yes
14998.3	c. Series 5800 Model 5802	Extruded Vinyl Sliding Patio Door with Nailing Fin - (XO or C Configuration)
Impact Resistan Design Pressure Other: See INST	e outside HVHZ: Yes t: No : N/A (4998.3 for Design Pressure Ratings, any ations, installation instructions and	Installation Instructions FL14998 R2 II Inst 14998.3.pdf Verified By: Lyndon F. Schmidt, P.E. 43409 Created by Independent Third Party: Yes Evaluation Reports FL14998 R2 AE Eval 14998.3.pdf Created by Independent Third Party: Yes
14998.4	d. Series 5800 Model 5802 HD	Extruded Vinyl "HD Reinforced" Sliding Patio Door with Nailing Fin - (XO or OX Configuration)
Impact Resistant Design Pressure: Other: See INST 1	outside HVHZ: Yes : No	Installation Instructions FL14998 R2 II Inst 14998.4.pdf Verified By: Lyndon F. Schmidt, P.E. 43409 Created by Independent Third Party: Yes Evaluation Reports FL14998 R2 AE Eval 14998.4.pdf Created by Independent Third Party: Yes
4998.5	e. Series 5800 Model 5802 HD	Extruded Vinyl "HD Reinforced" Sliding Patio Door without Nailing Fin - (XO or OX Configuration)
mpact Resistant: Design Pressure: Other: See INST 14	outside HVHZ: Yes No	Installation Instructions FL14998 R2 II Inst 14998.5.pdf Verified By: Lyndon F. Schmidt, P.E. 43409 Created by Independent Third Party: Yes Evaluation Reports FL14998 R2 AE Eval 14998.5.pdf Created by Independent Third Party: Yes
1998.6	f. "WeatherStopper™" Series 5800 Model 5802	Extruded Vinyl "Impact" Sliding Patio Door with Nailing Fin - (XO or OX Configuration)
mpact Resistant: esign Pressure: N	outside HVHZ: Yes Yes	Installation Instructions FL14998 R2 II Inst 14998.6.pdf Verified By: Lyndon F. Schmidt, P.E. 43409 Created by Independent Third Party: Yes Evaluation Reports

additional use limital product particulars.	tions, installation instructions and	FL14998 R2 AE Eval 14998.6.pdf Created by Independent Third Party: Yes
14998.7	g. "WeatherStopper™" Series 5800 Model 5802	Extruded Vinyl "Impact" Sliding Patio Door without Nailing Fin - (XO or OX Configuration)
Impact Resistant: Design Pressure: I Other: See INST 14	outside HVHZ: Yes Yes	Installation Instructions FL14998 R2 II Inst 14998.7.pdf Verified By: Lyndon F. Schmidt, P.E. 43409 Created by Independent Third Party: Yes Evaluation Reports FL14998 R2 AE Eval 14998.7.pdf Created by Independent Third Party: Yes
14998.8	h. "WeatherStopper™" Series 5800 Model 5802	Extruded Vinyl "Impact" Sliding Patio Door with Nailing Fin (XO or OX Configuration)
Limits of Use Approved for use i Approved for use of Impact Resistant: Design Pressure: N Other: See INST 149 additional use limitati product particulars.	outside HVHZ: Yes Yes	Installation Instructions FL14998 R2 II Inst 14998.8.pdf Verified By: Lyndon F. Schmidt, P.E. 43409 Created by Independent Third Party: Yes Evaluation Reports FL14998 R2 AE Eval 14998.8.pdf Created by Independent Third Party: Yes
14998.9	i. "WeatherStopper™" Series 5800 Model 5802	Extruded Vinyl "Impact" Sliding Patio Door without Nailing Fin - (XO or OX Configuration)
	utside HVHZ: Yes Yes	Installation Instructions FL14998 R2 II Inst 14998.9.pdf Verified By: Lyndon F. Schmidt, P.E. 43409 Created by Independent Third Party: Yes Evaluation Reports FL14998 R2 AE Eval 14998.9.pdf Created by Independent Third Party: Yes
4998.10	j. Series 5800 Model 5802 HD	Extruded Vinyl "HD Reinforced" Sliding Patio Door with Nailing Fin - (XO or OX Configuration)
	utside HVHZ: Yes lo	Installation Instructions FL14998 R2 II Inst 14998.10.pdf Verified By: Lyndon F. Schmidt, P.E. 43409 Created by Independent Third Party: Yes Evaluation Reports FL14998 R2 AE Eval 14998.10.pdf Created by Independent Third Party: Yes
4998.11	k. Series 5800 Model 5802 HD	Extruded Vinyl "HD Reinforced" Sliding Patio Door without Nailing Fin - (XO or OX Configuration)
	otside HVHZ: Yes	Installation Instructions FL14998 R2 II Inst 14998.11.pdf Verified By: Lyndon F. Schmidt, P.E. 43409 Created by Independent Third Party: Yes Evaluation Reports FL14998 R2 AE Eval 14998.11.pdf Created by Independent Third Party: Yes

Back Next

Contact Us:: 2601 Blair Stone Road, Tallahassee FL 32399 Phone: 850-487-1824

The State of Florida is an AA/EEO employer. Copyright 2007-2013 State of Florida. :: Privacy Statement :: Accessibility Statement :: Refund Statement

Under Florida law, email addresses are public records. If you do not want your e-mail address released in response to a public-records request, do not send electronic mail to this entity. Instead, contact the office by phone or by traditional mail. If you have any questions, please contact 850.487.1395. *Pursuant to Section 455.275 (1), Florida Statutes, effective October 1, 2012, licensees licensed under Chapter 455, F.S. must provide the Department with an email address if they have one. The emails provided may be used for official communication with the licensee. However email addresses are public record. If you do not wish to supply a personal address, please provide the Department with an email address which can be made available to the public. To determine if you are a licensee under Chapter 455, F.S., please . click <a href="https://example.com/heres/beartment/beartm

Product Approval Accepts:

Credit Card

Safe

securitymetrics



R W Building Consultants, Inc.

Consulting and Engineering Services for the Building Industry P.O. Box 230 Valrico, FL 33595 Phone 813.659.9197

Florida Board of Professional Engineers Certificate of Authorization No. 9813

Product Evaluation Report

Report No .:

FL-14998.8

Date:

April , 2015

Product Category	Sub Category	Manufacturer	Product Name
Exterior Doors	Sliding Exterior Door Assemblies	Silverline Building Products 1 Silverline Drive North Brunswick, NJ 08902 (732) 435-1000	"WEATHERSTOPPER" Series 5800 - Model 5802 Extruded Vinyl Sliding Patio Door w/ Nailing Fin - "Impact"

Scope:

Product Evaluation report issued by R W Building Consultants, Inc. & Lyndon F. Schmidt, P.E. (System ID # 1998) for Silverline Building Products, based on Rule Chapter No. 61G20-3, Method 1D of the State of Florida Product Approval, Department of Business & Professional Regulation.

RW Building Consultants and Lyndon F. Schmidt, P.E. do not have nor will acquire financial interest in the company manufacturing or distributing the product or in any other entity involved in the approval process of the product named

Limitations:

- 1. This product has been evaluated and is in compliance with the 5th Edition (2014) Florida Building Code (FBC) structural requirements including the "High Velocity Hurricane Zone" (HVHZ).
- 2. Product anchors shall be as listed and spaced as shown on details. Anchor embedment to base material shall be beyond wall dressing or stucco.
- 3. When used in the "HVHZ" this product complies with Section 1626 of the Florida Building Code and does not require an impact resistant covering.
- 4. When used in areas outside of the "HVHZ" requiring wind borne debris protection this product complies with Section 1609.1.2 of the FBC and does not require an impact resistant covering. This product meets missile level "D" and includes Wind Zone 4 as defined in ASTM E1996 and Section 1609.1.2.2 of the FBC.
- 5. For 2x stud framing construction, anchoring of these units shall be the same as that shown for 2x buck masonry construction. Increase anchor length to account for sheathing or wall covering.
- 6. Site conditions that deviate from the details of drawing FL-14998.8 require further engineering analysis by a licensed engineer or registered architect.
- 7. This product meets water infiltration requirements for "HVHZ".
- 8. See drawing FL-14998.8 for size and design pressure limitations.

Supporting Documents:

1.	Test Report No.
	TEL 01410070

Test Standard TAS 201, 202, 203-94 Testing Laboratory

Signed by

Testing Evaluation Lab., Inc. Lyndon F. Schmidt, P.E.

Miami-Dade NOA

14-0423.16

Materials

11-0624.01

PVB Interlayer - Saflex (Eastman Chemical Co.)

PVB Interlayer - Dupont Butacite

3. Drawing No. No. FL-14998.8 Prepared by

RW Building Consultants, Inc. (CA #9813)

4. Calculations

5. Quality Assurance

Certificate of Participation issued by Window and Door Manufacturers
Association, certifying that Silverline Building Products is manufacturing products within a quality assurance program that complies with ISO/IEC 17020 and Guide 53.

Signed & Sealed by

Lyndon F. Schmidt, P.E. Signed & Sealed by

Lyndon F. Schmidt, P.E.

Lyndon F. Schmidt, P.E. FL PE No. 43409 5/1/2015

Sheet 1 of 1

Silver Line by Andersen windows. Doors

FRPE C.A. No. 9813
Phone No.: 813 6295
Phone No.: 813 6295
Phone No.: 813 6295
Phone No.: 813 6295
Phone No.: 914 6295
Phone No.: 914 6295
Phone No.: 9813

167

75" MAX O.A. FIN WIDTH - 72" MAX. FRAME WIDTH

"WEATHERSTOPPER" SERIES 5800 - MODEL 5802 EXTRUDED VINYL SLIDING PATIO DOOR W/ NAILING FIN "IMPACT"

GENERAL NOTES

- , This product has been evaluated and is in compilance with the 5th Edition (2014) Rorida Building Code(FBC) structural requirements including the "High Velocity Hurricane Zone" (HVHZ)
- Product anchors shall be as listed and spaced as shown on details, Anchor embedment to base material shall be beyond wall dressing or stucco.

×

80.5" MAX, FRAME HEIGHT

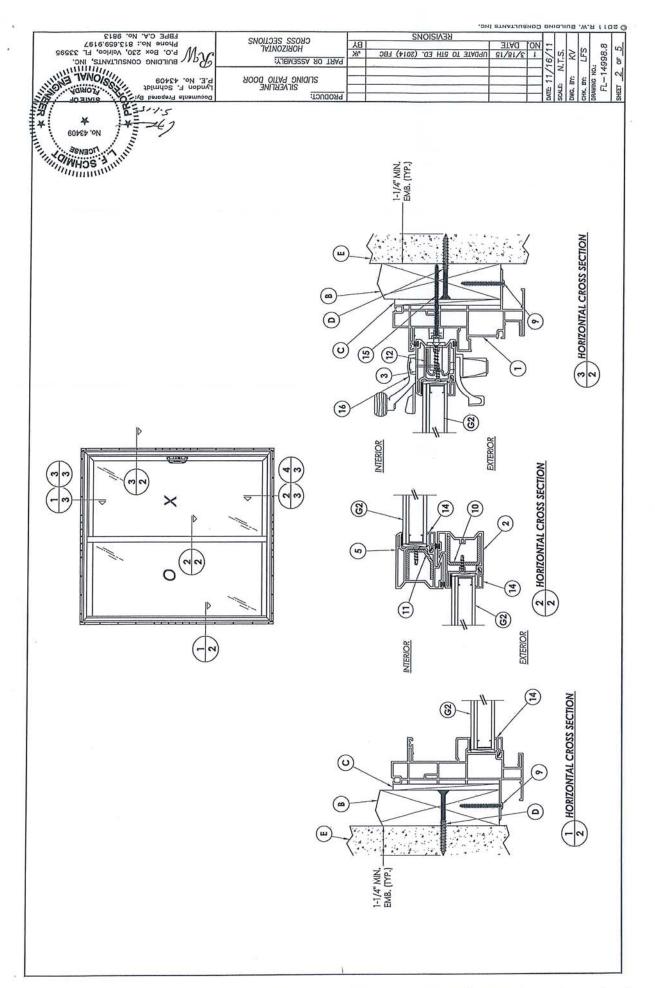
83.5" MAX, O.A, FIN HEIGHT

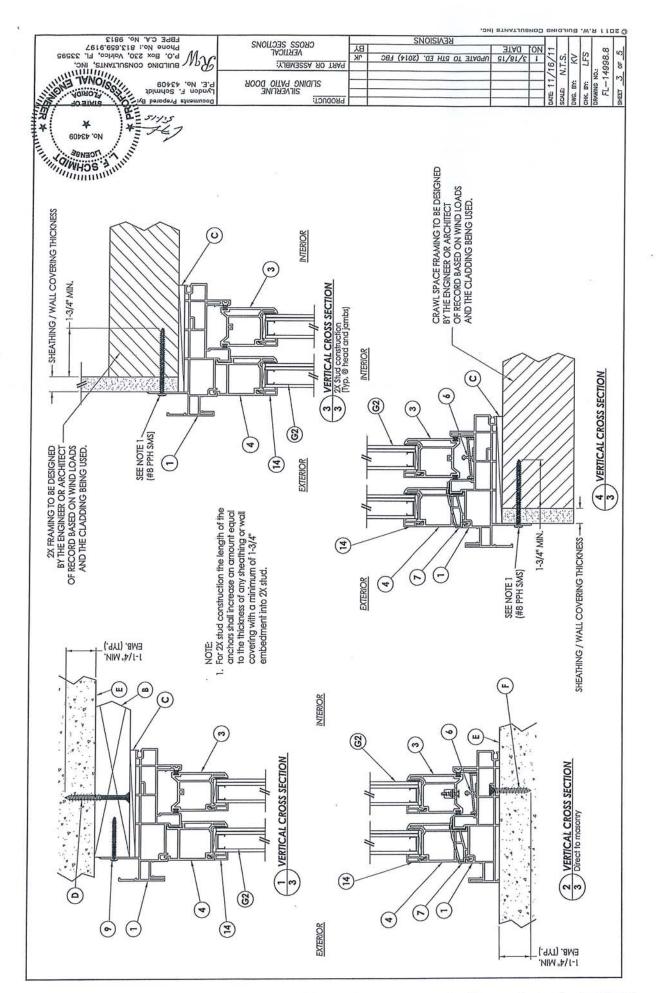
- When used in the "HVH2" this product compiles with section 1626 of the Florida Building Code and does not require an impact resistant covering.
- 4. When used in areas outside of the "HVHZ" requiring wind bome debris protection this product compiles with Section 1609.1.2 of the FBC and does not require an impact resistant covering. This product meets missile level "D" and includes Wind Zone 4 as defined in ASTM E1996 and Section 1609.1.2.2 of the FBC.
- 5. For 2x stud framing construction, anchoring of these units shall be the same as that shown for 2x buck masonry construction, increase anchor length to account for sheathing or wall covering.
- Site conditions that deviate from the details of this drawing require further engineering analysis by a licensed engineer or registered architect.
- This product meets water infiltration requirements for "HVHZ".

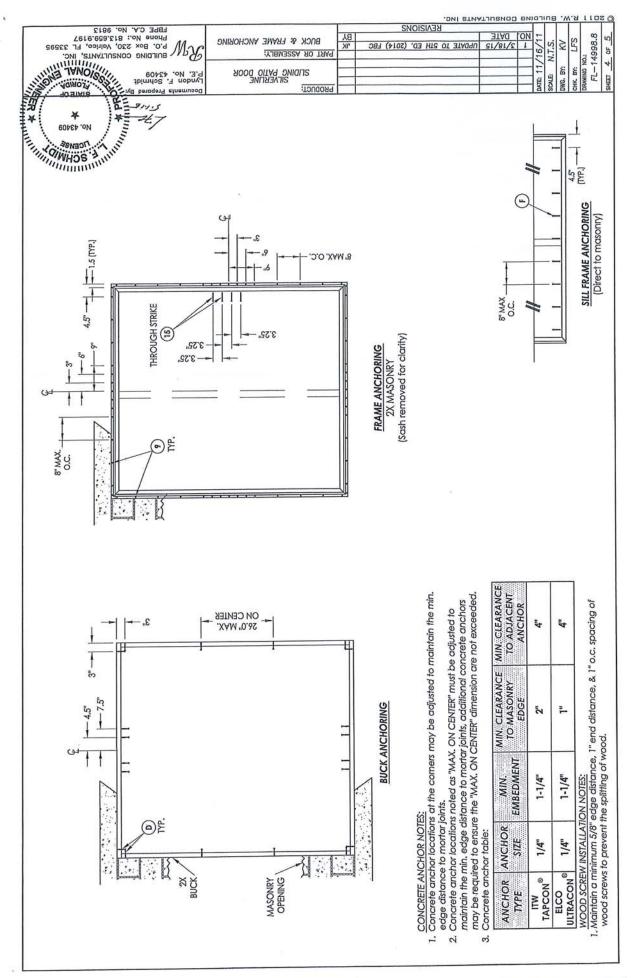
	TABLE OF CONTENTS
SHEET#	DESCRIPTION
_	Typical elevation, design pressures & general notes
2	Horizontal cross sections
60	Vertical cross sections
4	Buck and frame anchoring
5	Bill of materials, glazing detail and components

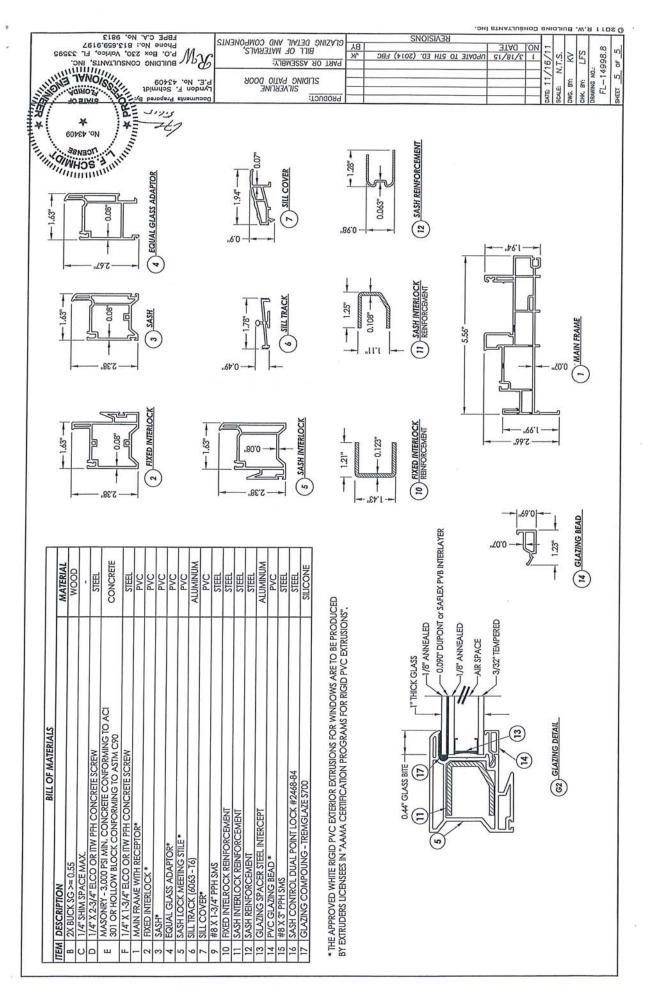
-50.0	+50.0	G 2	31.5"×72.75"	36.5" X 77.5"	75.0" X 83.5"
NEGATIV	POSITIVE NEGATIV	7		DIMENSION	DIMENSION
SSUKE (PS	DESIGN PRESSURE (PS	GLASS	0,00	PANEL	FIN
12.00				A VIII	****

SF)





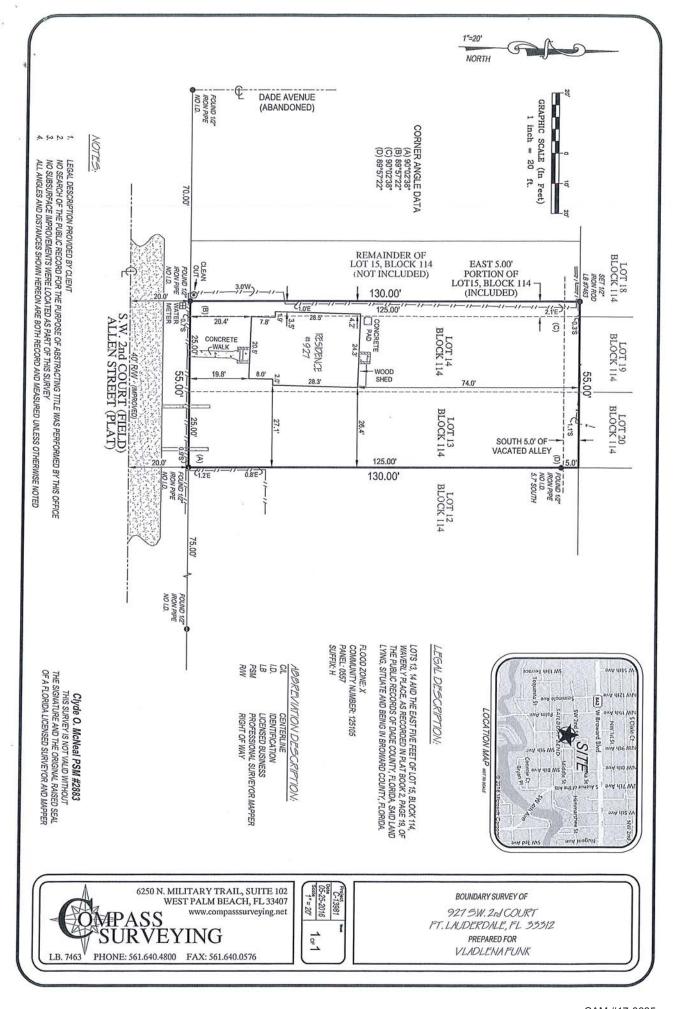


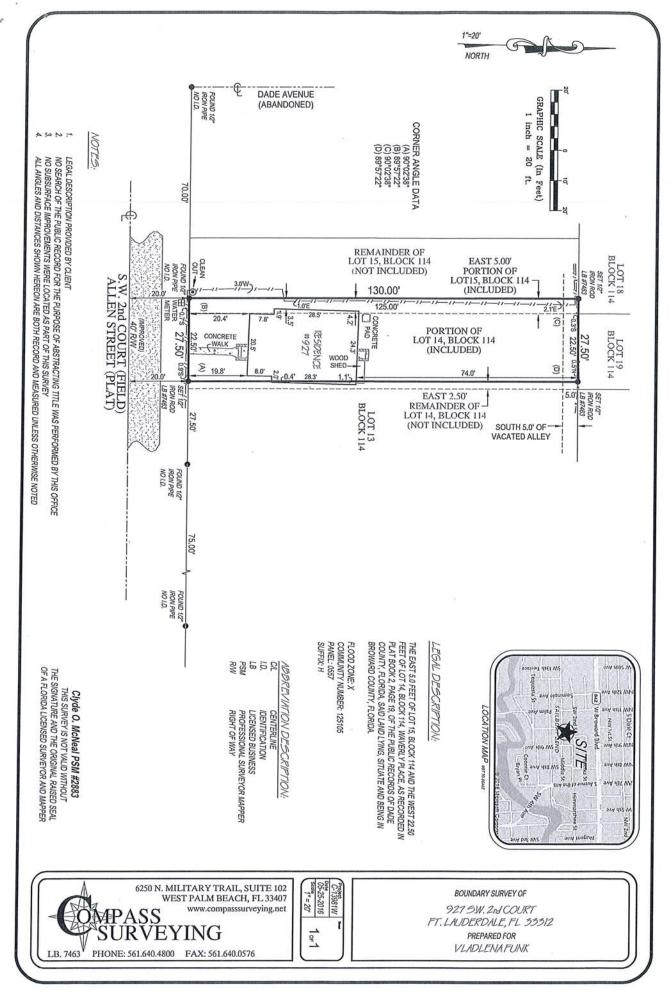


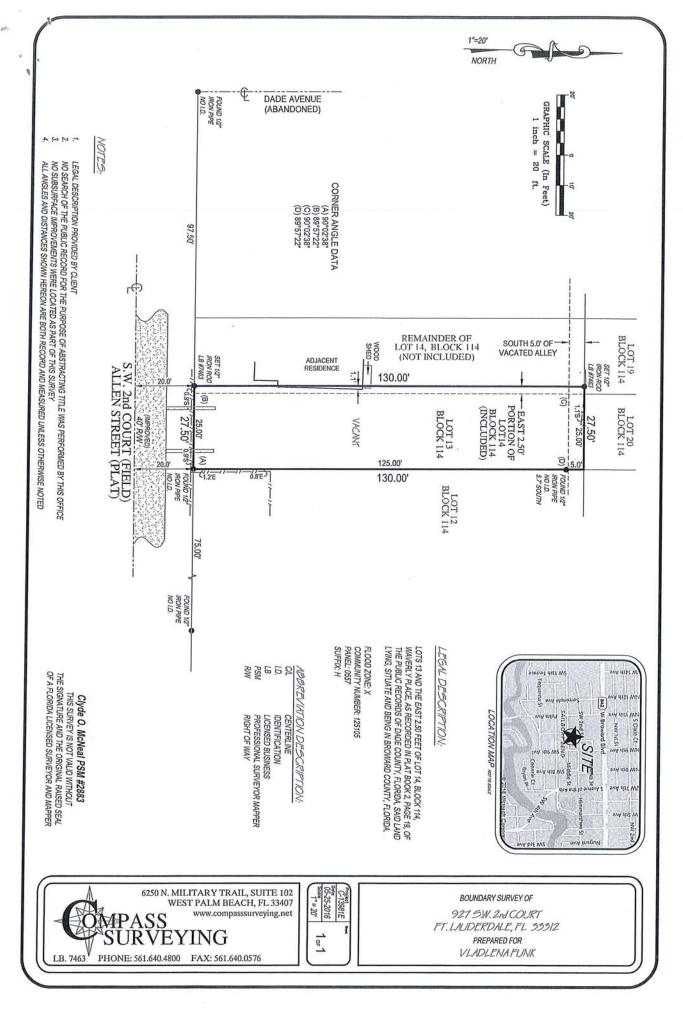
LOTS 13, 14 AND THE EAST FIVE FEET OF LOT 15, BLOCK 114, WAVERLY PLACE, ACCORDING TO THE PLAT THEREOF, AS RECORDED IN PLAT BOOK 2, PAGE 19 OF THE PUBLIC RECORDS OF DADE COUNTY, FLORIDA, SAID LAND SITUTATE, LYING AND BEING IN BROWARD COUNTY, FLORIDA, AND THE SOUTH 1/2 OF THE VACANT ALLEY LYING SOUTH OF SAID LOTS OF BLOCK 114

Property Address: 927 SW 2 COURT FT LAUDERDALE, FL 33306

Parcel ID No. 5042 09 09 1540







DEMOLITION

PHOTOS OF BUILDING TO BE DEMOLISHED





Figure 1 Front View of Existing House to be Demolished

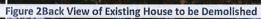








Figure 4 Right Side View of Existing House to be Demolished

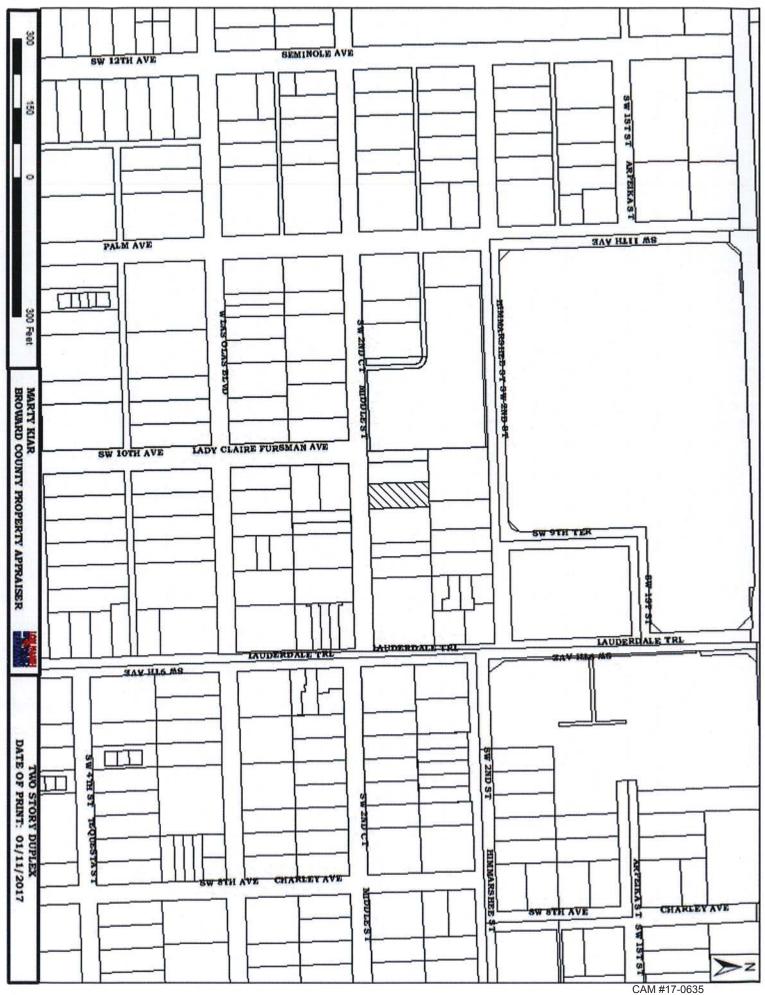


Exhibit 1 Page 104 of 149

SITE AERIAL 2 SUBJECT PROPERTY 927 SW 2nd Ct 4 © 2016 Google

PHOTOS OF BUILDINGS ADJACENT TO THE SUBJECT SITE




Figure 1 Property 1



Figure 2 Property 2




Figure 3 Property 3




Figure 4 Property 4


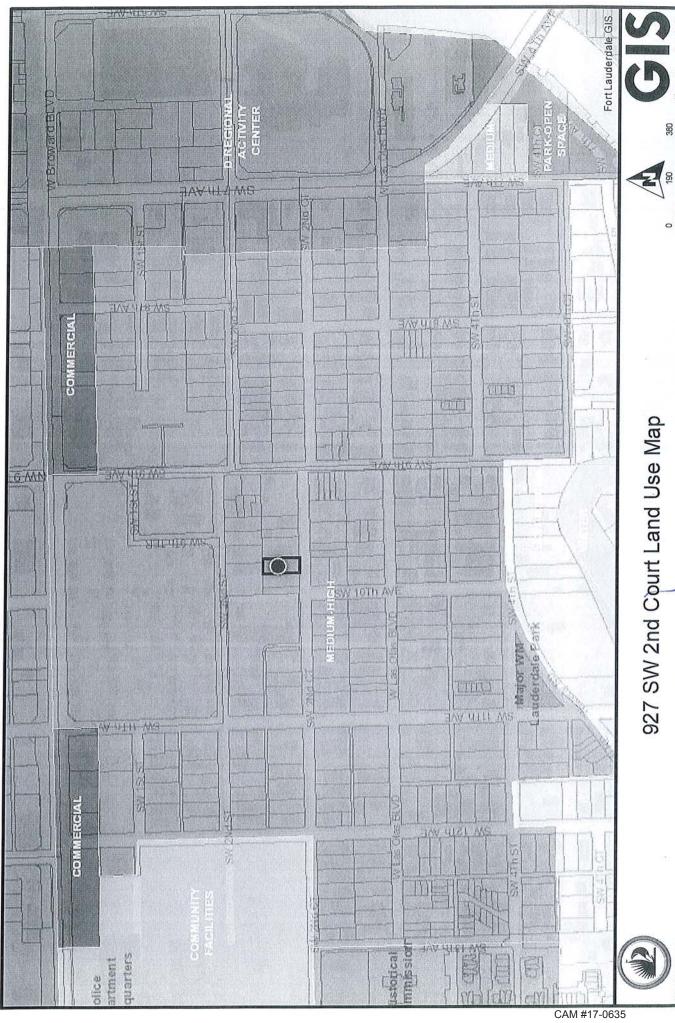


Figure 5 Property 5



CAM #17-0635 Exhibit 1 Page 108 of 149

CITY OF FORT LAUDERDALE
Map Created by Property Reporter GIS

Ret For Lauderdale

.

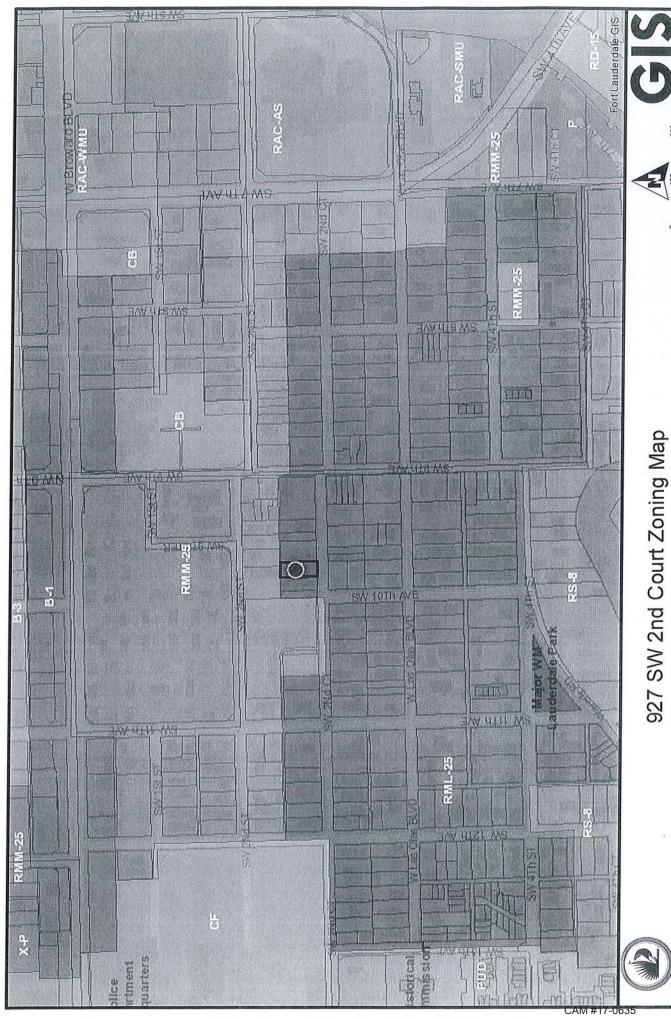
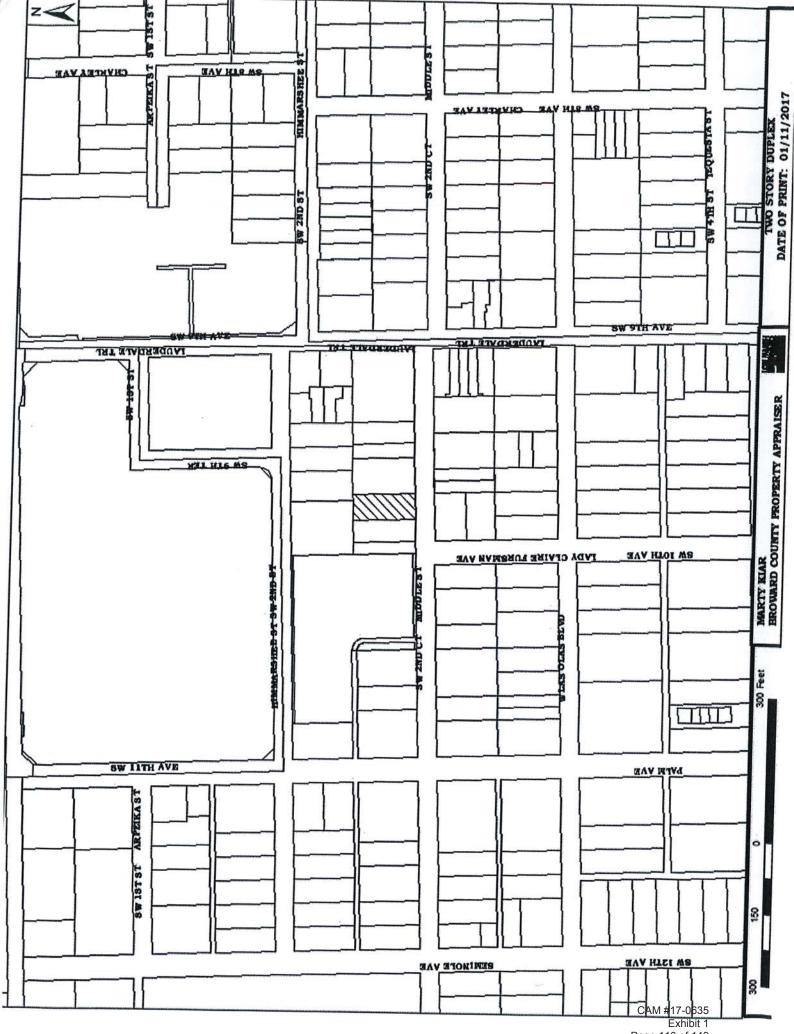


Exhibit 1 Page 109 of 149

Map Created by Property Reporter GIS

Printed on: 11/23/2016



Page 110 of 149



Contract/Proposal

L CORTES CONSTRUCTION SERVICES LLC

STATE CERTIFIED GENERAL CONTRACTORS

General Contractor CGC1521716 – Roofing Contractor CCC1330296 18786 NW 79th way Hialeah FL. 33015 PH: (305) 454-3894 Fax: (305) 200-1352

E-mail: lcroofing@yahoo.com

August 2, 2016

NJ Thomson, INC % Astra 75 N Woodward Ave #86007 Tallahassee, Fl. 32313 Requested By: Emerson Javier

Job Site: 927 SW 2 Ct

Ft. Lauderdale, Fl. 33312

Phone: (954) 649-1275

Scope of Work:

Build two story townhouses Approximate 2,400 sq. ft.

Two car garage approximate 400 sq.ft

TO OWNER: This contract is void unless is stamped. The contractor has 180 days to obtain permit and 180 days to complete the job. Construction Industries Recovery Fund: Payment be available from the construction industries recovery funds, if you lose money on project performed under contract. Where the loss results from specified violations of the Florida Law by The State Licensed Contractor. For more information about recovery funds and filling a claim, contact The Florida Construction Industry Licensed Board at the following telephone and address: Construction industries Recovery Funds: Payment be available from the construction Industries recovery funds if you lose money department of Professional Regulations, Construction Industry Licensed Board, 1940 N. Monroe Street, Tallahassee, Fl. 32399 Ph: 904-272-6538 We propose hereby to furnish material and labor-complete in accordance with the above specifications for the sum of $\$340,\!000.00$ All material is guaranteed to be as specified. All work to be completed in workmanlike manner according practices. Any alteration or deviation from above specifications involving extra costs will be executed only upon written orders and will become an extra charge over the estimate. All agreements contingent upon strikes, accidents or delays beyond our control. Owner to carry fire, tornado and necessary insurance. Our workers are fully covered by Workmen's Compensation Insurance Authorized Signature Note: This proposal may be withdraw by us, if not accepted within: Acceptance of proposal - The above prices, Specifications and conditions are satisfactory and hereby accepted. You are to do the work as specified. Payment will be made as outlined above. This Proposal is hereby converted to a contract. Signature: Signature: Date of Acceptance _



Environmental Protection and Growth Management Department PLANNING AND DEVELOPMENT MANAGEMENT DIVISION

1 North University Drive, Building A, Suite 102 Plantation, Florida 33324 954-357-6666 FAX 954-357-6521

Broward County Environmental Review Approval Certificate

Block:

Issue Date: 11/3/2016

ER Review #: 000400887

Title of Drawings: NEW 2-STORY DUPLEX UNITS A & B

Project#: N/A

Plan Last Revision Date: 9/29/2016

Bldg Dept Jurisdiction: Fort Lauderdale

Legal Description: Plat Name: WAVERLY PLACE

Address: 927 SW 2 CT B, Fort Lauderdale, Fl. 33312

Construction Type: New Construction

This approval is issued in accordance with Sec. 27.66 of the Broward County Natural Resource Protection Code. This approval is specific for the plans and description described on this approval, any changes in footprint, Lot #, or bedrooms or use will require a new approval.

Lot: 13-15

APPROVED

NO DEWATERING PERMITTED - CONTAMINATION In accordance with Section 37-353 of the Broward County Natural Resource Protection Code, dewatering operations shall not be conducted without approval from the Broward County Pollution Prevention, Remediation & Air Quality Division.

WARNING NOTIFICATION TO THE PLANNING AND DEVELOPMENT MANAGEMENT DIVISION IS REQUIRED WITHIN TEN (10) WORKING DAYS AFTER ISSUANCE OF A BUILDING PERMIT, A CERTIFICATE OF OCCUPANCY, A TEMPORARY CERTIFICATE OF OCCUPANCY, CERTIFICATE OF COMPLETION, FINAL INSPECTION OR ANY OTHER ACTION THAT ALLOWS OCCUPANCY OF THE BUILDING OR FACILITY. THE BUILDING DEPARTMENT IS REQUIRED TO ELECTRONICALLY UPDATE BUILDING PERMIT AND CO DATA ONLINE AT

HTTPS://DMDWEB.BROWARD.ORG/DMDWEB/LOGIN.ASPX

COMMENTS NEW CONSTRUCTION OF DUPLEX UNIT B

STATEMENT OF RESPONSIBILITIES REGARDING ASBESTOS REQUIRED

A Statement of Responsibility Regarding Asbestos is required and an asbestos survey may be required. Please go to www.broward.org/ePermits and select "Asbestos- Statement of Responsibility" under "Permits A to Z". Failure to comply with the asbestos regulation requirements may subject the owner or operator to substantial penalties. NOTE: This is a required Notification and not a Permit.



Environmental Protection and Growth Management Department PLANNING AND DEVELOPMENT MANAGEMENT DIVISION

1 North University Drive, Building A, Suite 102 Plantation, Florida 33324 954-357-6666 FAX 954-357-6521

Broward County Transportation Concurrency Satisfaction Certificate

* Please note that this approval does not constitute Environmental Review Approval. You will still need the Environmental Approval Certificate to submit to the Building Department.

Issue Date: 11/03/2016 DR Review #: 0047305

Application Number: 000400887

Title of Drawings: NEW 2-STORY DUPLEX UNITS A & B Project#: N/A

Plan Last Revision Date: 9/29/2016 Bldg Dept Jurisdiction: Fort Lauderdale

Legal Description: Plat Name: WAVERLY PLACE
Plat Number: Book: 2 Page: 19 Lot: 13-15 Block:

Address: 927 SW 2 CT B, Fort Lauderdale, Fl. 33312

Construction Type: New Construction

This approval is issued in accordance with Sec. 27.66 of the Broward County Natural Resource Protection Code. This approval is specific for the plans and description described on this approval. Any changes in footprint, Lot #, or bedrooms or use will require a new approval.

Development Review

BUILDING OFFICIAL: Broward County Planning & Development Management Division impact and/or transportation concurrency fees have been satisfied/paid for NEW CONSTRUCTION OF DUPLEX UNIT B

Receipt# 0047305

TRANSPORTATION CONCURRENCY SATISFACTION: Certificate is hereby issued

*Any revision to these plans requires a new development review by the division.



Environmental Protection and Growth Management Department PLANNING AND DEVELOPMENT MANAGEMENT DIVISION

1 North University Drive, Building A, Suite 102 Plantation, Florida 33324 954-357-6666 FAX 954-357-6521

Broward County Transportation Concurrency Satisfaction Certificate

* Please note that this approval does not constitute Environmental Review Approval. You will still need the Environmental Approval Certificate to submit to the Building Department.

Issue Date: 11/03/2016 DR Review #: 0047304

Application Number: 000400884

Title of Drawings: NEW 2-STORY DUPLEX UNITS A & B Project#: N/A

Plan Last Revision Date: 9/29/2016 Bldg Dept Jurisdiction: Fort Lauderdale

Legal Description: Plat Name: WAVERLY PLACE

Plat Number: Book: 2 Page: 19 Lot: 13-15 Block: 114

Address: 927 SW 2 CT A, Fort Lauderdale, Fl. 33312

Construction Type: New Construction

This approval is issued in accordance with Sec. 27.66 of the Broward County Natural Resource Protection Code. This approval is specific for the plans and description described on this approval. Any changes in footprint, Lot #, or bedrooms or use will require a new approval.

Development Review

BUILDING OFFICIAL: No Impact/Concurrency Fees Due to Broward County Planning & Development Management Division NEW CONSTRUCTION OF DUPLEX UNIT A

Receipt# 0047304

TRANSPORTATION CONCURRENCY SATISFACTION: Certificate is hereby issued

*Any revision to these plans requires a new development review by the division.



Environmental Protection and Growth Management Department PLANNING AND DEVELOPMENT MANAGEMENT DIVISION

1 North University Drive, Building A, Suite 102 Plantation, Florida 33324 954-357-6666 FAX 954-357-6521

Broward County Environmental Review Approval Certificate

Issue Date: 11/3/2016

Title of Drawings: NEW 2-STORY DUPLEX UNITS A & B Project#: N/A

Plan Last Revision Date: 9/29/2016

Bldg Dept Jurisdiction: Fort Lauderdale

ER Review #: 000400884

Legal Description: Plat Name: WAVERLY PLACE Lot: 13-15 Block: 114

Address: 927 SW 2 CT A, Fort Lauderdale, Fl. 33312

Construction Type: New Construction

This approval is issued in accordance with Sec. 27.66 of the Broward County Natural Resource Protection Code. This approval is specific for the plans and description described on this approval, any changes in footprint, Lot #, or bedrooms or use will require a new approval.

APPROVED

NO DEWATERING PERMITTED - CONTAMINATION In accordance with Section 37-353 of the Broward County Natural Resource Protection Code, dewatering operations shall not be conducted without approval from the Broward County Pollution Prevention, Remediation & Air Quality Division.

WARNING NOTIFICATION TO THE PLANNING AND DEVELOPMENT MANAGEMENT DIVISION IS REQUIRED WITHIN TEN (10) WORKING DAYS AFTER ISSUANCE OF A BUILDING PERMIT, A CERTIFICATE OF OCCUPANCY, A TEMPORARY CERTIFICATE OF OCCUPANCY, CERTIFICATE OF COMPLETION, FINAL INSPECTION OR ANY OTHER ACTION THAT ALLOWS OCCUPANCY OF THE BUILDING OR FACILITY. THE BUILDING DEPARTMENT IS REQUIRED TO ELECTRONICALLY UPDATE BUILDING PERMIT AND CO DATA ONLINE AT

HTTPS://DMDWEB.BROWARD.ORG/DMDWEB/LOGIN.ASPX

COMMENTS NEW CONSTRUCTION OF DUPLEX UNIT A

STATEMENT OF RESPONSIBILITIES REGARDING ASBESTOS REQUIRED A Statement of Responsibility Regarding Asbestos is required and an asbestos survey may be required. Please go to www.broward.org/ePermits and select "Asbestos- Statement of Responsibility" under "Permits A to Z". Failure to comply with the asbestos regulation requirements may subject the owner or operator to substantial penalties. NOTE: This is a required

Notification and not a Permit.

If a building permit is not applied for within 30 days of the Environmental Review Approval, plans must be re-submitted to the Planning and Development Management Division for re-evaluation.

Environmental Reviewer Name: Scott Strauss



September 16, 2016

Astra Management Inc. 75 N Woodward Avenue Tallahassee, Fl. 32313

Proposed Demolition: 927 Middle Street. Fort Lauderdale.

After a review of our facilities within the above referenced areas, we would like to inform you that Teco Peoples Gas has no active service lines to said property.

If you are planning to excavate the surrounding area of the work site, please contact Sunshine State One Call of Florida by <u>dialing 811</u> at least 48 hours in advance, there might be other underground utilities. By contacting SSOCOF, the risk of personal injury and property damage can be reduced. You can get the latest information on SSOCOF by visiting their web site at www.callsunshine.com.

Should you have any additional questions concerning the above, please contact me at 305-957-3857, extension 77247.

Sincerely,

Molern de Heng Tinos Yolande Hong Ting for

Jesus Vega

Territory Manager North Miami Division Prepared by: Yolande Hong Ting

PEOPLES GAS 15779 W Dixie Hwy NORTH MIAMI, FL 33162 AN EQUAL OPPORTUNITY COMPANY

FAX 305-957-3804 HTTP://WWW.TECOENERGY.COM Priority One Air Solutions, LLC.

4326 ne 11 th. Ave.

Oakland Park, Fl. 33334

954-788-6501

Priority1air@gmail.com

www.AC-PriorityOne.com

To whom it may concern at The City of Fort Lauderdale.

Please be advised that we have a done an inspection at 927 sw 2nd ct. Fort lauderdaele, fl 33312 and certified that there are no central a/c units anywhere on this property. If you have any questions or concerns please contact our office.

Thank You, famely Mayoriulo 11/22/16



September 30, 2016

927 SW 2ND CT FORT LAUDERDALE FL 33312

Re: 927 SW 2ND CT

Effective 09/30/2016, FPL has removed the meter and disconnected the FPL service wire to the above referenced address. However, before demolishing the structure, you should_have the premises checked by a qualified individual to assure that electricity is not being supplied to the structure from any possible source. If there are any questions, or if I may be of further assistance in this matter, please contact me at the telephone number below.

Sincerely,

Latira Latimore Service Planning Clerk 954-717-2072





Site Address	927 SW 2 COURT, FORT LAUDERDALE
Property Owner	NJ THOMSON INC %ASTRA
Mailing Address	75 N WOODWARD AVE #86007 TALLAHASSEE FL 32313

ID#	5042 09 09 1540
Millage	0312
Use	01

Abbreviated WAVERLY PLACE 2-19 D LOT 13,14 & E 5 OF LOT 15 & S1/2 VAC ALLEY LYING S SAID LOTS BLK 114

The just values displayed below were set in compliance with Sec. 193.011, Fla. Stat., and include a reduction for costs of sale and other adjustments required by Sec. 193.011(8).

Property Assessment Values Click here to see 2015 Exemptions and Taxable Values as reflected on the Nov. 1, 2015 tax bill.											
Year	Land	Building	Just / Market Value	Assessed / SOH Value	Tax						
2016	\$39,340	\$134,320	\$173,660	\$173,660							
2015	\$39,340	\$110,340	\$149,680	\$109,750	\$1,578.56						
2014	\$39,340	\$99,260	\$138,600	\$108,880	\$1,587.20						

	2016 Exemptions and T	Taxable Values by Taxir	ng Authority	
	County	School Board	Municipal	Independent
Just Value	\$173,660	\$173,660	\$173,660	\$173,660
Portability	0	0	0	0
Assessed/SOH	\$173,660	\$173,660	\$173,660	\$173,660
Homestead	0	0	0	0
Add. Homestead	0	0	0	0
Wid/Vet/Dis	0	0	0	0
Senior	0	0	0	0
Exempt Type	0	0	0	0
Taxable	\$173,660	\$173,660	\$173,660	\$173,660

	ř	Sales History		
Date	Туре	Price	Book/Page or CIN	_
4/12/2016	CET-D	\$114,500	113675268	
5/25/2005	QCD	\$34,000	42098 / 719	
5/15/2000	QCD	\$100	30609 / 909	
5/15/1998	WD	\$103,300	28278 / 621	_
1/1/1994	WD	\$100	21617 / 384	_

Lai	nd Calculations	
Price	Factor	Type
\$5.50	7,152	SF
Adj. Bldg. S.I	. (Card, Sketch)	779
Units/E	Beds/Baths	1/2/1

	Special Assessments												
Fire	Garb	Light	Drain	Impr	Safe	Storm	Clean	Misc					
03													
R													
1													

FLORIDA DEPARTMENT OF STATE DIVISION OF CORPORATIONS



Detail by Entity Name

Florida Profit Corporation

NJ THOMSON, INC.

Filing Information

Document Number P16000030546

FEI/EIN Number NONE

Date Filed 04/04/2016

Effective Date 04/04/2016

State FL

Status ACTIVE

Principal Address

75 N WOODWARD AVE #86007

C/O ASTRA

TALLAHASSEE, FL 32313

Mailing Address

75 N WOODWARD AVE #86007

C/O ASTRA

TALLAHASSEE, FL 32313

Registered Agent Name & Address

BRUSK, VIVIAN

75 N WOODWARD AVE #86007

C/O ASTRA

TALLAHASSEE, FL 32313

Officer/Director Detail

Name & Address

Title PD

SHWATRZ, ALEX 75 N WOODWARD AVE #86007 C/O ASTRA TALLAHASSEE, FL 32313

Annual Reports

No Annual Reports Filed

Document Images

RESIDENTIAL ENERGY CONSERVATION CODE DOCUMENTATION CHECKLIST

Florida Department of Business and Professional Regulation Simulated Performance Alternative (Performance) Method

Applications for compliance with the 2014 Florida Building Code, Energy Conservation via the residential Simulated Performance method shall include



This checklist



A Form R405 report that documents that the Proposed Design complies with Section R405.3 of the Florida Energy Code. This form shall include a summary page indicating home address, e-ratio and the pass or fail status along with summary areas and types of components, whether the home was simulated as a worst-case orientation, name and version of the compliance software tool, name of individual completing the compliance report (1 page) and an input summary checklist that can be used for field verification (usually 4 pages/may be greater).



Energy Performance Level (EPL) Display Card (one page)



Mandatory Requirements(three pages)

Required prior to CO for the Performance Method:



Air Barrier and Insulation Inspection Component Criteria checklist (Table R402.4.1.1 - one page)

- ☐ A completed Envelope Leakage Test Report(usually one page)
- ☐ If Form R405 duct leakage type indicates anything other than "default leakage", then a completed Form R405 Duct Leakage Test Report (usually one page)

FLORIDA ENERGY EFFICIENCY CODE FOR BUILDING CONSTRUCTION

Florida Department of Business and Professional Regulation - Residential Performance Method

Project Name: New 2-Story Duplex Street: 927 SW 2nd Ct (Unit A) City, State, Zip: Fort Lauderdale , FL , 33312 Owner: Design Location: FL, Fort Lauderdale	Builder Name: Permit Office: Permit Number: Jurisdiction:
1. New construction or existing 2. Single family or multiple family 3. Number of units, if multiple family 4. Number of Bedrooms 5. Is this a worst case? 6. Conditioned floor area above grade (ft²) 7. Windows(367.6 sqft.) Description a. U-Factor: Sgl, U=0.55 367.56 ft² SHGC: SHGC=0.35 b. U-Factor: N/A ft² SHGC: c. U-Factor: N/A ft² SHGC: d. U-Factor: N/A ft² SHGC: d. U-Factor: N/A ft² SHGC: Area Weighted Average Overhang Depth: 2.000 ft. Area Weighted Average SHGC: 0.350 8. Floor Types (2356.0 sqft.) Insulation Area a. Slab-On-Grade Edge Insulation R=0.0 2356.00 ft² R= ft² C. N/A R= ft²	9. Wall Types (3224.3 sqft.) a. Concrete Block - Ext Insul, Exterior b. Concrete Block - Ext Insul, Adjacent c. N/A d. N/A d. N/A R= ft² 10. Ceiling Types (2356.0 sqft.) a. Under Attic (Vented) B. N/A c. N/A R= ft² 11. Ducts a. Sup: Attic, Ret: Attic, AH: Utility b. Sup: Attic, Ret: Attic, AH: Utility b. Central Unit c. Central Unit b. Central Unit c. Central Unit c. Central Unit c. N/A R= ft² 12. Cooling systems a. Central Unit b. Central Unit c. N/A R= ft² A 235.6 C
Glass/Floor Area: 0.156 Total Proposed Modified Total Baseline	PA33
I hereby certify that the plans and specifications covered by this calculation are in compliance with the Florida Energy Code. PREPARED BY: Lillian Gonzalez DATE: 10-31-2016 I hereby certify that this building, as designed, is in compliance with the Florida Energy Code. OWNER/AGENT: DATE: DATE:	Review of the plans and specifications covered by this calculation indicates compliance with the Florida Energy Code. Before construction is completed this building will be inspected for compliance with Section 553.908 Florida Statutes. BUILDING OFFICIAL: DATE:

- Compliance requires certification by the air handler unit manufacturer that the air handler enclosure qualifies as certified factory-sealed in accordance with R403.2.2.1.
- Compliance requires an Air Barrier and Insulation Inspection Checklist in accordance with R402.4.1.1 and an envelope leakage test report in accordance with R402.4.1.2.

				PRC	JECT							
Title: Building Owner: # of Uni Builder Permit Jurisdic Family New/Ex Comme	its: 1 Name: Office: stion: Type: Single-family cisting: New (From Plans)	х	Cond Total Wors Rotal Cross	ooms: litioned Area: Stories: et Case: te Angle: s Ventilation: de House Fan	1 No 0			Address Lot # Block/Su PlatBook Street: County: City, Stat	bDivision: : g de, Zip:	927 SV Palm B		(Unit A)
		WH-0001-31-31-31-31-31-31-31-31-31-31-31-31-31	alwa-m-in-u-	CLII	MATE							
\checkmark	Design Location	TMY Site	9	IECC Zone	Design Ter 97.5 % 2	mp 2.5 %	Int Desig Winter	0):	Heating Degree Da		esign [oisture	Daily Temp Range
	FL, Fort Lauderdale FL	_FORT_LAUD	ERDALE	1	43	91	70	75	321.5		60	Low
				BLC	ocks							
Numb	per Name	Area	Vol	ume								
1	Block1	868	8	680								
2	Block2	1488	1	4136								
				SPA	ACES							
Numb	per Name	Area	Volume	Kitchen	Occupar	nts	Bedrooms	Infil I	D Finishe	ed	Cooled	Heat
1	Living Room	365	3650	No	0		0	1	Yes		Yes	Yes
2	Dining Room	172	1720	No	0		0	1	Yes		Yes	Yes
3	Kitchen	294	2940	Yes 0			0	1 Yes		Yes		Yes
4	Bathroom 1	37	370	No	0		0	1	Yes		Yes	Yes
5	Bedroom 2	258	2451	No	1		1	1	Yes		Yes	Yes
6	Bedroom 3	247	2346.5	No	1		1	1	Yes		Yes	Yes
7	Loft	269	2555.5	No	0		0	1	Yes		Yes	Yes
8	Utility	78	741	No	0		0	1	Yes		Yes	Yes
9	Bathroom 2	42	399	No	0		0	1	Yes		Yes	Yes
10	Bathroom 3	47	446.5	No	0		0	1	Yes		Yes	Yes
11	Master Bedroom	310	2945	No	1		1	1	Yes		Yes	Yes
12	Closet HIS	32	304	No	0		0	1	Yes		Yes	Yes
13	Closet HER	59	560.5	No	0		0	1	Yes		Yes	Yes
14	Master Bathroom	146	1387	No	0		0	1	Yes		Yes	Yes
				FLC	ORS							
$\sqrt{}$	# Floor Type	Spac	е	Perimeter P	erimeter R-V	/alue	Area	Joist R-	Value	Tile	Wood	Carpet
	1 Slab-On-Grade Edge Inst	ulatio Livir	ng Room	76 ft	0		365 ft²		-	1	0	0
	2 Slab-On-Grade Edge Inst	ulatio Dinii	ng Room	58 ft	0		172 ft²	1202	-	1	0	0
	3 Slab-On-Grade Edge Inst	02000000 024	itchen	72 ft	0		294 ft ²				0	0

1											
V	#	Floor Type	Space	Perim	eter Perimeter R-Va	lue Area	Joist R-	Value	Tile	Wood	Carpet
	4 SI	ab-On-Grade Edge Insulatio	Bathroom 1	28 ft	0	37 ft²			1	0	0
	5 Sla	ab-On-Grade Edge Insulatio	Bedroom 2	66 ft	0	258 ft²			1	0	0
	6 Sla	ab-On-Grade Edge Insulatio	Bedroom 3	64 ft	0	247 ft ²		í	1	0	0
	7 Sla	ab-On-Grade Edge Insulatio	Loft	80 ft	0	269 ft²			1	0	0
	8 Slab-On-Grade Edge Insulatio 9 Slab-On-Grade Edge Insulatio 10Slab-On-Grade Edge Insulatio 11Slab-On-Grade Edge Insulatio 12Slab-On-Grade Edge Insulatio		Utility	38 ft	0	78 ft²			1	0	0
			Bathroom 2	26 ft	0	42 ft²	·		1	0	0
			Bathroom 3	28 ft	0	47 ft²			1	0	0
			Master Bedroom	70 ft	0	310 ft ²			1	0	0
			Closet HIS	24 ft	0	32 ft²		a a constant	1 0	0	0
	13SI	ab-On-Grade Edge Insulatio	Closet HER	32 ft	0	59 ft²			1	0	0
	14Sla	ab-On-Grade Edge Insulatio	Master Bathroom	62 ft	0	146 ft²			1	0	0
					ROOF						
\checkmark	#	Type Ma		oof rea	Gable Roo Area Colo		SA Tested	Emitt	Emitt Tested	Deck Insul	
	1	Hip Composit	ion shingles 248	33 ft²	0 ft² Mediu	um 0.96	No	0.9	No	0	18
					ATTIC						
\checkmark	#	Туре	Ventilation	\	/ent Ratio (1 in)	Area	RBS	IRCC			
	1	Full attic	Vented		300	2356 ft²	2356 ft² N				
					CEILING						
$\sqrt{}$	#	Ceiling Type	Space		R-Value	Area	Framing	Frac	Tı	uss Typ	е
	1	Under Attic (Vented)	Living Ro	om	30	365 ft²	0.1	1		Wood	
	2	Under Attic (Vented)	Dining Ro	om	30	172 ft²	0.1	1		Wood	
	3	Under Attic (Vented)	Kitcher	1	30	294 ft ²	0.1	1		Wood	
	4	Under Attic (Vented)	Bathroon	n 1	30	37 ft ²	0.1	1		Wood	
	5	Under Attic (Vented)	Bedroom	12	30	258 ft²	0.1			Wood	
	6	Under Attic (Vented)	Bedroom	3	30	247 ft ²	0.1			Wood	
	7	Under Attic (Vented)	Loft		30	269 ft²	0.1			Wood	
	8	Under Attic (Vented)	Utility		30	78 ft²	0.1			Wood	
	9	Under Attic (Vented)	Bathroon	12	30	42 ft²	0.1			Wood	
	10	Under Attic (Vented)	Bathroon		30	47 ft²	0.11			Wood	
	11	Under Attic (Vented)	Master Bed		30	310 ft²	0.1			Wood	
	12	Under Attic (Vented)	Closet H		30	32 ft²				Wood	
	13	Under Attic (Vented)	Master Bath		30	146 ft²	0.11 0.11				
	14	Under Attic (Vented)	Closet H		30	14011	0.1	1		Metal Wood	

					WAI	LS								
/#	Ornt	Adjacen To	it Wall Type	Space	Cavity R-Value	Wid Ft	th In	H Ft	eight In	Area	Sheathing R-Value	Framing Fraction	Solar Absor	Below Grade ⁹
_ 1	N	Exterior	Concrete Block - Ex	t Insulving Room	5	20	8	10		206.7 ft ²	0	0	0.75	0
_ 2	W	Exterior	Concrete Block - Ex	Insuiving Room	5	17	5	10		174.2 ft ²	0	0	0.75	0
_ 3	W	Exterior	Concrete Block - Ex	Installning Room	5	9		10		90.0 ft ²	0	0	0.75	0
_ 4	W	Exterior	Concrete Block - Ex	t Ins ⊞ athroom 1	5	7	5	10		74.2 ft ²	0	0	0.75	0
_ 5	S	Exterior	Concrete Block - Ex	t Ins ⊞ athroom 1	5	3	3	10		32.5 ft ²	0	0	0.75	0
_ 6	S	Exterior	Concrete Block - Ex	Insul Kitchen	5	5	2	10		51.7 ft ²	0	0	0.75	0
_ 7	W	Exterior	Concrete Block - Ex	Insul Kitchen	5	8	10	10		88.3 ft ²	0	0	0.75	0
_ 8	S	Garage	Concrete Block - Ex	Insul Kitchen	5	12	1	10		120.8 ft ²	0	0	0.75	0
_ 9	E	Exterior	Concrete Block - Ex	Insul Kitchen	5	17		10		170.0 ft ²	0	0	0.75	0
_10	E	Exterior	Concrete Block - Ext	Instalning Room	5	18	2	10		181.7 ft ²	0	0	0.75	0
_11	E	Exterior	Concrete Block - Ext	Insulving Room	5	25	6.5	10		255.4 ft ²	0	0	0.75	0
_12	Ν	Exterior	Concrete Block - Ext	InMaster Bathro	5	12	1	9	6	114.8 ft ²	0	0	0.75	0
_13	W	Exterior	Concrete Block - Ext	Instalaster Bedro	5	3	10	9	6	36.4 ft ²	0	0	0.75	0
_14	N	Exterior	Concrete Block - Ext	Instalaster Bedro	5	8	8	9	6	82.3 ft ²	0	0	0.75	0
_15	W	Exterior	Concrete Block - Ext	Instalaster Bedro	5	21		9	6	199.5 ft ²	0	0	0.75	0
_16	W	Exterior	Concrete Block - Ext	Ins@loset HIS	5	5		9	6	47.5 ft ²	0	0	0.75	0
_17	W	Exterior	Concrete Block - Ext	Insul Loft	5	12	11	9	6	122.7 ft ²	0	0	0.75	0
_18	W	Exterior	Concrete Block - Ext	InsuBedroom 2	5	12		9	6	114.0 ft ²	0	0	0.75	0
_19	W	Exterior	Concrete Block - Ext	Ins@athroom 2	5	8		9	6	76.0 ft ²	0	0	0.75	0
_20	W	Exterior	Concrete Block - Ext	Ins@athroom 3	5	8		9	6	76.0 ft ²	0	0	0.75	0
_21	S	Exterior	Concrete Block - Ext	Ins@athroom 3	5	7	1	9	6	67.3 ft ²	0	0	0.75	0
_22	S	Exterior	Concrete Block - Ext	InsuBedroom 3	5	3		9	6	28.5 ft ²	0	0	0.75	0
_23	W	Exterior	Concrete Block - Ext	InsuBedroom 3	5	2	3	9	6	21.4 ft ²	0	0	0.75	0
_24	S	Exterior	Concrete Block - Ext	InsuBedroom 3	5	10	3	9	6	97.4 ft ²	0	0	0.75	0
_25	E	Exterior	Concrete Block - Ext	InsuBedroom 3	5	19	7	9	6	186.0 ft ²	0	0	0.75	0
_26	Ε	Exterior	Concrete Block - Ext	InsuBedroom 2	5	11	7	9	6	110.0 ft ²	0	0	0.75	0
_27	E	Exterior	Concrete Block - Ext	Insul Loft	5	4	3	9	6	40.4 ft ²	0	0	0.75	0
_28	Ε	Exterior	Concrete Block - Ext	Insul Utility	5	8	6	9	6	80.8 ft ²	0	0	0.75	0
29	Е	Exterior	Concrete Block - Ext	Ins@loset HER	5	11	2	9	6	106.1 ft ²	0	0	0.75	0
_30	Е	Exterior	Concrete Block - Ext	In Master Bathro	5	18	1	9	6	171.8 ft ²	0	0	0.75	0
			One of the other o		DOC	RS								
	#	Ornt	Door Type	Space			Storms	S	U-Val	lue Ft	Width In	Height Ft	ln	Area
_	1	s	Wood	Kitchen			None		.46	4	4	8	34	4.7 ft²
	2	S	Wood	Kitchen			None		.46	3		8	2	24 ft²
	3	S	Wood	Bedroom 3			None		.46	3		8	5	24 ft²

					Or	ientation s		DOWS ntered, Pro	posed orientation	٦.			
1			Wall				and an article of the second		AND DESCRIPTION OF THE PARTY OF	22 X 3 11	rhang		
V	#	Ornt	ID	Frame	Panes	NFRC	U-Factor	SHGC	Area		Separation	Int Shade	Screenir
	_ 1	Ν	1	Metal	Single (Clear)	Yes	0.55	0.35	128.0 ft ²	2 ft 0 in	2 ft 0 in	Drapes/blinds	None
	_ 2	W	2	Metal	Single (Clear)	Yes	0.55	0.35	34.2 ft ²	2 ft 0 in	2 ft 0 in	Drapes/blinds	None
	_ 3	W	4	Metal	Single (Clear)	Yes	0.55	0.35	5.7 ft ²	2 ft 0 in	2 ft 0 in	Drapes/blinds	None
	4	W	7	Metal	Single (Clear)	Yes	0.55	0.35	19.3 ft ²	2 ft 0 in	2 ft 0 in	Drapes/blinds	None
	_ 5	N	12	Metal	Single (Clear)	Yes	0.55	0.35	13.0 ft ²	2 ft 0 in	2 ft 0 in	Drapes/blinds	None
	6	Ν	14	Metal	Single (Clear)	Yes	0.55	0.35	69.3 ft ²	2 ft 0 in	2 ft 0 in	Drapes/blinds	None
	. 7	W	15	Metal	Single (Clear)	Yes	0.55	0.35	34.7 ft ²	2 ft 0 in	2 ft 0 in	Drapes/blinds	None
	8	W	17	Metal	Single (Clear)	Yes	0.55	0.35	17.4 ft ²	2 ft 0 in	2 ft 0 in	Drapes/blinds	None
	9	W	18	Metal	Single (Clear)	Yes	0.55	0.35	17.3 ft ²	2 ft 0 in	2 ft 0 in	Drapes/blinds	None
	10	W	19	Metal	Single (Clear)	Yes	0.55	0.35	5.7 ft ²	2 ft 0 in	2 ft 0 in	Drapes/blinds	None
	. 11	W	20	Metal	Single (Clear)	Yes	0.55	0.35	5.7 ft ²	2 ft 0 in	2 ft 0 in	Drapes/blinds	None
	12	S	24	Metal	Single (Clear)	Yes	0.55	0.35	17.3 ft ²	2 ft 0 in	2 ft 0 in	Drapes/blinds	None
							GAF	RAGE					
\vee	# Floor Area Ceiling Area					Exposed \	Wall Perime	eter Avg. W	all Height	Expose	ed Wall Insulation	i	
_	. 1		416	.6 ft ²	384	ft²	40	0.83 ft	1	0 ft		5	
							INFILT	RATION				III - II	
					NIII.								
	Scope		N	lethod		SLA	CFM 50	ELA	EqLA	ACH	ACI	H 50	
W	nolehous	e	Propo	sed AC	H(50) .000	308	1901.3	104.38	196.3	.2123	3	5	
							HEATING	SYSTE	М				
$\sqrt{}$	#	Sys	tem T	уре	Su	btype		Eff	iciency	Capacity		Block	Ducts
	. 1	Elec	tric S	trip Hea	t No	ne		C	OP:1 3	6 kBtu/hr		1	sys#1
	2	Elec	tric S	trip Hea	t No	ne		C	OP:1 3	6 kBtu/hr		2	sys#2
			- 0.444				COOLING	SYSTE	M				
V	#	Sys	tem T	уре	Su	btype		Effic	ciency Capac	ity A	ir Flow S	SHR Block	Ducts
	1		tral U		No			SEE	R: 16 41 kBtu	ı/hr 12	30 cfm (0.85 1	sys#1
	2	Cen	tral U	nit	No	ne		SEE	ER: 16 41 kBtu	ı/hr 12	30 cfm (0.85 2	sys#2
	-						HOT WATI	ER SYST	EM				
				-	0.1.7								
$\sqrt{}$	#	S	/stem	Type	SubType L	ocation.	EF	Cap	Use	SetPr	nt	Conservation	

					sc	LAR HO	T WATE	R SYSTE	M						
\checkmark	FSEC Cert #	Compan	y Name			System	Model #	Со	llector Mode		llecto Area		rage ume	FEF	
	None	None									ft²				
							DUCTS								
\checkmark	#	S Location	upply R-Value		R Location	eturn n Area	Leak	age Type	Air Handler	CFM 25 TOT	CFN		l RLF	HV Heat	AC # Coo
	1	Attic	6	235.6 ft	Attic	58.9 ft²	Defau	lt Leakage	Utility	(Default)	(Def	ault)		1	1
	2	Attic	6	235.6 ft	Attic	58.9 ft ²	Defau	lt Leakage	Utility	(Default)	(Def	ault)		2	2
						TEM	PERATL	JRES							
Progran	nable Ther	mostat: No	ne			Ceiling Fans	s:								
Cooling Heating Venting	[] Jar [X] Jar [] Jar	X Fe	eb [X]	Mar Mar Mar	Apr Apr X Apr	[] May [] May [] May	[X] Jun [] Jun [] Jun	[X] Jul [] Jul [] Jul	[X] Aug [] Aug [] Aug	[X] Sep [] Sep [] Sep)	Oct Oct X Oct	[] Nov [X] Nov [X] Nov	$[\times]$	Dec Dec Dec
	at Schedul	e: HERS	2006 Ref	erence				Но	urs						
Schedule	Туре		1	2	2 3	4	5	6	7	8	9	10	11	9	12
Cooling (V	WD)	AN PN	78 78	7	8 78 8 78	78 78	78 78	78 78	78 78	78 78	78 78	78 78	78 78		78 78
Cooling (V	VEH)	AN PN	1 78 1 78	7	8 78 8 78	78 78	78 78	78 78	78 78	78 78	78 78	78 78	78 78		78 78
leating (V	WD)	AN PN	1 68 1 68	6	8 68 8 68	68 68	68 68	68 68	68 68	68 68	68 68	68 68	68 68	(88 88
Heating (V	WEH)	AN PN	1 68 1 68	6	8 68 8 68	68 68	68 68	68 68	68 68	68 68	68 68	68 68	68 68		68 68

FLORIDA ENERGY EFFICIENCY CODE FOR BUILDING CONSTRUCTION

Florida Department of Business and Professional Regulation - Residential Performance Method

Project Name: New 2-Story Duplex Street: 927 SW 2nd Ct (Unit B) City, State, Zip: Fort Lauderdale , FL , 33312 Owner: Design Location: FL, Fort Lauderdale	Builder Name: Permit Office: Permit Number: Jurisdiction:	
1. New construction or existing 2. Single family or multiple family 3. Number of units, if multiple family 4. Number of Bedrooms 5. Is this a worst case? No 6. Conditioned floor area above grade (ft²) 7. Windows(367.6 sqft.) Description a. U-Factor: Sgl, U=0.55 SHGC: SHGC=0.35 b. U-Factor: N/A SHGC: c. U-Factor: N/A SHGC: d. U-Factor: N/A SHGC: Area Weighted Average Overhang Depth: 2.000 ft. Area Weighted Average SHGC: 0.350 8. Floor Types (2356.0 sqft.) Insulation Area a. Slab-On-Grade Edge Insulation R=0.0 2356.00 ft² b. N/A R= ft² Total Prapaged Modifier	9. Wall Types (3224.3 sqft.) a. Concrete Block - Ext Insul, Exterior b. Concrete Block - Ext Insul, Adjacent c. N/A d. N/A 10. Ceiling Types (2356.0 sqft.) a. Under Attic (Vented) b. N/A c. N/A 11. Ducts a. Sup: Attic, Ret: Attic, AH: Utility b. Sup: Attic, Ret: Attic, AH: Utility 12. Cooling systems a. Central Unit b. Central Unit 13. Heating systems a. Electric Strip Heat b. Electric Strip Heat 14. Hot water systems a. Electric b. Conservation features None 15. Credits	R= ft² R= ft² Insulation Area R=30.0 2356.00 ft² R= ft² R= ft² R ft² 6 235.6 6 235.6 6 235.6 kBtu/hr Efficiency 41.0 SEER:16.00 41.0 SEER:16.00 kBtu/hr Efficiency 36.0 COP:1.00 36.0 COP:1.00 Cap: 40 gallons EF: 0.970 None
Glass/Floor Area: 0.156 Total Proposed Modifie		PASS
I hereby certify that the plans and specifications covered by this calculation are in compliance with the Florida Energy Code. PREPARED BY: Lillian Gonzalez DATE: 10-31-2016 I hereby certify that this building, as designed, is in compliance with the Florida Energy Code. OWNER/AGENT: DATE:	Review of the plans and specifications covered by this calculation indicates compliance with the Florida Energy Code. Before construction is completed this building will be inspected for compliance with Section 553.908 Florida Statutes. BUILDING OFFICIAL: DATE:	OF THE STATIC OF HORIDA

- Compliance requires certification by the air handler unit manufacturer that the air handler enclosure qualifies as certified factory-sealed in accordance with R403.2.2.1.
- Compliance requires an Air Barrier and Insulation Inspection Checklist in accordance with R402.4.1.1 and an envelope leakage test report in accordance with R402.4.1.2.

				PRO	JECT							
Title: Building Owner: # of Un Builder Permit Jurisdic Family New/Ex Comme	its: 1 Name: Office: stion: Type: Single-family kisting: New (From Plans)		Total Worsi Rotat Cross	ooms: itioned Area: Stories: t Case: e Angle: s Ventilation: e House Fan	1 No 0			Address Lot # Block/Sut PlatBook: Street: County: City, State	oDivision:	927 SW Palm Be Fort Lau		(Unit A)
				CLI	VIATE							
\checkmark	Design Location	TMY Site	е	IECC Zone	Design Te 97.5 %	emp 2.5 %	Int Desig Winter		Heating Degree Day		esign [isture	Daily Temp Range
	FL, Fort Lauderdale FL	_FORT_LAUD	ERDALE	1	43	91	70	75	321.5	9	60	Low
				BLC	ocks							
Numb	per Name	Area	Vol	ume								
1	Block1	868	8	680								
2	Block2	1488	1	4136								
				SPA	ACES							
Numb	per Name	Area	Volume	Kitchen	Occupa	ants	Bedrooms	Infil II) Finishe	ed	Cooled	Heat
1	Living Room	365	3650	No	0)	0	1	Yes		Yes	Yes
2	Dining Room	172	1720	No	0)	0	1	Yes		Yes	Yes
3	Kitchen	294	2940	Yes	0)	0	1	Yes		Yes	Yes
4	Bathroom 1	37	370	No	0)	0	1	Yes		Yes	Yes
5	Bedroom 2	258	2451	No	1		1	1	Yes		Yes	Yes
6	Bedroom 3	247	2346.5	No	1		1	1	Yes		Yes	Yes
7	Loft	269	2555.5	No	0)	0	1	Yes		Yes	Yes
8	Utility	78	741	No	0)	0	1	Yes		Yes	Yes
9	Bathroom 2	42	399	No	0)	0	1	Yes		Yes	Yes
10	Bathroom 3	47	446.5	No	0)	0	1	Yes		Yes	Yes
11	Master Bedroom	310	2945	No	1		1	1	Yes		Yes	Yes
12	Closet HIS	32	304	No	0)	0	1	Yes		Yes	Yes
13	Closet HER	59	560.5	No	O		0	1	Yes		Yes	Yes
14	Master Bathroom	146	1387	No	0)	0	1	Yes		Yes	Yes
				FLC	ors							
$\sqrt{}$	# Floor Type	Spac	e	Perimeter P	erimeter R	-Value	Area	Joist R-	Value	Tile	Wood	Carpet
	1 Slab-On-Grade Edge Ins	ulatio Livir	ng Room	76 ft	0		365 ft²			1	0	0
	2 Slab-On-Grade Edge Ins	ulatio Dinir	ng Room	58 ft	0		172 ft²			1	0	0
	3 Slab-On-Grade Edge Ins	oleke K	itchen	72 ft	0		294 ft ²			1	0	0

.

	5 Sla	Floor Type ab-On-Grade Edge Insulatio	Space Bathroom 1	Perim	eter Perimeter I	D. Value	Area	Joist R-V	/alue	Tile	Wood	Cornel
	5 Sla		Bathroom 1		otor i omnotor i	R-value	Alea	JUIST IV-	aluc	TIIC	**000	Carpet
			Datilloom	28 ft	0		37 ft²			1	0	0
	6 Sla	ab-On-Grade Edge Insulatio	Bedroom 2	66 ft	0		258 ft²			1	0	0
	6 Slab-On-Grade Edge Insulatio		Bedroom 3	64 ft	0		247 ft²			1	0	0
	7 Sla	ab-On-Grade Edge Insulatio	Loft	80 ft	0		269 ft²			1	0	0
	8 Sla	ab-On-Grade Edge Insulatio	Utility	38 ft	0		78 ft²			1	0	0
	9 Sla	ab-On-Grade Edge Insulatio	Bathroom 2	26 ft	0		42 ft²			1	0	0
	10Sla	ab-On-Grade Edge Insulatio	Bathroom 3	28 ft	0		47 ft ²			1	0	0
	11Sla	ab-On-Grade Edge Insulatio	Master Bedroom	70 ft	0		310 ft ²			1	0	0
	12Sla	ab-On-Grade Edge Insulatio	Closet HIS	24 ft	0		32 ft²			1	0	0
	13Sla	b-On-Grade Edge Insulatio	Closet HER	32 ft	0		59 ft²			1	0	0
	14Sla	b-On-Grade Edge Insulatio	Master Bathroom	62 ft	0		146 ft²			1	0	0
					ROOF							
\checkmark	#	Type Ma		oof rea	Gable Area	Roof Color	Solar Absor.	SA Tested	Emitt	Emitt Tested	Deck Insul.	
	1	Hip Composit	ion shingles 248	33 ft²	0 ft² N	Medium	0.96	No	0.9	No	0	18
					ATTIC							
\checkmark	#	Туре	Ventilation	= ,	/ent Ratio (1 in))	Area	RBS	IRCC			
	1	Full attic	Vented		300	2	356 ft²	N	N			
					CEILING							
$\sqrt{}$	#	Ceiling Type	Space	-HW-V-	R-Value	Are	ea	Framing	Frac	Tr	uss Typ	e
	1	Under Attic (Vented)	Living Ro	om	30	36	5 ft²	0.11			Wood	
	2	Under Attic (Vented)	Dining Ro	om	30	17:	2 ft²	0.11			Wood	
	3	Under Attic (Vented)	Kitchen	1	30	29	4 ft²	0.11			Wood	
	4	Under Attic (Vented)	Bathroom	1 1	30	37	ft²	0.11			Wood	
	5	Under Attic (Vented)	Bedroom	2	30	258	8 ft²	0.11			Wood	
	6	Under Attic (Vented)	Bedroom	3	30	24	7 ft²	0.11			Wood	
	7	Under Attic (Vented)	Loft		30		9 ft²	0.11			Wood	
	8	Under Attic (Vented)	Utility		30		l ft²	0.11			Wood	
	9	Under Attic (Vented)	Bathroom	12	30		ft²	0.11			Wood	
	10	Under Attic (Vented)	Bathroom		30		ft²	0.11			Wood	
	11	Under Attic (Vented)	Master Bed		30		O ft²	0.11			Wood	
	12	Under Attic (Vented)	Closet H		30		! ft²	0.11			Wood	
	13	Under Attic (Vented)	Master Bath		30		6 ft²	0.11				
	14	Under Attic (Vented)	Closet HE		30) ft²	0.11			Metal Wood	

. . .

				WAI	LLS								
V #	Ornt	Adjacer To	nt Wall Type Space	Cavity R-Value	Wid Ft	th In	H Ft	eight In	Area	Sheathing R-Value	Framing Fraction	Solar Absor	Belov Grade
1	N	Exterior	Concrete Block - Ext Insulving Roo	om 5	20	8	10		206.7 ft ²	0	0	0.75	0
2	W	Exterior	Concrete Block - Ext Insulving Roo	om 5	17	5	10		174.2 ft ²	0	0	0.75	0
3	W	Exterior	Concrete Block - Ext InsDining Roo	om 5	9		10		90.0 ft ²	0	0	0.75	0
4	W	Exterior	Concrete Block - Ext Instathroom	1 5	7	5	10		74.2 ft ²	0	0	0.75	0
5	S	Exterior	Concrete Block - Ext Instathroom	1 5	3	3	10		32.5 ft ²	0	0	0.75	(
6	S	Exterior	Concrete Block - Ext Insul Kitchen	5	5	2	10		51.7 ft ²	0	0	0.75	(
7	W	Exterior	Concrete Block - Ext Insul Kitchen	5	8	10	10		88.3 ft ²	0	0	0.75	(
8	S	Garage	Concrete Block - Ext Insul Kitchen	5	12	1	10		120.8 ft ²	0	0	0.75	C
9	E	Exterior	Concrete Block - Ext Insul Kitchen	5	17		10		170.0 ft ²	0	0	0.75	C
10	E	Exterior	Concrete Block - Ext Insulning Roo	om 5	18	2	10		181.7 ft ²	0	0	0.75	C
11	E	Exterior	Concrete Block - Ext Insulving Roo	om 5	25	6.5	10		255.4 ft ²	0	0	0.75	(
12	N	Exterior	Concrete Block - Ext In Master Bat	hro 5	12	1	9	6	114.8 ft ²	0	0	0.75	(
13	W	Exterior	Concrete Block - Ext Insulaster Bed	dro 5	3	10	9	6	36.4 ft ²	0	0	0.75	(
14	Ν	Exterior	Concrete Block - Ext Instalaster Bed	dro 5	8	8	9	6	82.3 ft ²	0	0	0.75	(
15	W	Exterior	Concrete Block - Ext Insulaster Bed	dro 5	21		9	6	199.5 ft ²	0	0	0.75	(
16	W	Exterior	Concrete Block - Ext InsuCloset HI	S 5	5		9	6	47.5 ft ²	0	0	0.75	(
17	W	Exterior	Concrete Block - Ext Insul Loft	5	12	11	9	6	122.7 ft ²	0	0	0.75	(
18	W	Exterior	Concrete Block - Ext InsuBedroom	2 5	12		9	6	114.0 ft ²	0	0	0.75	(
19	W	Exterior	Concrete Block - Ext Inseathroom	2 5	8		9	6	76.0 ft ²	0	0	0.75	(
20	W	Exterior	Concrete Block - Ext Instathroom	3 5	8		9	6	76.0 ft ²	0	0	0.75	(
21	S	Exterior	Concrete Block - Ext Inseathroom	3 5	7	1	9	6	67.3 ft ²	0	0	0.75	(
22	S	Exterior	Concrete Block - Ext InsuBedroom	3 5	3		9	6	28.5 ft ²	0	0	0.75	(
23	W	Exterior	Concrete Block - Ext InsuBedroom	3 5	2	3	9	6	21.4 ft ²	0	0	0.75	(
24	S	Exterior	Concrete Block - Ext InsuBedroom	3 5	10	3	9	6	97.4 ft ²	0	0	0.75	(
25	Е	Exterior	Concrete Block - Ext InsuBedroom	3 5	19	7	9	6	186.0 ft ²	0	0	0.75	(
26	Е	Exterior	Concrete Block - Ext InsuBedroom		11	7	9	6	110.0 ft ²	0	0	0.75	(
 27	Е	Exterior	Concrete Block - Ext Insul Loft	5	4	3	9	6	40.4 ft ²	0	0	0.75	(
28	Е	Exterior	Concrete Block - Ext Insul Utility	5	8	6	9	6	80.8 ft ²	0	0	0.75	(
29	Е	Exterior	Concrete Block - Ext Ins@loset HE		11	2	9	6	106.1 ft²	0	0	0.75	(
30	E	Exterior	Concrete Block - Ext In Master Bati		18	1	9	6	171.8 ft²	0	0	0.75	(
				DOC	RS								
/	#	Ornt	Door Type Space			Storm	s	U-Va	lue Ft	Width In	Height Ft	ln	Area
-	1	S	Wood Kitchen			None		.46	6 4	4	8	3-	4.7 ft²
	2	S	Wood Kitchen			None		.46	3		8	2	24 ft ²
	3	S	Wood Bedroom 3			None		.46	3		8	2	24 ft ²

. . . .

					Or	ientation s		DOWS	posed orientation	ies			
1			Wall			ioritation o	nown to the ci	intorcu, i ro	posed orientation		rhang	Name of the last o	
V	#	Ornt	ID F	rame	Panes	NFRC	U-Factor	SHGC	Area		Separation	Int Shade	Screenin
	1	Ν	1 1	Metal	Single (Clear)	Yes	0.55	0.35	128.0 ft ²	2 ft 0 in	2 ft 0 in	Drapes/blinds	None
	2	W	2 1	Metal	Single (Clear)	Yes	0.55	0.35	34.2 ft ²	2 ft 0 in	2 ft 0 in	Drapes/blinds	None
	3	W	4 1	Metal	Single (Clear)	Yes	0.55	0.35	5.7 ft ²	2 ft 0 in	2 ft 0 in	Drapes/blinds	None
	4	W	7 1	Metal	Single (Clear)	Yes	0.55	0.35	19.3 ft ²	2 ft 0 in	2 ft 0 in	Drapes/blinds	None
	5	Ν	12 1	Metal	Single (Clear)	Yes	0.55	0.35	13.0 ft ²	2 ft 0 in	2 ft 0 in	Drapes/blinds	None
	6	Ν	14	Metal	Single (Clear)	Yes	0.55	0.35	69.3 ft ²	2 ft 0 in	2 ft 0 in	Drapes/blinds	None
	7	W	15 1	Metal	Single (Clear)	Yes	0.55	0.35	34.7 ft ²	2 ft 0 in	2 ft 0 in	Drapes/blinds	None
	8	W	17 1	Metal	Single (Clear)	Yes	0.55	0.35	17.4 ft ²	2 ft 0 in	2 ft 0 in	Drapes/blinds	None
	9	W	18 1	Metal	Single (Clear)	Yes	0.55	0.35	17.3 ft ²	2 ft 0 in	2 ft 0 in	Drapes/blinds	None
	10	W	19 1	Metal	Single (Clear)	Yes	0.55	0.35	5.7 ft ²	2 ft 0 in	2 ft 0 in	Drapes/blinds	None
	11	W	20 1	Metal	Single (Clear)	Yes	0.55	0.35	5.7 ft ²	2 ft 0 in	2 ft 0 in	Drapes/blinds	None
	12	S	24 1	Metal	Single (Clear)	Yes	0.55	0.35	17.3 ft ²	2 ft 0 in	2 ft 0 in	Drapes/blinds	None
							GAF	RAGE					
$\sqrt{}$	# Floor Area Ceiling Area					Area	Exposed \	Wall Perime	eter Avg. Wa	all Height	Expos	ed Wall Insulation	
_	1		416.6	6 ft²	384	ft²	40	0.83 ft	10) ft		5	
					ACCUSE AND DESCRIPTION OF THE PARTY OF THE P		INFILT	RATION					
	Scope		Me	thod		SLA	CFM 50	ELA	EqLA	ACH	ACI	H 50	
Who	olehous	e I	Propos	ed ACI	H(50) .000	0308	1901.3	104.38	196.3	.2123		5	
							HEATING	SYSTE	М				
$\sqrt{}$	#	Syst	em Typ	ре	Su	btype		Eff	ficiency (Capacity	3860	Block	Ducts
	1	Elec	tric Stri	ip Heat	t No	ne		C	OP:1 36	kBtu/hr		1	sys#1
	2	Elec	tric Stri	ip Heat	t No	ne		C	OP:1 36	6 kBtu/hr		2	sys#2
							COOLING	SYSTE	M				
$\sqrt{}$	#	Syst	em Typ	ре	Su	btype		Effi	ciency Capac	ty A	ir Flow S	SHR Block	Ducts
	1	Cent	ral Uni	it	No	ne		SEE	ER: 16 41 kBtu	/hr 12	30 cfm (0.85 1	sys#1
	2	Cent	ral Uni	t	No	ne		SE	ER: 16 41 kBtu	/hr 12	30 cfm (0.85 2	sys#2
					Name and Other Property of		HOT WATI	ER SYST	EM				
$\sqrt{}$	#	Sy	stem T	уре	SubType I	ocation	EF	Сар	Use	SetPr	nt	Conservation	
	1	Ele			None (

. . . .

					so	LAR HO	T WATE	R SYSTE	M						
\checkmark	FSEC Cert #	Company	Name			System	Model #	Co	llector Model		llector Area	Stora		FEF	
	None	None									ft²				
							DUCTS								
\checkmark	#		upply R-Value	Area	Re Location	eturn n Area	Leaka	age Type	Air Handler	CFM 25 TOT	CFM25 OUT	QN	RLF	HV Heat	AC # Coo
	1	Attic	6 :	235.6 ft	Attic	58.9 ft²	Defaul	t Leakage	Utility	(Default)	(Default)			1	1
	2	Attic	6 :	235.6 ft	Attic	58.9 ft ²	Defaul	t Leakage	Utility	(Default)	(Default)			2	2
						TEM	PERATU	IRES							
Program	nable Ther	mostat: Nor	ne		(Ceiling Fans	s:								
Cooling Heating Venting	[] Jar [X] Jar [] Jar	X Fel		Mar Mar Mar [Apr Apr X) Apr	[] May [] May [] May	[X] Jun [] Jun [] Jun	[X] Jul [] Jul [] Jul	[X] Aug [] Aug [] Aug	[X] Sep [] Sep [] Sep		Oct Oct Oct	X Nov X Nov X Nov	$[\times]$	Dec Dec Dec
	at Schedul	e: HERS 2	2006 Refe						urs						
Schedule	Туре		1	2	3	4	5	6	7	8	9	10	11	2	12
Cooling (V	VD)	AM PM	78 78	78 78	78 78	78 78	78 78	78 78	78 78	78 78	78 78	78 78	78 78		78 78
Cooling (V	VEH)	AM PM	78 78	78 78	78 78	78 78	78 78	78 78	78 78	78 78	78 78	78 78	78 78		78 78
leating (V	VD)	AM PM	68 68	68 68	68 68	68 68	68 68	68 68	68 68	68 68	68 68	68 68	68 68		68 68
Heating (V	VEH)	AM PM	68 68	68 68	68 68	68 68	68 68	68 68	68 68	68 68	68 68	68 68	68 68		68 68

ENERGY PERFORMANCE LEVEL (EPL) DISPLAY CARD

ESTIMATED ENERGY PERFORMANCE INDEX* = 99

The lower the EnergyPerformance Index, the more efficient the home.

927 SW 2nd Ct (Unit A), Fort Lauderdale, FL, 33312

1.	New construction or exis	sting	New (From Plans)	9.	Wall Types	Insulation	Area
2.	Single family or multiple	family	Single	-family		a. Concrete Block - Ext Insul, Exterior	R=5.0	3103.50 ft ²
	Number of units, if multi	ple family	1			 b. Concrete Block - Ext Insul, Adjacent c. N/A d. N/A 	R=5.0 R= R=	120.83 ft ² ft ²
1000	Number of Bedrooms Is this a worst case?		3 No		10	D. Ceiling Types a. Under Attic (Vented)	Insulation R=30.0	
6.	Conditioned floor area (f	(t²)	2356			b. N/A	R=	ft ²
7.	Windows** a. U-Factor: SHGC: b. U-Factor:	Description Sgl, U=0.55 SHGC=0.35 N/A		Area 367.56 ft ²	11	c. N/A 1. Ducts a. Sup: Attic, Ret: Attic, AH: Utility b. Sup: Attic, Ret: Attic, AH: Utility	R=	ft² R ft² 6 235.6 6 235.6
	SHGC: c. U-Facto SHGC:	N/A		ft²	12	2. Cooling systems a. Central Unit b. Central Unit		Efficiency SEER:16.00 SEER:16.00
	d. U-Factor: SHGC: Area Weighted Average Area Weighted Average		Ē	ft² 2.000 ft. 0.350	13	Heating systems a. Electric Strip Heat b. Electric Strip Heat	kBtu/hr 36.0 36.0	
8.	Floor Types a. Slab-On-Grade Edge b. N/A c. N/A	Insulation	Insulation R=0.0 R= R=	Area 2356.00 ft ² ft ² ft ²	14	Hot water systems a. Electric Conservation features None	Ca	p: 40 gallons EF: 0.97
					15	5. Credits		None

I certify that this home has complied with the Florida Energy Efficiency Code for Building Construction through the above energy saving features which will be installed (or exceeded) in this home before final inspection. Otherwise, a new EPL Display Card will be completed based on installed Code compliant features.

Builder Signature:	Date:
Address of New Home:	City/FL Zip:



*Note: This is not a Building Energy Rating. If your Index is below 70, your home may qualify for energy efficient mortgage (EEM) incentives if you obtain a Florida EnergyGauge Rating. Contact the EnergyGauge Hotline at (321) 638-1492 or see the EnergyGauge web site at energygauge.com for information and a list of certified Raters. For information about the Florida Building Code, Energy Conservation, contact the Florida Building Commission's support staff.

**Label required by Section R303.1.3 of the Florida Building Code, Energy Conservation, if not DEFAULT.

10/31/2016 7:30 PM

EnergyGauge® USA - FlaRes2014 - Section R405.4.1 Compliant Software

Page 1 of 1

ENERGY PERFORMANCE LEVEL (EPL) DISPLAY CARD

ESTIMATED ENERGY PERFORMANCE INDEX* = 99

The lower the EnergyPerformance Index, the more efficient the home.

927 SW 2nd Ct (Unit B), Fort Lauderdale, FL, 33312

1.	New construction or exis	sting	New (From Plans)	9.	Wall Types	Insulation	Area
2.	Single family or multiple	family	Single	-family		a. Concrete Block - Ext Insul, Exterior	R=5.0	3103.50 ft ²
	Number of units, if multi Number of Bedrooms	ple family	1			b. Concrete Block - Ext Insul, Adjacentc. N/Ad. N/A	R=5.0 R= R=	120.83 ft ² ft ²
	Is this a worst case? Conditioned floor area (f	1 2\	No 2356		10	Ceiling Types a. Under Attic (Vented) b. N/A	Insulation R=30.0	2356.00 ft ²
	Windows** a. U-Factor: SHGC: b. U-Factor:	Description Sgl, U=0.55 SHGC=0.35 N/A	2330	Area 367.56 ft²	11	c. N/A . Ducts a. Sup: Attic, Ret: Attic, AH: Utility b. Sup: Attic, Ret: Attic, AH: Utility	R= R=	ft² ft² R ft² 6 235.6 6 235.6
	SHGC: c. U-Facto SHGC:	N/A		ft²	12	2. Cooling systems a. Central Unit b. Central Unit		Efficiency SEER:16.00 SEER:16.00
	d. U-Factor: SHGC: Area Weighted Average Area Weighted Average		:	ft² 2.000 ft. 0.350	13	B. Heating systems a. Electric Strip Heat b. Electric Strip Heat	kBtu/hr 36.0 36.0	
8.	Floor Types a. Slab-On-Grade Edge l b. N/A c. N/A	nsulation	Insulation R=0.0 R= R=	Area 2356.00 ft² ft² ft²	14	Hot water systems a. Electric b. Conservation features None	Ca	p: 40 gallons EF: 0.97
					15	. Credits		None

I certify that this home has complied with the Florida Energy Efficiency Code for Building Construction through the above energy saving features which will be installed (or exceeded) in this home before final inspection. Otherwise, a new EPL Display Card will be completed based on installed Code compliant features.

Builder Signature:	Date:
Address of New Home:	City/FL Zip:



*Note: This is not a Building Energy Rating. If your Index is below 70, your home may qualify for energy efficient mortgage (EEM) incentives if you obtain a Florida EnergyGauge Rating. Contact the EnergyGauge Hotline at (321) 638-1492 or see the EnergyGauge web site at energygauge.com for information and a list of certified Raters. For information about the Florida Building Code, Energy Conservation, contact the Florida Building Commission's support staff.

**Label required by Section R303.1.3 of the Florida Building Code, Energy Conservation, if not DEFAULT.

10/31/2016 7:30 PM

EnergyGauge® USA - FlaRes2014 - Section R405.4.1 Compliant Software

Page 1 of 1

Florida Department of Business and Professional Regulations Residential Whole Building Performance and Prescriptive Methods

ADDRESS:

927 SW 2nd Ct

Fort Lauderdale, FL, 33312

MANDATORY REQUIREMENTS See individual code sections for full details.



401.3 Energy Performance Level (EPL) display card (Mandatory). The building official shall require that an energy performance level (EPL) display card be completed and certified by the builder to be accurate and correct before final approval of the building for occupancy. Florida law [Section 553.9085, Florida Statues] requires the EPL display card to be included as an addendum to each sales contract for both presold and nonpresold residential buildings. The EPL display card contains information indicating the energy performance level and efficiencies of components installed in a dwelling unit. The building official shall verify that the EPL display card completed and signed by the builder accurately reflects the plans and specifications submitted to demonstrate compliance for the building. A copy of the EPL display card can be found in Appendix C.



R402.4 Air leakage (Mandatory). The building thermal envelope shall be constructed to limit air leakage in accordance with the requirements of Sections R402.1 through R402.4.4.

R402.4.1 Building thermal envelope. The building thermal envelope shall comply with Sections R402.4.1.1 and R402.4.1.2. The sealing methods between dissimilar materials shall allow for differential expansion and contraction.

- R402.4.1.1 Installation. The components of the building thermal envelope as listed in Table R402.4.1.1 shall be installed in accordance with the manufacturer's instructions and the criteria listed in Table 402.4.1.1, as applicable to the method of construction. Where required by the code official, an approved third party shall inspect all components and verify compliance.
- R402.4.1.2 Testing. The building or dwelling unit shall be tested and verified as having an air leakage rate of not exceeding 5 air changes per hour in Climate Zones 1 and 2, and 3 air changes per hour in Climate Zones 3 through 8. Testing shall be conducted with a blower door at a pressure of 0.2 inches w.g. (50 Pascals). Where required by the code official, testing shall be conducted by an approved third party. A written report of the results of the test shall be signed by the party conducting the test and provided to the code official. Testing shall be performed at any time after creation of all penetrations of the building thermal envelope.

During testing:

- 1. Exterior windows and doors, fireplace and stove doors shall be closed, but not sealed, beyond the intended weatherstripping or other infiltration control measures:
- 2. Dampers including exhaust, intake, makeup air, backdraft and flue dampers shall be closed, but not sealed beyond intended infiltration control measures;
- 3. Interior doors, if installed at the time of the test, shall be open;
- 4. Exterior doors for continuous ventilation systems and heat recovery ventilators shall be closed and sealed;
- 5. Heating and cooling systems, if installed at the time of the test, shall be turned off; and
- 6. Supply and return registers, if installed at the time of the test, shall be fully open.
- R402.4.2 Fireplaces. New wood-burning fireplaces shall have tight-fitting flue dampers and outdoor combustion air.
- R402.4.3 Fenestration air leakage.Windows, skylights and sliding glass doors shall have an air infiltration rate of no more than 0.3 cfm per square foot (1.5 L/s/m2), and swinging doors no more than 0.5 cfm per square foot (2.6 L/s/m2), when tested according to NFRC 400 or AAMA/WDMA/CSA 101/I.S.2/A440 by an accredited, independent laboratory and listed and labeled by the manufacturer.

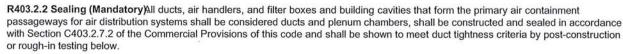
Exception: Site-built windows, skylights and doors.

R402.4.4 Recessed lighting. Recessed luminaires installed in the building thermal envelope shall be sealed to limit air leakage between conditioned and unconditioned spaces. All recessed luminaires shall be IC-rated and labeled as having an air leakage rate not more than 2.0 cfm (0.944 L/s) when tested in accordance with ASTM E 283 at a 1.57 psf (75 Pa) pressure differential. All recessed luminaires shall be sealed with a gasket or caulk between the housing and the interior wall or ceiling covering.



R403.1.1 Thermostat provision (Mandatory). At least one thermostat shall be provided for each separate heating and cooling system.

R403.1.3 Heat pump supplementary heat (Mandatory). Heat pumps having supplementary electric-resistance heat shall have controls that, except during defrost, prevent supplemental heat operation when the heat pump compressor can meet the heating load.



Duct tightness shall be verified by testing to Section 803 of the RESNET Standards by either an energy rater certified in accordance with Section 553.99, Florida Statutes, or as authorized by Florida Statutes, to be "substantially leak free" by either of the following:

- Post-construction test: Total leakage shall be less than or equal to 4 cfm (113 L/min) per 100 square feet (9.29 m2) of conditioned floor area when tested at a pressure differential of 0.1 inches w.g. (25 Pa) across the entire system, including the manufacturer's air handler enclosure. All register boots shall be taped or otherwise sealed during the test.
- Rough-in test: Total leakage shall be less than or equal to 4 cfm (113 L/min) per 100 square feet (9.29 m2) of conditioned floor area when tested at a pressure differential of 0.1 inches w.g. (25Pa) across the system, including the manufacturer's air handler enclosure. All registers shall be taped or otherwise sealed during the test. If the air handler is not installed at the time of the test, total leakage shall be less than or equal to 3 cfm (85 L/min) per 100 square feet (9.29 m2) of conditioned floor area.

Exceptions:

- The total leakage test is not required for ducts and air handlers located entirely within the building envelope.
- Duct testing is not mandatory for buildings complying by Section R405 of this code.





MANDATORY REQUIREMENTS - (Continued)



. .

R403.2.2.1 Sealed air handler. Air handlers shall have a manufacturer's designation for an air leakage of no more than 2 percent of the design air flow rate when tested in accordance with ASHRAE 193.



R403.2.3 Building Cavities (Mandatory). Building framing cavities shall not be used as ducts or plenums.



R403.3 Mechanical system piping insulation (Mandatory). Mechanical system piping capable of carrying fluids above 105°F (41°C) or below 55°F (13°C) shall be insulated to a minimum of R-3..

R403.3.1 Protection of piping insulation. Piping insulation exposed to weather shall be protected from damage, including that caused by sunlight, moisture, equipment maintenance, and wind, and shall provide shielding from solar radiation that can cause degradation of the material. Adhesive tape shall not be permitted.

R403.4.1 Circulating hot water systems (Mandatory). Circulating hot water systems shall be provided with an automatic or readily accessible manual switch that can turn off the hot-water circulating pump when the system is not in use.



R403.4.3 Heat traps (Mandatory). Storage water heaters not equipped with integral heat traps and having vertical pipe risers shall have heat traps installed on both the inlets and outlets. External heat traps shall consist of either a commercially available heat trap or a downward and upward bend of at least 3 1/2 inches (89 mm) in the hot water distribution line and cold water line located as close as possible to the storage tank.



R403.4.4 Water heater efficiencies (Mandatory). Water heater efficiencies

R403.4.4.1 Storage water heater temperature controls

- R403.4.4.1.1 Automatic controls. Service water heating systems shall be equipped with automatic temperature controls capable of adjustment from the lowest to the highest acceptable temperature settings for the intended use. The minimum temperature setting range shall be from 100°F to 140°F (38°C to 60°C).
- R403.4.4.1.2 Shut down. A separate switch or a clearly marked circuit breaker shall be provided to permit the power supplied to electric service systems to be turned off. A separate valve shall be provided to permit the energy supplied to the main burner(s) of combustion types of service water heating systems to be turned off.

R403.4.4.2 Water heating equipment. Water heating equipment installed in residential units shall meet the minimum efficiencies of Table C404.2 in Chapter 4 of the Florida Building Code, Energy Conservation, Commercial Provisions, for the type of equipment installed. Equipment used to provide heating functions as part of a combination system shall satisfy all stated requirements for the appropriate water heating category. Solar water heaters shall met the criteria Section R403.4.4.2.1.

- R403.4.4.2.1 Solar water heating systems. Solar systems for domestic hot water production are rated by the annual solar energy factor of the system. The solar energy factor of a system shall be determined from the Florida Solar Energy Center Directory of Certified Solar Systems. Solar collectors shall be tested in accordance with ISO Standard 9806, Test Methods for Solar Collectors, and SRCC Standard TM-1, Solar Domestic Hot Water System and Component Test Protocol, Collectors in installed solar water heating systems should meet the following criteria:
 - 1. Be installed with a tilt angle between 10 degrees and 40 degrees of the horizontal; and
 - 2. Be installed at an orientation within 45 degrees of true south.



R403.5 Mechanical ventilation (Mandatory). The building shall be provided with ventilation that meets the requirements of the Florida Building Code, Residential or Florida Building Code, Mechanical, as applicable, or with other approved means of ventilation. Outdoor air intakes and exhausts shall have automatic or gravity dampers that close when the ventilation system is not operating.

R403.5.1 Whole-house mechanical ventilation system fan efficacy. Mechanical ventilation system fans shall meet the efficacy requirements of Table R403.5.1.

Exception: Where mechanical ventilation fans are integral to tested and listed HVAC equipment, they shall be powered by an electronically commutated motor.

R403.5.2 Ventilation air. Residential buildings designed to be operated at a positive indoor pressure or for mechanical ventilation shall meet the following criteria:

- The design air change per hour minimums for residential buildings in ASHRAE 62, Ventilation for Acceptable Indoor Air Quality, shall be the maximum rates allowed for residential applications.
- No ventilation or air-conditioned system make air shall be provided to conditioned space from attics, crawlspaces, attached closed garages or outdoor spaces adjacent to swimming pools or spas.
- 3. If ventilation air is drawn from enclosed spaces(s), then the walls of the space(s) from which air is drawn shall be insulated to a minimum of R-11 and the ceiling shall be insulated to a minimum or R-19, space permitting, or R-10 otherwise.



R403.6 Heating and cooling equipment (Mandatory). The following sections are mandatory for cooling and heating equipment.

R403.6.1 Equipment sizing. Heating and cooling equipment shall be sized in accordance with ACCA Manual S based on the equipment loads calculated in accordance with ACCA Manual J or other approved heating and cooling calculation methodologies, based on building loads for the directional orientation of the building. The manufacturer and model number of the outdoor and indoor units (if split system) shall be submitted along with the sensible and total cooling capacities at the design conditions described in Section R302.1. This code does not allow designer safety factors, provisions for future expansion or other factors which affect equipment sizing. System sizing calculations shall not include loads created by local intermittent mechanical ventilation such as standard kitchen and bathroom exhaust systems.

R403.6.1.1 Cooling equipment capacity. Cooling only equipment shall be selected so that its total capacity is not less than the calculated total load, but not more than 1.15 times greater than the total load calculated according to the procedure selected in Section 403.6, or the closest available size provided by the manufacturer's product lines. The corresponding latent capacity of the equipment shall not be less than the calculated latent load.

MANDATORY REQUIREMENTS - (Continued)

R403.6.1.1 Cooling equipment capacity. (continued) The published value for AHRI total capacity is a nominal, rating-test value and shall not be used for equipment sizing. Manufacture's expanded performance data shall be used to select cooling-only equipment. This selection shall be used to select cooling-only equipment. This selection shall be based on the outdoor design dry bulb temperature for the load calculation (or entering water temperature for water-source equipment), the blower cfm provided by the expanded performance data, the design value for entering dry bulb temperature.

Design values for entering wet bulb and dry bulb temperature shall be for the indoor dry bulb and relative humidity used for the load calculation and shall be adjusted for return side gains if the return duct(s) is installed in an unconditioned space.

Exceptions

- Attached single- and multi-family residential equipment sizing may be selected so that its cooling capacity is less than the calculated total sensible load but not less than 80 percent of that load.
- When signed and sealed by a Florida-registered engineer, in attached single- and multi-family units, the capacity of equipment may be sized in accordance with good design practice.

R403.6.1.2 Heating equipment capacity

- R403.6.1.2.1 Heat pumps. Heat pumps sizing shall be based on the cooling requirements as calculated according to Section R403.6.1.1 and the heat pump total cooling capacity shall not be more than 1.15 times greater than the design cooling load.
- R403.6.1.2.2 Electric resistance furnaces. Electric resistance furnaces shall be sized within 4 kW of the design requirements calculated according to the procedure selected in Section R403.6.1.
- R403.6.1.2.3 Fossil fuel heating equipment. The capacity of fossil fuel heating equipment with natural draft atmospheric burners shall not be less than the design load calculated in accordance with Section R403.6.1.

R403.6.1.3 Extra capacity required for special occasions. Residences requiring excess cooling or heating equipment capacity on an intermittent basis, such as anticipated additional loads caused by major entertainment events, shall have equipment sized or controlled to prevent continuous space cooling or heating within that space by one or more of the following options:

- 1. A separate cooling or heating system is utilized to provide cooling or heating to the major entertainment areas.
- 2. A variable capacity system sized for optimum performance during base load periods is utilized.

R403.7 Systems serving multiple dwelling units (Mandatory). Systems serving multiple dwelling units shall comply with Sections C403 and C404 of the Commercial Provisions in lieu of Section R403.

R403.8 Snow melt system controls (Mandatory). Snow and ice-melting systems, supplied through energy service to the building, shall include automatic controls capable of shutting off the system when the pavement temperature is above 55°F, and no precipitation is falling and an automatic or manual control that will allow shutoff when the outdoor temperature is above 40°F.

R403.9 Swimming pools, inground spas and portable spas (Mandatory). The energy requirements for residential pools and inground spas shall be as specified in Sections R403.9.1 through R403.9.3 and in accordance with ANSI/APSP-15. The energy requirements for portable spas shall be in accordance with ANSI/APSP-14.

R403.9.1 Pool and spa heaters. All pool heaters shall be equipped with a readily accessible on-off switch that is mounted outside the heater to allow shutting off the heater without adjusting the thermostat setting.

- R403.9.1.1 Gas and oil-fired pool and spa heaters. All gas- and oil-fired pool and space heaters shall have a minimum thermal efficiency of 82 percent for heaters manufactured on or after April 16, 2013 when tested in accordance with ANSI Z 21.56. Pool heaters fired by natural gas or LP gas shall not have continuously burning pilot lights.
- **R403.9.1.2 Heat pump pool heaters.** Heat pump pool heaters shall have a minimum COP of 4.0 when tested in accordance with AHRI 1160, Table 2, Standard Rating Conditions-Low Air Temperature. A test report from an independent laboratory is required to verify procedure compliance. Geothermal swimming pool heat pumps are not required to meet this standard.

R403.9.2 Time switches. Time switches or other control method that can automatically turn off and on heaters and pumps according to a preset schedule shall be installed on all heaters and pumps. Heaters, pumps and motors that have built in timers shall be deemed in compliance with this equipment.

Exceptions:

- 1. Where public health standards require 24-hour pump operations.
 - 2. Where pumps are required to operate solar- and waste-heat-recovery pool heating systems.
 - 3. Where pumps are powered exclusively from on-site renewable generation.

R403.9.3 Covers. Heated swimming pools and inground permanently installed spas shall be equipped with a vapor-retardant cover on or at the water surface or a liquid cover or other means proven to reduce heat loss.

Exception: Outdoor pools deriving over 70 percent of the energy for heating from site-recovered energy, such as a heat pump or solar energy source computed over an operating season.



RR404.1 Lighting equipment (Mandatory). A minimum of 75 percent of the lamps in permanently installed lighting fixtures shall be high-efficacy lamps or a minimum of 75 percent of permanently installed lighting fixtures shall contain only high efficacy lamps.

Exception: Low-voltage lighting shall not be required to utilize high-efficacy lamps.

R404.1.1 Lighting equipment (Mandatory). Fuel gas lighting systems shall not have continuously burning pilot lights

R405.2 Performance ONLY. All ducts not entirely inside the building thermal envelope shall be insulated to a minimum of R-6.

R405.2.1 Performance ONLY. Ceilings shall have minimum insulation of R-19. Where single assemby of the exposed deck and beam type or concrete deck roofs do not have sufficent space, R-10 is allowed.

TABLE 402.4.1.1

AIR BARRIER AND INSULATION INSPECTION COMPONENT CRITERIA

Project Name:

New 2-Story Duplex

Street: City, State, Zip: 927 SW 2nd Ct

Owner:

Fort Lauderdale, FL, 33312

Permit Office:

Permit Number: Jurisdiction:

Builder Name:

Design Location: FL, Fort Lauderdale

COMPONENT	CRITERIA	CHECK
Air barrier and thermal barrier	A continuous air barrier shall be installed in the building envelope. Exterior thermal envelope contains a continuous barrier. Breaks or joints in the air barrier shall be sealed. Air-permeable insulation shall not be used as a sealing material.	1
Ceiling/attic	The air barrier in any dropped ceiling/soffit shall be aligned with the insulation and any gaps in the air barrier shall be sealed. Access openings, drop down stairs or knee wall doors to unconditioned attic spaces shall be sealed.	✓
Walls	Corners and headers shall be insulated and the junction of the foundation and sill plate shall be sealed. The junction of the top plate and the top or exterior walls shall be sealed. Exterior thermal envelope insulation for framed walls shall be installed in substantial contact and continuous alignment with the air barrier. Knee walls shall be sealed.	~
Windows, skylights and doors	The space between window/door jambs and framing and skylights and framing shall be sealed.	1
Rim joists	Rim joists are insulated and include an air barrier.	V
Floors (including above-garage and cantilevered floors)	Insulation shall be installed to maintain permanent contact with underside of subfloor decking. The air barrier shall be installed at any exposed edge of insulation.	1
Crawl space walls	Where provided in lieu of floor insulation, insulation shall be permanently attached to the crawlspace walls. Exposed earth in unvented crawl spaces shall be covered with a Class I vapor retarder with overlapping joints taped.	
Shafts, penetrations	Duct shafts, utility penetrations, and flue shaft openings to exterior or unconditioned space shall be sealed.	1
Narrow cavities	Batts in narrow cavities shall be cut to fit, or narrow cavities shall be filled by insulation that on installation readily conforms to the available cavity spaces.	1
Garage separation	Air sealing shall be provided between the garage and conditioned spaces.	1
Recessed lighting	Recessed light fixtures installed in the building thermal envelope shall be air tight, IC rated, and sealed to the drywall.	1
Plumbing and wiring	Batt insulation shall be cut neatly to fit around wiring and plumbing in exterior walls, or insulation that on installation readily conforms to available space shall extend behind piping and wiring.	1
Shower/tub on exterior wall	Exterior walls adjacent to showers and tubs shall be insulated and the air barrier installed separating them from the showers and tubs.	1
Electrical/phone box on	The air barrier shall be installed behind electrical or communication boxes or air sealed boxes shall be installed.	1
HVAC register boots	HVAC register boots that penetrate building thermal envelope shall be sealed to the sub-floor or drywall.	1
Fireplace	An air barrier shall be installed on fireplace walls. Fireplaces shall have gasketed doors	

10/31/2016 7:30 PM

EnergyGauge® USA - FlaRes2014 Section R405.4.1 Compliant Software

Page 1 of 1

Two Story Duplex HVAC Load Calculations

for

Emerson 927 SW 2ND Court Unit A Fort Lauderdale, FL 33312



Prepared By:

Lillian Gonzalez

Tuesday, November 01, 2016

Rhvac is an ACCA approved Manual J and Manual D computer program.

Calculations are performed per ACCA Manual J 8th Edition, Version 2, and ACCA Manual D.

Rhvac - Residential & Light Commercial HVAC Loads

Lillian Gonzalez

West Palm Beach, FL 33415



Elite Software Development, Inc.

Two Story Duplex

Page 2

Project Report

General Project Information

Project Title: Two Story Duplex

Designed By:

BECS

Project Date:

Friday, October 28, 2016

Client Name:

Emerson

Client Address:

927 SW 2ND Court Unit A

Client City:

Fort Lauderdale, FL 33312

Company Representative:

Lillian Gonzalez

Design Data

Reference City:

Fort Lauderdale, Florida

Building Orientation: Daily Temperature Range: Front door faces North

Latitude:

Low

Elevation:

26 Degrees 10 ft.

Altitude Factor:

1.000

	Outdoor	Outdoor	Outdoor	Indoor	Indoor	Grains
	Dry Bulb	Wet Bulb	Rel.Hum	Rel.Hum	Dry Bulb	Difference
Winter:	50	46.92	n/a	n/a	70	n/a
Summer:	90	78	59%	50%	75	61

Check Figures

Total Building Supply CFM: 2,665 CFM Per Square ft.: 1.131 Square ft. of Room Area: 2,356 Square ft. Per Ton: 423 Volume (ft3) of Cond. Space: 22,816

Building Loads

Total Heating Required Including Ventilation Air: 43,941 Btuh 43.941 MBH Total Sensible Gain: 60,895 Btuh 91 % Total Latent Gain: 5,994 Btuh 9 %

Total Cooling Required Including Ventilation Air: 66,889 Btuh 5.57 Tons (Based On Sensible + Latent)

Rhyac is an ACCA approved Manual J and Manual D computer program.

Calculations are performed per ACCA Manual J 8th Edition, Version 2, and ACCA Manual D.

All computed results are estimates as building use and weather may vary.

Be sure to select a unit that meets both sensible and latent loads according to the manufacturer's performance data at your design conditions.

Lillian Gonzalez West Palm Beach, FL 33415



Elite Software Development, Inc. Two Story Duplex Page 3

Load Preview Report

Scope	Net Ton	ft.² /Ton	Area	Sen Gain	Lat Gain	Net Gain	Sen Loss	Sys Htg CFM	Sys Clg CFM	Sys Act CFM	Duct Size
Building	5.57	423	2,356	60,895	5,994	66,889	43,941	566	2,665	2,665	
System 1	2.74	317	869	30,542	2,363	32,905	19,249	250	1,389	1,389	12x19
Supply Duct Latent					719	719					
Zone 1			869	30,542	1,644	32,186	19,249	250	1,389	1,389	12x19
1-Living			365	18,438	409	18,847	10,231	133	838	838	86
2-Dining			172	1,688	120	1,808	1,861	24	77	77	15
3-Kitchen			294	9,067	1,015	10,082	5,531	72	412	412	46
4-Bath 1			37	1,348	100	1,448	1,626	21	61	61	14
System 2	2.83	525	1,487	30,353	3,631	33,985	24,692	316	1,276	1,276	12x18
Supply Duct Latent					578	578					
Return Duct				2,283	889	3,173	389				
Zone 2			1,487	28,070	2,164	30,234	24,303	316	1,276	1,276	12x18
5-Master Bedroom			310	6,074	388	6,462	3,626	47	276	276	36
6-Master Bath			146	3,550	306	3,856	4,488	58	161	161	25
7-WIC Hers			59	860	79	939	1,082	14	39	39	14
8-Utility			78	1,612	104	1,716	950	12	73	73	15
9-WIC His			32	522	49	571	683	9	24	24	14
10-Loft			269	3,717	155	3,872	2,731	35	169	169	25
11-Bedroom 2			258	4,544	415	4,959	3,514	46	207	207	26
12-Bath 2			42	1,276	69	1,345	1,095	14	58	58	14
13-Bath 3			47	1,785	123	1,908	1,808	23	81	81	15
14-Bedroom 3			247	4,129	476	4,605	4,326	56	188	188	26

Page 142 of 149

Rhvac - Residential & Light Co Lillian Gonzalez West Palm Beach, FL 33415	mmercial H	VAC Loads					Elite Softwa	are Develop Two St	oment, Inc ory Duples Page 4
System 1 Room Lo	ad Sun	nmary							
Room No Name	Area SF	Htg Sens Btuh	Min Htg CFM	Run Duct Size	Run Duct Vel	Clg Sens Btuh	Clg Lat Btuh	Min Clg CFM	Act Sys CFM
Zone 1 1 Living 2 Dining 3 Kitchen 4 Bath 1	365 172 294 37	10,231 1,861 5,531 1,626	133 24 72 21	8-6 1-5 4-6 1-4	534 563 525 703	18,438 1,688 9,067 1,348	409 120 1,015 100	838 77 412 61	838 77 412 61
Duct Latent		DE SERVE					719	10/2/20	
System 1 total System 1 Main Trunk Size: Velocity: Loss per 100 ft.:	869	19,249 12x19 in. 877 ft./ 0.105 in.	min			30,542	2,363	1,389	1,389
Cooling System Summary									
	Cooling Tons	Sensik	ole/Latent Split		Sensible Btuh		Latent Btuh		Tota Btuh
Net Required: Actual:	2.74 3.42		93% / 7% 5% / 25%		30,542 30,750		2,363 10,250		32,905 41,000
Equipment Data Type: Model: Indoor Model: Brand: JANITROL AMANA DISTINCTIONS EVERREST ONE HOUR AIR CONDITION AND HEATING ENERGI AIR	DNING		System Resistance			GSX1604 ASPT49E GOODMA	Air Condition 121F* 1014A* AN	oner	
Efficiency: Sound: Capacity: Sensible Capacity: Latent Capacity: AHRI Reference No.:	15	0% 0 0 Btuh n/a n/a n/a				16 SEER 0 41,000 B 30,750 B 10,250 B 8242080	tuh tuh		

Rhvac - Residential & Light Co Lillian Gonzalez West Palm Beach, FL 33415	mmercial H	VAC Loads	1	8			Elite Softwa		oment, Inc ory Duple Page
System 2 Room Lo	ad Sun	nmary							
		Htg	Min	Run	Run	Clg	Clg	Min	Ac
Room	Area	Sens	Htg	Duct	Duct	Sens	Lat	Clg	Sy
No Name	SF	Btuh	CFM	Size	Vel	Btuh	Btuh	CFM	CFN
Zone 2					-				
5 Master Bedroom	310	3,626	47	3-6	469	6,074	388	276	27
6 Master Bath	146	4,488	58	2-5	592	3,550	306	161	16
7 WIC Hers	59	1,082	14	1-4	448	860	79	39	3
8 Utility 9 WIC His	78 32	950 683	12	1-5	538	1,612	104	73	7
10 Loft	269		9 35	1-4 2-5	272	522	49	24	2
11 Bedroom 2	258	2,731 3,514	46	2-5	620 526	3,717 4,544	155 415	169 207	16
12 Bath 2	42	1,095	14	1-4	665	1,276	69	58	20° 5
13 Bath 3	47	1,808	23	1-5	595	1,785	123	81	8
14 Bedroom 3	247	4,326	56	2-6	478	4,129	476	188	18
The figure of the second secon	271	4,020	30	2-0	470	4,123		100	100
Duct Latent Return Duct		389				2,283	578 889		
System 2 total	1,487	24,692	316			30,353	3,631	1,276	1,27
System 2 Main Trunk Size: Velocity: Loss per 100 ft.:		12x18 in 851 ft 0.101 in	./min	n subsection	Pagamasa serias		2001 0000000000000000000000000000000000		
Cooling System Summary									
	Cooling Tons	Sensi	ble/Latent Split		Sensible Btuh		Latent Btuh		Tota Btul
Net Required:	2.83	8	9% / 11%		30,353		3,631		33,98
Actual:	3.42	7	5% / 25%		30,750		10,250		41,000
Equipment Data									
Type: Model: Indoor Model: Brand: JANITROL AMANA DISTINCTIONS			System Resistance			Cooling S Standard GSX1604 ASPT49E GOODMA	Air Condition 121F* 14A*	oner	
EVERREST ONE HOUR AIR CONDITIC AND HEATING	DNING					16 SEER			



Proward County Ashastas Program Certificate of Submittal

Broward County Aspestos Program C	ertificate of Submittal
Issue Date: 11/03/2016 Project Name: demolition	Asbestos SRRA ID: 0000008864
Project Address: 927 SW 2 CT Fort Lauderdale, FL 33312	orana.
Facility/Activity: Single Family Residence / Demolition (of any load bearing struc	Walk and a supplier of the sup
Facility Owner/Operator: Vivian Brusk	Phone: 3054543894
Mailing Address: 75 N Woodward Ave #86007	Email: Icroofing@yahoo.com
Contractor Performing Work:	Phone:
	Email:
Estimated Start Date: 11/17/2016	Estimated Finish Date: 11/18/2016
1. An Asbestos Survey is required in accordance with federal asbestos NES Chapter 27.	HAP regulation and Broward County Code
2. If asbestos containing material is detected you must submit your asbest commencement of work. Keep the asbestos survey on site while perform	os survey at least 10 working days prior to ming work.
 For all demolition projects as defined by NESHAP, submit an original No using DEP form 62-257.900(1) or electronic notification and pay approp before start of project. 	tice of Demolition or Asbestos Renovation riate fees at least ten (10) working days
4. For all non-exempt Renovation projects: If the Asbestos Survey indicate above 160 sq. ft., 260 lin. ft. or 35 cubic ft. of facility components, an or Renovation using DEP form 62-257.900(1) or electronic Notification mu appropriate fees paid at least ten (10) working days before start of proj	iginal Notice of Demolition or Asbestos st be completed and submitted and
5. If asbestos survey indicates less than 160 sq. ft., 260 lin. Ft. of 35 cubic the Occupational Health and Safety Act (OSHA) requirements will still a	ipply.
OSHA Self-Inspection Checklist: https://www.osha.gov/SLTC/asbestos	/checklist.html
Statement of Responsibilities Regarding Asbestos was electronically signe	ed by:
EPERMITSGUEST	11/3/2016
Applicant	Date

11/03/2016

Received by: Heather Horn



City of Fort Lauderdale

Prior to the issuance of the **Demolition Permit**, this form must be completed and taken to the **Water Department** to be stamped.

Name of Applicant:	NJ Thomson Inc (by Vivian Brusk)	
Owner's Name:	NJ Thomson Inc	
	e e e	
Owner's Phone:	(786) 766-0697, or (917) 617-6518 - Vivian	
Frequencial and the control of the c	astramanagementinc@gmail.com	
Contractor's Name:	L Cortes Construction Serv LLC	
Contractor's Phone	e:(305) 454-3898 or (954) 649-1275 Emerson	
18		
Job Address(es):	927 SW 2 Court (or Middle Street), Fort Lauderdale FL	33306
	y .	
Account or Location	Number: no account. 927 SW 2 Court (or Middle Street),	Fort Lauderdale FL 33306
	k the appropriate box or boxes: *Remove water meter is red s obtained from the Manager of Distribution and Collection.	quired unless special
pormission	y obtained from the manager of Blothbatter, and Condetion	٦.
X Remo	ove Water Meter	
√ Keep	Service Line (City Side)	
Remo	ove Service Line (City Side)	
· \ \	m.el	
Signature:	in the	
Please return this st		
	700 NW 19 th Avenue	
	Fort Lauderdale, FL 33311	

(954) 828 - 6520



Broward County Asbestos Program Certificate of Submittal

bloward county Aspestos Flogram C	crimeate or Sasimita
Issue Date: 11/03/2016	Asbestos SRRA ID: 0000008864
Project Name: demolition	
Project Address: 927 SW 2 CT Fort Lauderdale, FL 33312	
Facility/Activity: Single Family Residence / Demolition (of any load bearing struc	ture)
Facility Owner/Operator: Vivian Brusk	Phone: 3054543894
Mailing Address: 75 N Woodward Ave #86007	Email: lcroofing@yahoo.com
Contractor Performing Work:	Phone:
	Email:
Estimated Start Date: 11/17/2016	Estimated Finish Date: 11/18/2016
1. An Asbestos Survey is required in accordance with federal asbestos NES Chapter 27.	
2. If asbestos containing material is detected you must submit your asbest commencement of work. Keep the asbestos survey on site while performancement of work.	os survey at least 10 working days prior to ming work.
 For all demolition projects as defined by NESHAP, submit an original Not using DEP form 62-257.900(1) or electronic notification and pay approp before start of project. 	tice of Demolition or Asbestos Renovation riate fees at least ten (10) working days
4. For all non-exempt Renovation projects: If the Asbestos Survey indicates above 160 sq. ft., 260 lin. ft. or 35 cubic ft. of facility components, an or Renovation using DEP form 62-257.900(1) or electronic Notification must appropriate fees paid at least ten (10) working days before start of projects.	iginal Notice of Demolition or Asbestos st be completed and submitted and
5. If asbestos survey indicates less than 160 sq. ft., 260 lin. Ft. of 35 cubic f the Occupational Health and Safety Act (OSHA) requirements will still a OSHA Self-Inspection Checklist: https://www.osha.gov/SLTC/asbestos/	pply.
Statement of Responsibilities Regarding Asbestos was electronically signe	d by:
EPERMITSGUEST	11/3/2016
Applicant	Date

11/03/2016

Received by: Heather Horn



Site Address 927 SW 2 COURT, FORT LAUDERDALE				
Property Owner	NJ THOMSON INC %ASTRA			
Mailing Address	75 N WOODWARD AVE #86007 TALLAHASSEE FL 32313			

ID#	5042 09 09 1540				
Millage	0312				
Use	01				

Abbreviated Legal Description WAVERLY PLACE 2-19 D LOT 13,14 & E 5 OF LOT 15 & S1/2 VAC ALLEY LYING S SAID LOTS BLK 114

The just values displayed below were set in compliance with Sec. 193.011, Fla. Stat., and include a reduction for costs of sale and other adjustments required by Sec. 193.011(8).

Click	here to see 201	Prope 6 Exemptions and	erty Assessment Value Taxable Values to be re	s eflected on the Nov.	1, 2016 tax bill.
Year	Land	Building	Just / Market Value	Assessed / SOH Value	Тах
2017	\$39,340	\$134,320	\$173,660	\$173,660	
2016	\$39,340	\$134,320	\$173,660	\$173,660	\$3,564.70
2015	\$39,340	\$110,340	\$149,680	\$109,750	\$1,578.56

IMPORTANT: The 2017 values currently shown are "roll over" values from 2016. These numbers will change frequently online as we make various adjustments until they are finalized on June 1. Please check back here AFTER June 1, 2017, to see the actual proposed 2017 assessments and portability values.

2017 Exemptions and Taxable Values by Taxing Authority							
	County	School Board	Municipal	Independent			
Just Value	\$173,660	\$173,660	\$173,660	\$173,660			
Portability	0	0	0	0			
Assessed/SOH	\$173,660	\$173,660	\$173,660	\$173,660			
Homestead	0	0	0	0			
Add. Homestead	0	0	0	0			
Wid/Vet/Dis	0	0	0	0			
Senior	0	0	0	0			
Exempt Type	0	0	0	0			
Taxable	\$173,660	\$173,660	\$173,660	\$173,660			

Sales History						
Date	Type	Price	Book/Page or CIN			
4/12/2016	CET-D	\$114,500	113675268			
5/25/2005	QCD	\$34,000	42098 / 719			
5/15/2000	QCD	\$100	30609 / 909			
5/15/1998	WD	\$103,300	28278 / 621			
1/1/1994	WD	\$100	21617 / 384			

La	nd Calculations		
Price	Price Factor		
\$5.50	7,152	SF	
A 11 DI 1 - 0	F (Card Skotah)	779	
Adj. Bldg. S.			
Units/	1/2/1		

Special Assessments								
Fire	Garb	Light	Drain	Impr	Safe	Storm	Clean	Misc

1	03]				
	R					
ſ	1					