## Preliminary FY 2023 – FY 2033 Water Rate Increases

**Baseline: No Water Plant Scenario\*** 

	FY 2023	FY 2024	FY 2025	FY 2026	FY 2027	FY 2028	FY 2029	FY 2030	FY 2031	FY 2032	FY 2033
Annual % Change	8.6%	3.0%	3.0%	3.0%	3.0%	3.0%	3.0%	3.0%	3.0%	3.0%	3.0%
Cumulative % Change	N/A	3.0%	6.0%	9.1%	12.4%	15.7%	19.2%	22.9%	26.5%	30.3%	34.2%

## Financing Scenario #1: Level Debt Service, 30 Years\*

(Single Issuance for Water Plant)

	FY 2023	FY 2024	FY 2025	FY 2026	FY 2027	FY 2028	FY 2029	FY 2030	FY 2031	FY 2032	FY 2033
Annual % Change	8.6%	22.5%	22.5%	9.0%	9.0%	5.0%	5.0%	5.0%	5.0%	5.0%	5.0%
Cumulative % Change	N/A	22.5%	50.1%	63.6%	78.4%	87.4%	96.7%	106.6%	117.0%	127.8%	139.1%

## Financing Scenario #2: Level Debt Service, 40 Years\*

(Single Issuance for Water Plant)

	FY 2023	FY 2024	FY 2025	FY 2026	FY 2027	FY 2028	FY 2029	FY 2030	FY 2031	FY 2032	FY 2033
Annual % Change	8.6%	21.0%	21.0%	9.5%	9.5%	5.0%	5.0%	5.0%	5.0%	5.0%	5.0%
Cumulative % Change	N/A	21.0%	46.4%	60.3%	75.5%	84.3%	93.4%	103.1%	113.3%	123.9%	135.1%

# Financing Scenario #3: Wrapped Debt Service, 30 Years\*

(Single Issuance for Water Plant)

	FY 2023	FY 2024	FY 2025	FY 2026	FY 2027	FY 2028	FY 2029	FY 2030	FY 2031	FY 2032	FY 2033
Annual % Change	8.6%	17.0%	17.0%	12.5%	12.5%	5.0%	5.0%	5.0%	5.0%	5.0%	5.0%
Cumulative % Change	N/A	17.0%	36.9%	54.1%	73.3%	81.9%	91.0%	100.5%	110.6%	121.2%	132.4%

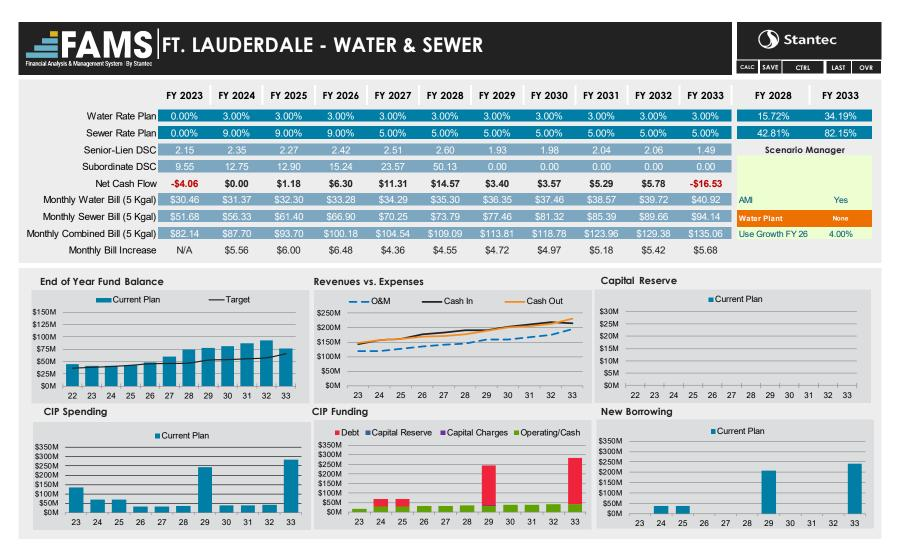
# Financing Scenario #4: Wrapped Debt Service, 30 Years\*

(Phased Issuances for Water Plant, Assuming Current Rates for 2024 Bonds)

	FY 2023	FY 2024	FY 2025	FY 2026	FY 2027	FY 2028	FY 2029	FY 2030	FY 2031	FY 2032	FY 2033
Annual % Change	8.6%	15.0%	15.0%	14.0%	14.0%	5.0%	5.0%	5.0%	5.0%	5.0%	5.0%
Cumulative % Change	N/A	15.0%	32.2%	50.6%	71.7%	80.3%	89.2%	98.7%	108.6%	119.0%	130.0%

<sup>\*</sup> Rate plans are subject to change as the City of Ft. Lauderdale is still in the process of finalizing their FY 2024 Budget and assumptions.

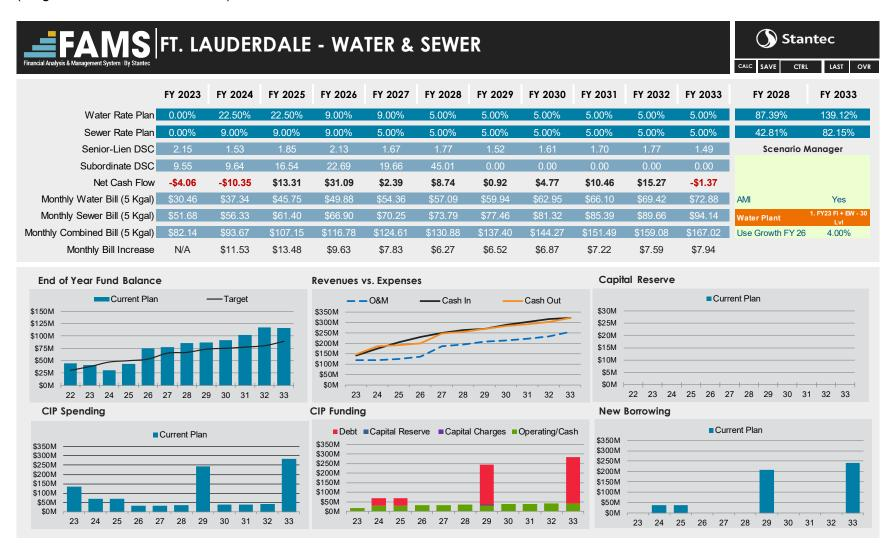
#### **Baseline: No Water Plant Scenario\***



<sup>\*</sup> Rate plans are subject to change as the City of Ft. Lauderdale is still in the process of finalizing their FY 2024 Budget and assumptions.

# Financing Scenario #1: Level Debt Service, 30 Years\*

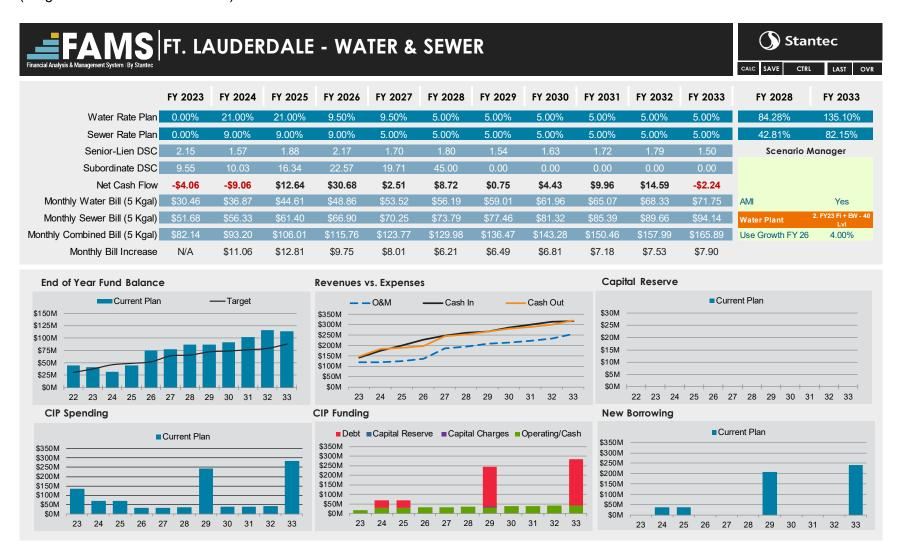
(Single Issuance for Water Plant)



<sup>\*</sup> Rate plans are subject to change as the City of Ft. Lauderdale is still in the process of finalizing their FY 2024 Budget and assumptions.

# Financing Scenario #2: Level Debt Service, 40 Years\*

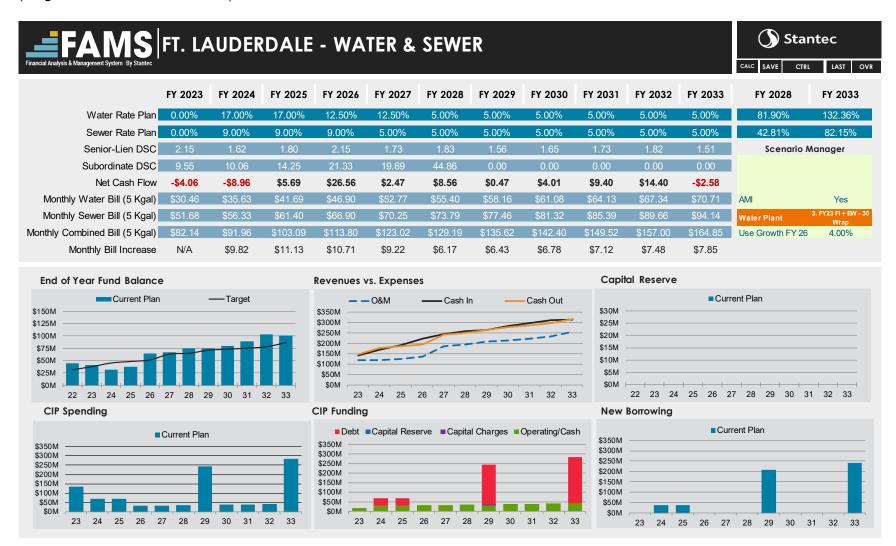
(Single Issuance for Water Plant)



<sup>\*</sup> Rate plans are subject to change as the City of Ft. Lauderdale is still in the process of finalizing their FY 2024 Budget and assumptions.

# Financing Scenario #3: Wrapped Debt Service, 30 Years\*

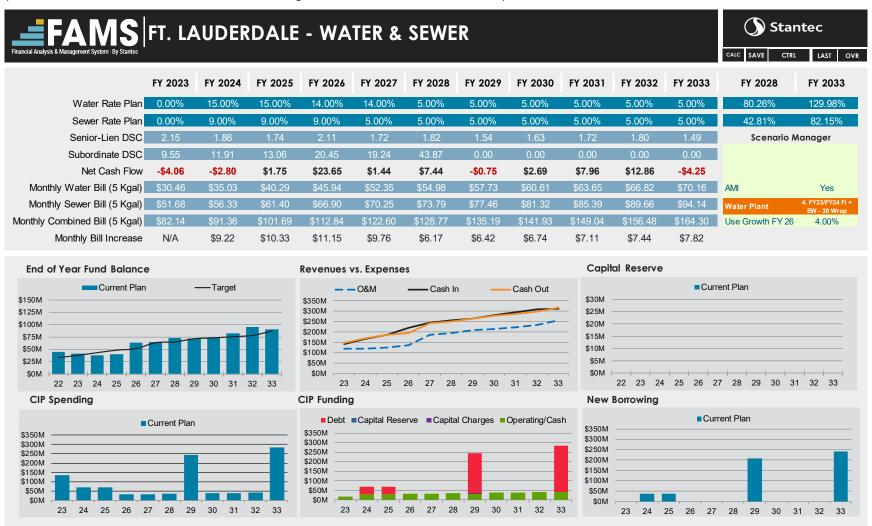
(Single Issuance for Water Plant)



<sup>\*</sup> Rate plans are subject to change as the City of Ft. Lauderdale is still in the process of finalizing their FY 2024 Budget and assumptions.

## Financing Scenario #4: Wrapped Debt Service, 30 Years\*

(Phased Issuances for Water Plant, Assuming Current Rates for 2024 Bonds)



<sup>\*</sup> Rate plans are subject to change as the City of Ft. Lauderdale is still in the process of finalizing their FY 2024 Budget and assumptions.